

The Ants of Kenya (Hymenoptera: Formicidae)—Faunal Overview, First Species Checklist, Bibliography, Accounts for All Genera, and Discussion on Taxonomy and Zoogeography

Author(s): Francisco Hita Garcia, Eva Wiesel, Georg Fischer

Source: Journal of East African Natural History, 101(2):127-222. 2013. Published By: Nature Kenya/East African Natural History Society

DOI: http://dx.doi.org/10.2982/028.101.0201

URL: http://www.bioone.org/doi/full/10.2982/028.101.0201

BioOne (www.bioone.org) is a nonprofit, online aggregation of core research in the biological, ecological, and environmental sciences. BioOne provides a sustainable online platform for over 170 journals and books published by nonprofit societies, associations, museums, institutions, and presses.

Your use of this PDF, the BioOne Web site, and all posted and associated content indicates your acceptance of BioOne's Terms of Use, available at www.bioone.org/page/terms_of_use.

Usage of BioOne content is strictly limited to personal, educational, and non-commercial use. Commercial inquiries or rights and permissions requests should be directed to the individual publisher as copyright holder.

BioOne sees sustainable scholarly publishing as an inherently collaborative enterprise connecting authors, nonprofit publishers, academic institutions, research libraries, and research funders in the common goal of maximizing access to critical research.

THE ANTS OF KENYA (HYMENOPTERA: FORMICIDAE)—FAUNAL OVERVIEW, FIRST SPECIES CHECKLIST, BIBLIOGRAPHY, ACCOUNTS FOR ALL GENERA, AND DISCUSSION ON TAXONOMY AND ZOOGEOGRAPHY

Francisco Hita Garcia

Entomology Department, California Academy of Sciences 55 Music Concourse Drive, Golden Gate Park, San Francisco, CA 94118, USA phitagarcia@calacademy.org

Eva Wiesel

Zoological Research Museum Koenig Adenauerallee 160, 53113 Bonn, Germany evawiesel@gmx.de

Georg Fischer

Entomology Department, California Academy of Sciences 55 Music Concourse Drive, Golden Gate Park, San Francisco, CA 94118, USA gfischer@calacademy.org

ABSTRACT

This study represents the first comprehensive treatment of Kenyan myrmecofauna, which includes a faunal overview, the first species checklist for Kenya, a bibliography, illustrated accounts for all genera, and discussions on taxonomy and biogeography. The checklist is based on material collected from several important sampling localities and literature records. The main localities include Kakamega Forest, a tropical rainforest in Western Kenya, Mpala Research Centre, a savannah region in Laikipia, Central Kenya, and Arabuko Sokoke Forest, a coastal tropical dry forest. Currently, the country is known to hold 596 species and 63 genera from 12 subfamilies. The most diverse subfamilies are Myrmicinae (311 species, 26 genera), Formicinae (107 species, 12 genera), and Ponerinae (75 species, 10 genera). Additional collections from further localities will likely increase these counts and probably reach more than 650 species. Based on the examined material, the Kenyan ant fauna consists of distinct regional elements with different zoogeographic affinities and minimal overlap.

Keywords: Afrotropical region; Arabuko Sokoke; East Africa; Kakamega Forest; Laikipia

INTRODUCTION

Kenya is mostly known for its great savannah plains and its conspicuous and famous mammal fauna. However, the country possesses more than that due to its unique geography. It is located in East Africa straddling the equator, borders the Indian Ocean in the East and is strongly bisected by the Great Rift Valley from North to South. As a consequence, the country holds a remarkable diversity of landscapes and habitats from low plains in the East to the Central and Western Highlands, which are crowned by mountains such as Mount Kenya and Mount Elgon. Apart from the vast savannah grasslands that cover much of the country, large areas of desert and semi-desert can be found in the North and East, and, in addition, several types of forest habitats, such as coastal dry forests in the East, montane forests in Central and Western Kenya, and one remaining tropical rainforest in Western Kenya.

Such a diverse tropical landscape is likely to harbour an accordingly diverse ant fauna, but until recently, the ants of Kenya were only poorly known. Most ant material sampled and reported from the country during the 19th and the first half of the 20th centuries consisted of a comparatively large number of single sampling events embedded in studies with a much broader scope than just Kenya or East Africa, and mostly outside of comprehensive sampling projects or taxonomic frameworks (e.g. Emery, 1896a, 1899; Forel, 1907a, 1911; Mayr, 1901; Santschi, 1911, 1912, 1915, 1919a). The most significant works are Consani (1851), Gerstaecker (1871, 1873), Forel (1907b), Santschi (1914, 1919a, 1935), Menozzi (1927) and Karayaiev (1931). These authors treated a considerable number of ant taxa from "British East Africa", "Afrique Orientale Anglaise", or "Ostafrika", which included Uganda, Kenya, Tanzania and the islands located off the Kenyan and Tanzanian coast down to the Malagasy region. However, these studies were mainly listings of taxa with little taxonomic or locality information. Later, smaller contributions like Patrizi (1946, 1947, 1948) or Arnold (1954) focused only on a few new taxa originating from Kenya. In the last decades, undescribed Kenyan material has often been part of larger generic revisions (e.g. Bolton, 1976, 1980, 1981a, b, 1982, 1987, 2000, 2007; Shattuck, 1991; Snelling, 2007), but no attempt has been made to investigate the whole ant fauna or the fauna from particular localities until the late nineties of the last century.

Fortunately, the myrmecological interest in Kenyan ants has considerably increased since then, notably with the ant-acacia mutualism research of Palmer and colleagues in Laikipia, Central Kenya, (e.g. Palmer et al., 2008; Goheen & Palmer, 2010), several studies on Dorylus army ants (Schöning et al., 2005, 2006; Peters et al., 2009, 2011; Peters & Okalo, 2009) and Espira's (2001) ecological study on ground-living ants in the Kakamega Forest, Western Kenya. The latter work was the first to publish a comprehensive species list for a particular ant fauna in the country, with 115 ant species and 37 genera from eight subfamilies (Espira, 2001). This was a comparatively high number but probably did not represent the real number of species found in the Kakamega Forest. A more diverse approach in terms of sampling methods employed and habitats and strata of the Kakamega Forest examined led to a much higher species richness, with 329 species and 55 genera from 11 subfamilies resulting in the highest ant species richness reported from the Afrotropical region (Hita Garcia et al., 2009; unpublished data). Apart from this intensive faunal inventory of a single locality, no other published works on any other Kenyan ant fauna exist so far.

With this study we provide the first treatment of the Kenyan ant fauna as a whole with a faunal overview, a preliminary species checklist and bibliography. We also present illustrated accounts for all genera present in the country and discuss the taxonomic condition,

zoogeographical affinities and presence of tramp species within the Kenyan ant fauna. This work will serve as a taxonomic infrastructure for ecologists, taxonomists, and conservation biologists who want to use ants as focal taxon for conservation studies or taxonomic treatments. In addition, this is the first modern monograph with a comprehensive species list and faunal overview for a sub-Saharan country and hopefully, this might encourage similar treatments for other African countries.

MATERIAL AND METHODS

The material on which this study is mainly based was collected from three major sampling localities in Kenya from 1999 to 2009. The most intensive ant inventory was conducted in the Kakamega Forest, which is a high-altitudinal rainforest at altitudes between 1500 m and 1700 m in Western Kenya (34°40'-34°57'E; 0°8'-0°29'N). Sampling in this locality comprised a variety of sampling methods (pitfall traps, Winkler leaf litter extraction, hand collecting, baiting, canopy fogging and beating vegetation), habitats, and strata within and outside of the forest. The second important sampling locality was the forest of Arabuko Sokoke. This is a dry tropical forest located at the coast of the Indian Ocean, in the East of the country, at altitudes between 60 m and 135 m (39°50'-39°40'E; 3°10'-3°30'N). In Arabuko Sokoke Forest the ants were collected in all habitat types, mainly with pitfall traps and Winkler leaf litter extraction, but also by hand collecting and baiting. The third sampling locality of high importance is the Mpala Research Centre in Laikipia. This is a typical savannah with bushed grassland overgrown by trees, especially Acacia drepanolobium Sjostedt, located on the central Kenyan plateau at about 1700 m-2000 m above sea level (36°54'E; 0°17'N). Most ants at this locality were sampled by general hand collecting and pitfall trapping.

Significantly less material, resulting generally from single collection events at random localities, was available from the remainder of the country. Therefore, we do not introduce any other localities at the moment. The material from these three localities and the majority of all species known from the country, is deposited in the ant collections of the California Academy of Sciences in San Francisco, U.S.A., the Zoological Research Museum Koenig, Bonn, Germany, the Natural History Museum of Los Angeles County, U.S.A., and the National Museums of Kenya in Nairobi, Kenya. All the taxa listed in this are also available online on the specimen-based database (http://www.antweb.org) in the specific section for the "Ants of Kenya" (http://www. antweb.org/kenya.jsp), with collection and distribution data, museum references and highquality montage images (in progress for all material available to the authors). The montage images presented in this study were all provided by AntWeb with kind permission of Dr. Brian Fisher from the California Academy of Sciences. Each image is attributed to its imager and every specimen can be traced back due to its unique specimen-level code (e.g. CASENT0102209).

Nevertheless, many species previously listed from Kenya could not be sampled nor examined by the authors. The remaining records listed in this study are derived from previously published literature in order to provide a list as complete as possible. A number of previous listings from the country (*e.g.* in Bolton, 1974b, 1980, 1987, 2012) were based on an incorrect geographical classification. The following localities are not located in Kenya, and references for these are excluded from our study: Kibale Forest (Uganda), Mabira (Uganda), Uebi-Ganana (Somalia), Fundu Island (Tanzania), Kilimandjaro (Tanzania), Mtova-kifaru (Tanzania) and Pemba Island (Tanzania).

The presented species checklist is mainly based on valid species rank taxa, although we also list all valid subspecies previously recorded from the country. The listed subspecies belong only to genera that have not yet undergone a modern taxonomic revision. Without such a revisionary treatment it is currently impossible to judge whether these infraspecific taxa might be distinct enough to merit species status or if they are just junior synonyms of other species rank taxa. For the moment, all listed subspecies are treated as species and included in all species counts and tables.

It has to be mentioned that no taxonomic changes are undertaken in this publication. The aim of the present study is to provide a first species checklist for the country, an introduction to the Kenyan myrmecofauna with accounts for all genera, and to discuss collection history, biogeography and sampling projects. Identification keys to subfamily and genus levels, as well as taxonomic descriptions and revisions of some groups, will be published elsewhere.

THE KENYAN ANT FAUNA

Overview

At present, we list 596 species and 63 genera belonging to 12 ant subfamilies (see tables 1, 2 and the appendix). By far the most diverse subfamily is the Myrmicinae (311 species and 26 genera), followed by the Formicinae (107 species and 12 genera) and Ponerinae (75 species and ten genera). All other subfamilies are significantly less diverse and the three subfamilies Aenictogitoninae, Amblyoponinae and Leptanillinae are represented by only one or two species each. The most species-rich genera are *Tetramorium* (61 species), *Crematogaster* (52 species), *Camponotus* (48 species), *Monomorium* (38 species) and *Pheidole* (38 species) (see table 2).

Table 1: List of all Kenyan subfamilies with total counts for species and genus richness.

Subfamily	No. genera	No. species
Aenictinae	1	11
Aenictogitoninae	1	1
Amblyoponinae	1	2
Cerapachyinae	3	15
Dolichoderinae	3	27
Dorylinae	1	24
Formicinae	12	107
Leptanillinae	1	1
Myrmicinae	26	311
Ponerinae	10	75
Proceratiinae	3	10
Pseudomyrmecinae	1	12
	63	596

Table 2: List showing the 15 most species-rich genera.

Genus	No. species	
Tetramorium	61	
Crematogaster	52	
Camponotus	48	
Monomorium	38	
Pheidole	38	
Strumigenys	36	
Lepisiota	29	
Pachycondyla	26	
Dorylus	24	
Carebara	19	
Cataulacus	15	
Hypoponera	15	
Tetraponera	12	
Aenictus	11	
Anochetus	11	

As noted above, we have included valid species, subspecies and morphospecies into the total counts. The number of valid species rank names is 397 while there are also 55 subspecies and 144 morphospecies. This is caused by the great differences in the taxonomic condition of the treated genera. The taxonomy of many genera, such as *Axinidris* (Snelling, 2007), *Centromyrmex* (Bolton & Fisher, 2008b), *Hypoponera* (Bolton & Fisher, 2011), *Nylanderia* (LaPolla *et al.*, 2011a, b), *Paraparatrechina* (Lapolla *et al.*, 2010b), *Phrynoponera* (Bolton & Fisher, 2008a), *Simopone* (Bolton & Fisher, 2012), and *Technomyrmex* (Bolton, 2007), is in an excellent state due to recent revisions that include species lists and good identification keys. Some smaller genera like *Atopomyrmex* (Bolton, 1981a; Snelling, 1992), *Calyptomyrmex* (Bolton, 1981b), or *Cataulacus* (Bolton, 1974a, 1982; Snelling, 1979) were revised some decades ago, but the identification keys and species diagnoses still work fairly well. The number of morphospecies in these genera is generally very low and infraspecific names are no longer in use.

The large and species-rich genera *Monomorium* (Bolton, 1987) and *Tetramorium* (Bolton, 1976, 1980, 1985) were also fully revised some decades ago, but due to the accumulation of much new material it is recommendable to be cautious when using the available species keys. Due to the high quality of the existing taxonomic works (Bolton, 1976, 1980, 1987), almost all morphospecies within *Monomorium* and *Tetramorium* are undescribed species. The vast number of species in the Afrotropical region makes it challenging to fully revise them nowadays and it seems reasonable to approach updated revisions at a species group level, such as done for *Crematogaster* by Blaimer (2010, 2011), for *Tetramorium* by Hita Garcia *et al.* (2010c, 2011, 2012) and for *Pheidole* by Fischer *et al.* (2012).

Furthermore, several genera, such as *Aenictus*, *Camponotus*, *Dorylus*, *Crematogaster*, *Pachycondyla*, *Pheidole* and *Tapinoma*, have never been revised. Species level identification is either very difficult or almost impossible without a good reference collection or the

examination of type material. The listed 55 subspecies and many of the 144 morphospecies belong to these genera. Future taxonomic revisions will likely undertake substantial modifications, especially in species-rich genera like *Camponotus*, *Crematogaster* and *Pheidole*.

We found approximately 320 species in Kakamega Forest, around 80 species in Laikipia, and 90 species in Arabuko Sokoke Forest. As mentioned above, our study is mainly based on collections from these three important localities that cover only a part of the habitats present in the country. Montane forests on Mount Elgon, Mount Kenya, or Mau Forest, were never intensively sampled, yet might hold interesting ant communities. The same is true for most arid environments like semi-deserts, deserts and several savannah habitats. Of particular importance are the forests at the coast that belong to the Coastal Forests of Eastern Africa, which are considered as a biodiversity hotspot (Burgess et al., 2000). Unfortunately, these forests are highly fragmented and under considerable anthropogenic pressure (Burgess et al., 1998). Except an ongoing ant inventory carried out in the forest of Arabuko Sokoke, other localities of high conservation value, such as the Shimba Hills and the Tana River, remain unsampled and might prove to possess interesting faunal elements. Against this background it seems probable that the Kenyan ant fauna is considerably more diverse than currently understood and we expect the species counts for most genera to rise significantly with additional collections and further sampling localities. The total number of species might very well rise to over 650 or even 700 species, although more collections are necessary to prove this assumption.

Zoogeography and tramp species

The currently known Kenyan ant fauna can be roughly divided into three distinct regional elements that show minimal overlap. The Kakamega Forest in Western Kenya, although heavily disturbed and fragmented, holds more than 320 ant species, which represents the highest ant species richness reported for a single Afrotropical locality. Around half of the ants found in Kakamega can be classified as Guineo-Congolian faunal elements shared with the Equatorial rainforests of West and Central Africa that reach their eastern-most distribution exactly in Kakamega. Most forest species are not found anywhere else in Kenya and their next known localities are often in Central Africa.

However, most of Kenya consists of open savannah or grasslands, with an ant fauna of more than 200 species that is quite different from the rainforest community and shares many faunal elements with East and Southern Africa. Many of these species are also able to survive fairly well in anthropogenically modified habitats. As a result, many of them are commonly found in rural areas and strongly disturbed forests. Almost all the species shared between Kakamega, Laikipia and Arabuko Sokoke belong to this group, and are usually comparatively common in many arid regions of East and South Africa. From the 80 species known from Laikipia, most are typical savannah species and not restricted to this area at all.

The important coastal forests are still relatively unexplored, but initial data from Arabuko Sokoke suggests a unique regional ant fauna with a high degree of endemism. Unfortunately, no faunal lists from other Coastal Forests of Eastern Africa are available, which makes it challenging to compare the ant fauna from the Kenyan coast with those from other East African forests. However, it might prove to be a mixture of species shared with other East African coastal forests, as well as savannah and grassland species, and certainly an unknown number of species endemic to Arabuko Sokoke.

In the species checklist presented, there are also 15 species known to be global tramps, which are listed below. However, most of these are not necessarily introduced to Kenya or

the Afrotropical region. Instead, it seems that many are native to sub-Saharan Africa and were exported from there to other regions.

Tapinoma melanocephalum	- native range unknown, but possibly Africa or Asia (Nickerson <i>et al.</i> , 2003; Wetterer <i>et al.</i> , 2007); first known record for Kenya
Technomyrmex vitiensis	- possibly native to Asia (Oettler & Heinze, 2009); first known record for Kenya
Paratrechina longicornis	- native range possibly South East Asia and Melanesia (Wetterer, 2008); first known record for Kenya by Santschi (1914)
Plagiolepis allaudi	- likely native to Afrotropical region (Wilson & Taylor, 1967); first known record for Kenya by Santschi (1920a)
Cardiocondyla emeryi	- native to Afrotropical region (Wetterer <i>et al.</i> , 2007; Wetterer, 2012a); first known record for Kenya by Bolton (1982)
Cardiocondyla wroughtonii	- native range unknown, possibly Africa or Asia (Seifert, 2003); first known record for Kenya
Monomorium destructor	- native range Africa and Middle East (Wetterer, 2009); first known record for Kenya by Wetterer (2009)
Monomorium pharaonis	- possibly native to tropical Asia (Wetterer, 2010); first known record for Kenya by Bolton (1983)
Pheidole megacephala	- native to Afrotropical region (Wetterer <i>et al.</i> , 2007; Wetterer, 2012b); first known record for Kenya by Gerstaecker (1871)
Pheidole teneriffana	- possibly native to Northern Africa or Mediterranean (Wetterer <i>et al.</i> , 2007; Wetterer, 2011a); first known record for Kenya by Santschi (1920b)
Tetramorium lucayanum	- native to Afrotropical region (Bolton, 1980; Wetterer, 2011b); first known record for Kenya by Hita Garcia <i>et al.</i> (2009)
Tetramorium caldarium	- native to Afrotropical region (Bolton, 1980); first known record for Kenya by Santschi (1914)
Tetramorium simillimum	- native to Afrotropical region (Bolton, 1980); first known record for Kenya by Santschi (1914)
Hypoponera punctatissima	- native to Afrotropical region (Delabie & Blard, 2002; Wetterer <i>et al.</i> , 2007); first known record for Kenya by Santschi (1914)
Hypoponera ragusai	- cosmopolitan tramp of unknown origin; first known record for Kenya by Bolton and Fisher (2011)

Of these species, *P. longicornis*, *P. megacephala*, *M. destructor*, and *M. pharaonis* are especially recognised as household, agricultural, or indoor pests, but at present there is no knowledge of any one of these representing an agricultural pest problem or a threat to native biodiversity in Kenya. There might be one noteworthy case though. Own observations in the coastal forest of Arabuko Sokoke seem to indicate a problem to an unknown extent caused by *Technomyrmex vitiensis*. This tramp was extremely abundant on the ground and the vegetation, and one of the most common species encountered in pitfall traps, especially in forest areas disturbed by humans or elephants (F.H.G. & G.F., unpublished data). It is possible that *T. vitiensis* might be able to outcompete and replace native ants. How it interacts with the native arthropod fauna, however, cannot be assessed at the moment. The gravity of the problem should be addressed in a separate study, which should try to elucidate the relationship between *T. vitiensis*, habitat disturbance and the potential influence of elephants.

Furthermore, we do not list the species *Technomyrmex pallipes*, *Technomyrmex voeltzkowi*, *Dorylus affinis*, *Dorylus fulvus*, *Dorylus helvolus*, *Camponotus maculatus*, *Camponotus rufoglaucus*, *Camponotus sericeus*, *Lepisiota capensis*, *Cataulacus intrudens*, *Crematogaster castanea*, *Melissotarsus emeryi*, *Monomorium cryptobium*, *Monomorium exiguum*, *Monomorium hanneli*, *Monomorium madecassum*, *Monomorium robustior*, *Nesomyrmex angulatus*, *Strumigenys ludovici*, *Strumigenys mandibularis*, *Strumigenys simoni*, *Tetramorium sericeiventre*, *Leptogenys maxillosa*, *Leptogenys pavesii*, *Odontomachus troglodytes*, *Pachycondyla ambigua* and *Pachycondyla sennaarensis*, as tramps, even though they occur also outside the Afrotropical region in at least one other zoogeographical region. The distribution of most of these species is well-centered in the Afrotropical region, but often extends to the Malagasy or Western Palaearctic regions, whereas only very rarely to the Oriental. Consequently, they cannot be considered as global tramp species.

SUBFAMILY AENICTINAE

Genus Aenictus Shuckard (figure 1)

The Old World genus *Aenictus* is distributed in the Afrotropical, Palaearctic, Oriental and Indo-Australian regions (Gotwald, 1982, 1995; Shattuck, 2008). Currently, it comprises 148 species worldwide, of which 40 are found in the Afrotropical region (Shattuck, 2008; Bolton, 2012). In Kenya there are six valid species, two subspecies and three unidentified morphospecies from Kakamega. These species numbers should however be regarded with caution, since the taxonomy of this genus is in a state of confusion. Most species were described on the basis of a single unassociated caste or sex. This might indicate that the real number of species is significantly lower since it is very likely that the unknown castes from an already described species were not adequately recognised but described as different species. Emery (1910) provided a list of the then known fauna, and some species or unknown sexual forms were described some decades ago (Gotwald & Cunningham-van Someren, 1976; Gotwald & Leroux, 1980; Campione *et al.*, 1983). Nevertheless, no modern taxonomic revision is available for the Afrotropical region, and without keys the identification to species level is often difficult or impossible.

Aenictus are small, blind, monomorphic army ants that live in colonies with hundreds or thousands of workers and seem to be specialised predators of ants or other social insects (Wilson, 1964; Gotwald, 1982, 1995). Despite the large colony size, they are generally inconspicuous due to their hypogaeic lifestyle and appear to be comparatively rare on a local scale (Shattuck, 2008). Like other army ants, they display nomadism, and migrate to new nesting sites after depletion of prey colonies in their environment. Furthermore, Aenictus possesses specialised dichthadiiform queens with an increased egg-laying ability and new colonies arise through colony fission (Gotwald, 1982, 1995).

SUBFAMILY AENICTOGITONINAE

Genus Aenictogiton Emery (figure 2)

The genus *Aenictogiton* is of extraordinary interest within the Afrotropical region. The genus occurs in Central, South, and East Africa, and is biogeographically limited to the Afrotropical region (Brown, 1975; Parr *et al.*, 2003; Hita Garcia *et al.*, 2009). Material of *Aenictogiton* is generally scarce, and consists solely of male specimens. Brown (1975) already stated the complete lack of knowledge concerning the female castes, which, despite

intensive search efforts, have not been discovered until the present day. The known species richness appears comparatively small, with just seven described species (Brown, 1975), although a good number of unidentifiable and possibly undescribed specimens located in several museum collections await taxonomic examination and possibly description as new species. The taxonomy of the genus can be regarded as unsatisfactory since it was never revised after the initial species descriptions (Emery, 1901; Forel, 1913; Santschi, 1919b, 1924). The only Kenyan species is an unidentified male-based morphospecies recorded from the Kakamega Forest.

The biology of this enigmatic genus remains an almost complete mystery. Brown (1975) mentioned the possibility that these ants are subterranean or otherwise strongly cryptobiotic; we fully agree since no foraging worker nor any trace of a colony could ever be found. Phylogenetic and morphological affinities to the army ant genus *Dorylus* suggest an army-ant-like lifestyle, although there is no current evidence for this. However, most males were collected from light traps close to forest localities, indicating that *Aenictogiton* might prefer forested habitats.

SUBFAMILY AMBLYOPONINAE

Genus Stigmatomma Roger (figure 3)

The genus *Stigmatomma* is of global distribution and holds currently around 60 described species (Yoshimura & Fisher, 2012). Since Brown (1960) it was considered to be a junior synonym of *Amblyopone* Erichson, but it was recently revived to genus rank (Yoshimura & Fisher, 2012). In the Afrotropics it seems to be relatively species-poor with only three described species (Brown, 1960; Gotwald & Levieux, 1972), but it should be mentioned that more than 13 undescribed forms exist in several museum collections (Brian Fisher, personal communication). Two unidentifiable and possibly undescribed species are known from the Kenyan coast. Although Brown (1960) reviewed the genus (as *Amblyopone*) on a global basis, he did not provide a revision of the Afrotropical fauna. One species was described later, but outside of a generic framework (Gotwald & Levieux, 1972). As a consequence, the genus is in need of a modern taxonomic revisionary work.

Members of this genus, as most amblyoponines, are specialised predators, which are thought to hold several ancestral anatomical and behavioural character states (Fisher, 2003). *Stigmatomma* species are known to live a hypogaeic lifestyle as predators of chilopods (Gotwald & Levieux, 1972) and in addition, are known as "dracula ants" that feed on their own larvae (Fisher, 2003; Saux *et al.*, 2004). Queens can be observed to perform a form of non-destructive cannibalism by cutting a hole in the larval integument to feed on the exuding hemolymph. This however does not seem to harm the larvae, which continue growing and eventually emerge as normal adults.

SUBFAMILY CERAPACHYINAE

Genus Cerapachys Smith (figure 4)

The genus *Cerapachys* is widely distributed across the World's tropics and subtropics, although most of the 146 known species occur in the Old World (Brown, 1975; Bolton, 2012). Although treated by Brown (1975) on a global base, the taxonomy of this genus is far from satisfactory, especially for the Afrotropical region. Brown (1975) listed around 20 described species from this region and presented an identification key to the worker caste, but postponed a formal revision

until more material would become available. He also presented some doubts on the species status of some species, and mentioned the existence of several undescribed species. Unfortunately, since then no more works on Afrotropical *Cerapachys* have been published. Consequently, the identification to species level with Brown's (1975) key is often unreliable. At present, we recognise eight valid species and two morphospecies for Kenya.

Cerapachys ants are specialised predators of other ants that conduct raids to attack prey nests. They retrieve captured larvae and pupae, less commonly also adults, to their own colony and store them as food (Hölldobler, 1982; Brown, 1975). Wilson (1958) and later Brown (1975) raised the question of whether Cerapachys and other members of the subfamily are nomadic, and proposing that nomadism might have evolved as special adaptation in ant-hunting cerapachyines in order to avoid depletion of prey. Members of this genus can be encountered in a variety of habitats ranging from humid rainforests to arid savannah grasslands or semi-deserts, and nests are generally constructed in the ground or in rotten wood (Brown, 1975).

Genus Simopone Forel (figure 5)

Simopone is distributed in the Afrotropical, Malagasy, Oriental, and Indo-Australian regions and it holds 38 described species (Brown, 1975; Kutter, 1976, 1977; Bolton & Fisher, 2012), of which most are found in the Afrotropical and Malagasy regions. In their recent revision of the genus Bolton and Fisher (2012) list 18 species for the Afrotropical region. Currently, three species are known to occur in Kenya, which are only known from the Kakamega Forest. On the basis of the recent revision by Bolton and Fisher (2012), the taxonomy of the genus is in an excellent condition, and very good identification keys are now available for workers and queens.

Simopone seem to be rare, arboreal ants and presumably nocturnal (Bolton, 1973a; Brown, 1975; Kutter, 1977; Bolton & Fisher, 2012). Knowledge on the natural history of most species is very limited, but from some species it is known that they are specialised predators of other ants (Brown, 1975; Bolton & Fisher, 2012).

Genus Sphinctomyrmex Mayr (figure 6)

Although *Sphinctomyrmex* occurs in the tropics of the New and Old World, only 22 described species are known and these are mainly distributed in Australia (Brown, 1975; Bolton, 2012). Brown (1975) listed just two valid species for the Afrotropical region, but mentioned another three undescribed species. Unfortunately, the two described species are only known from males and the other species mentioned by Brown remain undescribed until today. Additionally, in Kenya two unidentified and probably new worker-based species were sampled in the Kakamega Forest. As a consequence, it is not possible to identify any worker-based *Sphinctomyrmex* from the Afrotropical region, and a modern taxonomic revision that associates workers, queens, and males is highly desirable.

Unfortunately, knowledge on the ecology of the African species is fairly limited. They appear to be rare ants that nest in the ground or rotten wood and were mainly collected from the leaf litter (Bolton, 1973a; Brown, 1975). Some species from Australia seem to be comparatively army-ant-like and have more or less dichthadiiform queens; these species perform mass raids on other ants and are presumably nomadic (Brown, 1975; Buschinger *et al.*, 1990).

SUBFAMILY DOLICHODERINAE

Genus Axinidris Weber (figure 7)

Axinidris is endemic to the Afrotropical region, and seems to be zoogeographically mostly restricted to the Guineo-Congolian rainforest belt from West Africa to the Kakamega Forest

in Western Kenya, with few species occurring also in Eastern or Southern Africa (Snelling, 2007). A total of 21 species is known (Bolton, 2012). Interestingly, all eight species known from Kenya are only found in the Kakamega Forest in Western Kenya (Snelling, 2007; Hita Garcia *et al.*, 2009) and four of these are also endemic to this rainforest. This genus is in an almost perfect taxonomic situation, with a revision by Shattuck (1991) and a more recent one by Snelling (2007), allowing easy identification to species.

The genus *Axinidris* is an arboreal genus with an omnivorous diet (Shattuck, 1991; Snelling, 2007) and its members seem to prefer moist rainforest habitats where they nest in hollow, living or dead stems, or in rotten wood (Snelling, 2007).

Genus Tapinoma Förster (figure 8)

The genus *Tapinoma* comprises 64 described species that are distributed worldwide (Bolton, 2012). The Afrotropical region holds 13 described species (Robertson, 2000). There are four valid species and two subspecies known from Kenya and we found three additional morphospecies from Arabuko Sokoke. Species level identification of African species is generally problematic due to the lack of any modern taxonomic revisionary works.

Most *Tapinoma* species are arboreal and some live in close associations with myrmecophyte plants (Wheeler, 1922; Bolton, 1973a). In addition, they seem to be generalised foragers (Brown, 2000).

Genus Technomyrmex Mayr (figure 9)

Technomyrmex is of moderate size with 93 described species, which are distributed throughout all tropical and sub-tropical zones, mainly in the Afrotropical, Oriental and Indo-Australian regions (Bolton, 2012). Around one third of them occur in sub-Saharan Africa, from which 25 are endemic to this region (Bolton, 2007), and, at present, we recognise nine valid and one undescribed species from Kenya. Recently, Bolton (2007) revised the genus for the West Palaearctic and Afrotropical regions and presented a key to the worker caste.

The majority of *Technomyrmex* species nest and forage arboreally or sub-arboreally and even the few species that nest in soil or leaf litter forage on trunks and in the canopy (Bolton, 2007). Some specialised myrmecophilous plants have been reported to house *Technomyrmex* species (Hölldobler & Wilson, 1990), but to what extent this might be true for the Kenyan species remains unknown. The diet mainly consists of hemipteran honeydew, though most species also feed on dead or living arthropods or their brood (Bolton, 2007).

SUBFAMILY DORYLINAE

Genus *Dorylus* Fabricius (figure 10)

This genus is distributed throughout the Old World tropics and subtropics, but the majority of species are found in the Afrotropical zoogeographical region (Gotwald, 1982, 1995). The taxonomic condition of *Dorylus*, especially for the African continent, can be classified as chaotic and useless for identification purposes. On a global basis, 59 species and 68 subspecies are recognised (Bolton, 2012), although the taxonomic validity of many of these taxa is highly questionable. The problem is that most descriptions were based on a single caste, and careful examination of taxa in order to find evidence for conspecificity among these is very rare (Schöning *et al.*, 2008). Also, no modern taxonomic revision is available, which dramatically increases the difficulties to identify *Dorylus* to species level. Nevertheless, identification to subgenus level can be well performed with the keys provided

in Gotwald (1982). At present, we recognise around 15 species, seven subspecies and two morphospecies from Kenya but this number will likely change with future taxonomic modifications and new discoveries.

The army ant genus *Dorylus* is mostly known for the spectacular swarm raids performed by some epigaeic species, mostly belonging to the subgenus *Anomma*, better known as "driver ants". These species perform huge swarm raids along the ground and lower vegetation with hundreds of thousands of blind, polymorphic workers to hunt down a great variety of prey taxa in large quantities, predominantly invertebrates (Gotwald, 1982, 1995). However, many more species within the genus live and hunt hypogaeicly and these army ants are generally less visible than their epigaeic relatives (Berghoff *et al.*, 2002). Hypogaeic species hunt in columns and many species are known to be specialised predators of other social insects, such as termites or other ants (Darlington, 1985; Gotwald, 1982, 1995; Schöning & Moffett, 2007). Almost all species of *Dorylus*, like other army ant genera, live in monogynous colonies with dichthadiiform queens that have a massive egg-laying capacity, *e.g.* three to four million eggs per month in "driver ant" queens (Raignier & van Boven, 1955). In addition, *Dorylus* colonies migrate in irregular intervals to new nesting sites and new colonies emerge through colony fission (Gotwald, 1982, 1995).

SUBFAMILY FORMICINAE

Genus Acropyga Roger (figure 11)

Despite their cryptic lifestyle *Acropyga*, are found in all zoogeographical regions and at present 40 species are known (LaPolla, 2004a; Bolton, 2012). The genus was recently globally revised and just three species are recognised from the Afrotropical region (LaPolla, 2004a; LaPolla & Fisher 2005). LaPolla and Fisher (2005) drew attention to this seemingly depauperate Afrotropical *Acropyga* diversity, especially when compared with the over a dozen species known from the Oriental and Neotropical regions. Whether this low diversity is typical for the Afrotropics or just a sampling artefact due to insufficient collecting still remains unclear. All three Afrotropical species can be well identified with the key provided in LaPolla & Fisher (2005). Only one species, *A. silvestrii*, which is widespread in the whole Afrotropical region, is known from Kenya (Hita Garcia *et al.*, 2009).

Acropyga are usually small, cryptic, slow-moving ants that live a hypogaeic lifestyle predominantly in forest habitats (Prins, 1982; LaPolla & Fisher, 2005). The genus is also well known for its close association with mealybugs that are tended for their honeydew on underground plant roots (LaPolla et al., 2002). This relationship is so close that virgin queens take along a mealybug between their mandibles when they leave their birth nest to establish a new colony. (LaPolla et al., 2002; LaPolla & Fisher, 2005).

Genus Anoplolepis Santschi (figure 12)

Anoplolepis is a relatively small genus with only nine valid species (Bolton, 2012), which are predominantly distributed in the Afrotropical region, with fewer species in the Malagasy and Oriental regions and some introduced in other regions. Only one species is listed from Kenya, namely A. custodiens, which shows a wide distribution range from Southern Africa to Kenya and Somalia (Prins, 1982). This species is also known as the "common pugnacious ant" because of its aggressiveness and fast movements. It is very common in South African

orchards and vineyards (Prins, 1982) where it was early regarded as a pest (Arnold, 1922). There is no modern revision available for this genus on an Afrotropical basis, although Prins (1982) presented a taxonomic treatment for the South African species. Unfortunately, he only provided a key to the queen and male castes.

These formicines are epigaeic and active ants that forage on the ground or the vegetation. Their diet is comparatively variable since they feed on a variety of small arthropods but also on honeydew produced by aphids or coccids (Prins, 1982).

Genus Camponotus Mayr (figure 13)

Camponotus is an extremely large and complex, globally distributed genus. At present, more than 1000 species and nearly 500 subspecies belonging to 45 subgenera are described (Bolton, 2012) and it could well be the largest ant genus of all. Robertson (2000) listed around 150 species for the Afrotropical region and we recognise around 48 Kenyan species, subspecies, and morphospecies. However, all these species counts do not likely represent the "real" number of species found in nature. The enormous species richness, high levels of intraspecific and geographic variation and polymorphism render the taxonomy of Camponotus one of the most complex and difficult. Revisionary studies on Camponotus are generally confined to species groups and / or small geographical regions (e.g. Robertson & Zachariades, 1997; Snelling, 2006; McArthur, 2007; Shattuck & Janda, 2009). The Afrotropical species were treated by several authors in the past (Wheeler, 1922; Emery, 1925a; Santschi, 1926a; Bernard, 1953), but none of these authors tried to fully revise the genus. The only modern treatment for this region is the revision of a small species group restricted to Southern Africa by Robertson & Zachariades (1997). The majority of species, however, remain in a state of taxonomic confusion and would strongly benefit from a modern revision.

These ants live in a variety of habitats and microhabitats and the sheer size of the genus makes any characterisation of their biology challenging. In the Afrotropical region they are almost ubiquitous, occurring from humid rainforests to arid savannahs and from the ground to the canopy. Nests are built in the ground, in rotten branches or twigs, or rarely into living wood (Bolton, 1973a) and most species possess a highly generalistic diet.

Genus Lepisiota Santschi (figue 14)

The genus *Lepisiota* is distributed in the Old World and with 81 described species of moderate size (Bolton, 2012). The Afrotropical region harbours 45 species (Robertson, 2000; Bolton, 2012) and we list eight valid species and one subspecies from Kenya. However, these species counts have to be taken with caution since there are 21 additional unidentified morphospecies from the country, as well as several dozen more morphospecies from other Afrotropical localities located in museum collections (F.H.G. & G.F., unpublished data). The taxonomy of this genus is in an awful condition because it was never revised for the region. Forel (1892) provided a key to a few then known species but the usefulness of this key is limited since it covers only a minor fraction of the current diversity. Later, Wheeler (1922) and then Emery (1925b) published diagnoses and catalogues of the genus, although none of them attempted a full revision. No further taxonomic works were published since then and a modern revision of *Lepisiota* would strongly improve the taxonomic understanding of Afrotropical formicines. The "real" number of Kenyan species is very likely to be less than the 29 listed here. It is very difficult to assign names to morphospecies and this situation can only be improved by examining type material.

Generally, *Lepisiota* nest in rotten wood, in the ground, or in standing trees, and can be considered as generalised foragers (Bolton, 1973a; Brown, 2000). They are especially abundant in less forested habitats, such as grasslands, savannahs or woodlands.

Genus Nylanderia Emery (figure 15)

Although it reaches it highest diversity in the tropics, *Nylanderia* is distributed worldwide and holds currently more than 130 species (LaPolla *et al.*, 2011a). The taxonomic history of the genus can be characterised as changeful and unstable. *Nylanderia* was originally described as a subgenus of *Prenolepis*, then either treated as a subgenus of *Paratrechina* (Emery, 1925b), as a good genus (*e.g.* Wheeler, 1936a), or until lately as a synonym of *Paratrechina* (Trager 1984). This unsatisfying situation was changed by LaPolla *et al.* (2010a) who raised *Nylanderia* to genus rank on the basis of molecular data, and clarified the taxonomic and phylogenetic situation within the *Prenolepis* genus group. Recently, LaPolla *et al.* (2011b) revised the Afrotropical *Nylanderia* fauna and provided a key to species. Four valid species are known from Kenya.

Nylanderia are able to live in a variety of habitats, ranging from deserts to rainforests (LaPolla *et al.*, 2011a). They nest in leaf litter, soil, or in rotten wood, and most species are epigaeic, generalist foragers (LaPolla *et al.*, 2011a).

Genus Oecophylla Smith (figure 16)

Currently, only two species of *Oecophylla* "weaver ants" are known: one from the Oriental and Indo-Australian regions and another one from the Afrotropics. The "red tree ant", *O. longinoda*, occurs in the latter region, and is spread throughout the whole of sub-Saharan Africa (Weber, 1949c). Despite the large popularity of the genus (Hölldobler & Wilson, 1990), its taxonomy is in a very disappointing condition since it has not yet benefited from a modern taxonomic revision. Both species together contain 12 subspecies (Bolton, 2012), and it is unclear whether some of these merit species status or should just be regarded as junior synonyms. *Oecophylla longinoda* and one subspecies, *O. longinoda textor*, are listed for Kenya, and we cannot rule out that the status of both names might change in the future. It is possible that *O. longinoda textor* represents a good species, but it could also just be a synonym of the nominal species.

The weaver ant *O. longinoda* is one of the most popular and well-studied ants from the Afrotropical region (Hölldobler & Lumsden, 1980; Hölldobler & Wilson, 1990). It is one of the dominant species in African forest canopies and is especially known for its "weaver ant" ability to bind tree leaves into nest compartments with silk spun by larvae (Hölldobler & Lumbsen, 1980). One colony with more than 500 000 individuals can built hundreds of nests in several trees, which are aggressively defended against other conspecific colonies or other ants (Hölldobler, 1979; Hölldobler & Wilson, 1990). They are predactious and hunt large insect prey, not only in the canopy but also in the surrounding vegetation or on the ground and in addition, they tend honeydew-producing insects to supplement their diet (Weber, 1949c; Hölldobler & Lumbsen, 1980).

Genus Paraparatrechina Donisthorpe (figure 17)

Paraparatrechina is biogeographically restricted to the tropics of Africa, Asia and Australia (LaPolla et al., 2010a). Thirty species are known from these regions, of which ten occur in the Afrotropical region and three in Kenya (LaPolla et al., 2010b). The genus, originally described as a subgenus of Paratrechina Motschoulsky, and last treated as a synonym of Paratrechina (Trager, 1984), was raised to genus rank in 2010 (LaPolla et al., 2010a). The taxonomy of the Afrotropical fauna was revised by LaPolla et al. (2010b).

The Afrotropical species can be found in rainforests and forest clearings, in the leaf litter or in rotten logs, and some species presumably live in the vegetation or the canopy (LaPolla *et al.*, 2010b). *Paraparatrechina* are generalistic feeders and often live in trophobiotic relationships with hemipterans (LaPolla *et al.*, 2010a).

Genus Paratrechina Motschoulsky (figure 18)

The genus *Paratrechina* contains the single worldwide occurring tramp species *P. longicornis*, which is a successful invader predominantly distributed throughout the World's tropics and subtropics, but is also found in many temperate localities as an indoor pest (Wetterer, 2008). The recent phylogenetic and taxonomic treatments on the *Prenolepis* genus group (LaPolla *et al.*, 2010a, b) included several modifications at genus level that rendered *Paratrechina* monotypic and re-elevated *Nylanderia* and *Paraparatrechina*. Since *P. longicornis* is the single species in the genus, the identification is straightforward with the key to genera published in LaPolla *et al.* (2010a).

This species is well known as a household, greenhouse, and agricultural pest and seems to prefer semi-natural or disturbed habitats (Wetterer, 2008). It often enhances the population of phloem-feeding hemipterans that can cause serious damage to plants and it can reduce the arthropod diversity of particular habitats (Wetterer, 1999, 2008).

Genus *Phasmomyrmex* Stitz (figure 19)

Phasmomyrmex is a very species-poor genus with only four species, which are all restricted to the Afrotropical region (Bolton, 2012). The few species were described independently from each other in different genera, and their respective genus affiliations remained unstable until they were finally considered to be congeneric (Bolton, 1995, 2003). Surprisingly, despite the small number of species and known specimens, no one has yet attempted a modern taxonomic treatment. Only one unidentified and most probably new species was found in Kenya (in Hita Garcia et al., 2009 mistakenly listed as P. wolfi).

Unfortunately, the knowledge on the biology of *Phasmomyrmex* is very limited, but most species appear to be arboreal, living and nesting in trees.

Genus Plagiolepis Mayr (figure 20)

Plagiolepis, with 57 valid species (Bolton, 2012), is a genus of moderate size. It is restricted to the tropical and temperate regions of the Old World and 18 species occur in the Afrotropical region (Robertson, 2000). Five valid species are listed for Kenya, as well as an additional morphospecies from Kakamega. No modern revision or a key to species exist, which is a serious obstacle for the identification of *Plagiolepis* species.

Unfortunately, also very little is known about the biology of the Afrotropical species. They are small formicines nesting on trees, rotten wood, twigs, or in the soil (Bolton, 1973a).

Genus Polyrhachis Smith (figure 21)

This genus is one of the largest within the subfamily Formicinae with currently 614 listed species, which occur in the Old World's tropics and subtropics, except in the Malagasy region (Bolton, 1973b, 2012). The central distribution of the genus is certainly in the Oriental and Indo-Australian regions whereas it plays a less important role in the Afrotropical region. The latter region holds only 43 valid species (Bolton, 1973b; Robertson, 2000) and we list nine for Kenya, with an additional morphospecies. A revision of the Afrotropical species with a good key to the worker caste was provided by Bolton (1973b).

Due to its sheer size *Polyrhachis* has a diverse ecology. They live in different forests or savannahs (Bolton, 1973b), and nest in trees, in or on the ground, in plant cavities, or within rock crevices (Robson & Kohout, 2007). Some species are weaver ants and build pavilions with larval or spider silk, while other species are social parasites of other ants and live within the colonies of their hosts (Maschwitz *et al.*, 2003). Many species live in trophobiotic relationships with aphids or coccids (Liefke *et al.*, 1998), but there are many species without trophobiotic partners that feed on floral and extra-floral nectarines, sugary saps of fruits and trees, on dead or living insect prey, or get their electrolytes in form of vertebrate excrements.

Genus Tapinolepis Emery (figure 22)

Tapinolepis is a small, species-poor genus with just 14 species restricted to the Afrotropical and Malagasy regions (Bolton, 2012). Until the last decade *Tapinolepis* was regarded as a synonym of *Anoplolepis*, but was reinstated as a good genus by Bolton (2003). Revisions or keys treating *Tapinolepis* as a genus have not been published yet. Only one morphospecies sampled in Nairobi is known from Kenya.

Unfortunately, the biology of the Afrotropical species is completely unknown.

SUBFAMILY LEPTANILLINAE

Genus Leptanilla Emery (figure 23)

Over 40 species of *Leptanilla* are known (Bolton, 2012), which are largely distributed in the Old World tropics and subtropics (Baroni Urbani, 1977; Bolton, 1990; Lopez *et al.*, 1994). Baroni Urbani (1977) revised the genus on a global basis, and he recognized three species from the Afrotropical region. However, the Afrotropical material was comparatively scarce, and from two species only the male caste is known. The real species number for this region will probably turn out to be higher with several undescribed species located in museum collections (Bolton, 1990). Furthermore, sampling methods that specifically target hypogaeic insects (Normand, 1911; Lopez *et al.*, 1994) might very likely discover more species of these cryptic ants. One unidentified species was recently recorded from a Western Kenyan rainforest (Hita Garcia *et al.*, 2009), but it is still unclear if this might be an undescribed species or the worker caste of a male-based species.

The members of this genus are all very small, pale, subterranean ants that are rarely collected, especially the worker and queen castes. *Leptanilla* species nest and forage in the ground, and seem to be specialised predators of geophilomorph centipedes (Masuko, 1990). Additionally, the queens of some species are known to feed on their larvae, but unlike amblyoponine queens they do not damage the larval integument. Instead the larvae possess a specialised duct organ on the fourth abdominal segment from which the queens can gain the larval haemolymph (Bolton, 1990; Masuko, 1990). *Leptanilla* displays several behavioural similarities to army ants since all known queens are dichthadiiform, several species are known to be migratory, and foraging is performed in groups.



Figure 1. Aenictus eugenii Emery, 1895 (CASENT0235822). Photographs by Ryan Perry 2011 (AntWeb). a. Body in profile view. b. Full-face view of head. c. Body in dorsal view.




Figure 2. Aenictogiton undet. (CASENT0005900). Photographs by April Nobile 2008 (AntWeb). a. Body in profile view. b. Full-face view of head. c. Body in dorsal view.




Figure 3. Stigmatomma ke01 (CASENT0102209). Photographs by April Nobile 2008 (AntWeb). a. Body in profile view. b. Full-face view of head. c. Body in dorsal view.



Figure 4. Cerapachys kenyensis Consani, 1951 (CASENT0178206). Photographs by April Nobile 2008 (AntWeb). a. Body in profile view. b. Full-face view of head. c. Body in dorsal view.



Figure 5. Simopone dryas Bolton & Fisher, 2012 (CASENT0178216). Photographs by April Nobile 2008 (AntWeb). a. Body in profile view. b. Full-face view of head. c. Body in dorsal view.




Figure 6. Sphinctomyrmex ke01 (CASENT0178218). Photographs by April Nobile 2008 (AntWeb). a. Body in profile view. b. Full-face view of head. c. Body in dorsal view.



Figure 7. Axinidris luhya Snelling, 2007 (CASENT0178218). Photographs by April Nobile 2007 (AntWeb). a. Body in profile view. b. Full-face view of head. c. Body in dorsal view.




Figure 8. Tapinoma melanocephalum (Fabricius, 1793) (CASENT0008659). Photographs by April Nobile 2007 (AntWeb). a. Body in profile view. b. Full-face view of head. c. Body in dorsal view.



Figure 9. Technomyrmex andrei Emery, 1899 (CASENT0178273). Photographs by April Nobile 2008 (AntWeb). a. Body in profile view. b. Full-face view of head. c. Body in dorsal view.




Figure 10. Dorylus nigricans molestus (Gerstäcker, 1859) (CASENT0172660). Photographs by April Nobile 2007 (AntWeb). a. Body in profile view. b. Full-face view of head. c. Body in dorsal view.



Figure 11. Acropyga silvestrii Emery, 1915 (CASENT0178254). Photographs by April Nobile 2008 (AntWeb). a. Body in profile view. b. Full-face view of head. c. Body in dorsal view.




Figure 12. Anoplolepis custodiens (Smith, 1858) (CASENT0106259). Photographs by Michael Branstetter 2011 (AntWeb). a. Body in profile view. b. Full-face view of head. c. Body in dorsal view.




Figure 13. Camponotus braunsi Mayr, 1895 (CASENT0280290). Photographs by Estella Ortega 2012 (AntWeb). a. Body in profile view. b. Full-face view of head. c. Body in dorsal view




Figure 14. Lepisiota capensis (Mayr, 1862) (CASENT0235893). Photographs by William Ericson 2012 (AntWeb). a. Body in profile view. b. Full-face view of head. c. Body in dorsal view.




Figure 15. Nylanderia silvula LaPolla, Hawkes & Fisher, 2011 (LACMENT272717). Photographs by William Ericson 2011 (AntWeb). a. Body in profile view. b. Full-face view of head. c. Body in dorsal view.




Figure 16. Oecophylla longinoda (Latreille, 1802) (CASENT0235557). Photographs by Shannon Hartman 2011 (AntWeb). a. Body in profile view. b. Full-face view of head. c. Body in dorsal view.



Figure 17. Paraparatrechina umbranatis LaPolla, Cheng & Fisher, 2010 (CASENT0178764). Photographs by April Nobile 2008 (AntWeb). a. Body in profile view. b. Full-face view of head. c. Body in dorsal view.



Figure 18. Paratrechina longicornis (Latreille, 1802) (CASENT0235611). Photographs by Estella Ortega 2011 (AntWeb). a. Body in profile view. b. Full-face view of head. c. Body in dorsal view.



Figure 19. Phasmomyrmex ke01 (CASENT0178250). Photographs by April Nobile 2009 (AntWeb). a. Body in profile view. b. Full-face view of head. c. Body in dorsal view.



Figure 20. Plagiolepis alluaudi Emery, 1894 (CASENT0132814). Photographs by Erin Prado 2008 (AntWeb). a. Body in profile view. b. Full-face view of head. c. Body in dorsal view.




Figure 21. Polyrhachis viscosa Smith, 1858 (CASENT0227561). Photographs by Estella Ortega 2011 (AntWeb). a. Body in profile view. b. Full-face view of head. c. Body in dorsal view.




Figure 22. Tapinolepis afrc-gau-01 (CASENT0249045). Photographs by Ryan Perry 2011 (AntWeb). a. Body in profile view. b. Full-face view of head. c. Body in dorsal view.



Figure 23. Leptanilla ke01 (CASENT0178284). Photographs by Erin Prado 2009 (AntWeb). a. Body in profile view. b. Full-face view of head. c. Body in dorsal view.




Figure 24. Atopomyrmex mocquerysi André, 1889 (CASENT0178285). Photographs by April Nobile 2008 (AntWeb). a. Body in profile view. b. Full-face view of head. c. Body in dorsal view.



Figure 25. Baracidris pilosa Fernández, 2003 (CASENT0901014). Photographs by Ryan Perry 2012 (AntWeb). a. Body in profile view. b. Full-face view of head. c. Body in dorsal view.




Figure 26. Calyptomyrmex duhun Bolton, 1981 (CASENT0217137). Photographs by William Ericson 2011 (AntWeb). a. Body in profile view. b. Full-face view of head. c. Body in dorsal view.



Figure 27. Cardiocondyla emeryi Forel, 1881 (CASENT0235428). Photographs by Shannon Hartman 2011 (AntWeb). a. Body in profile view. b. Full-face view of head. c. Body in dorsal view.

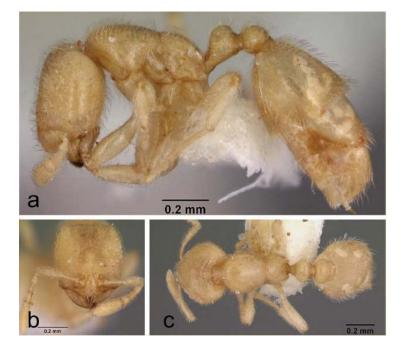


Figure 28. Carebara vidua Smith, 1858 (CASENT0010803). Photographs by April Nobile 2005 (AntWeb). a. Body in profile view. b. Full-face view of head. c. Body in dorsal view.




Figure 29. Cataulacus striativentris Santschi, 1924 (CASENT0178291). Photographs by April Nobile 2008 (AntWeb). a. Body in profile view. b. Full-face view of head. c. Body in dorsal view.



Figure 30. Crematogaster wellmani Forel, 1909 (CASENT0193751). Photographs by Bonnie Blaimer 2012 (AntWeb). a. Body in profile view. b. Full-face view of head. c. Body in dorsal view.



Figure 31. Cyphoidris spinosa Weber, 1952 (CASENT0178293). Photographs by April Nobile 2008 (AntWeb). a. Body in profile view. b. Full-face view of head. c. Body in dorsal view.




Figure 32. Decamorium decem (Forel, 1913) (CASENT0415619). Photographs by April Nobile 2007 (AntWeb). a. Body in profile view. b. Full-face view of head. c. Body in dorsal view.




Figure 33. Dicroaspis laevidens (Santschi, 1919) (CASENT0235466). Photographs by William Ericson 2011 (AntWeb). a. Body in profile view. b. Full-face view of head. c. Body in dorsal view.



Figure 34. Melissotarsus weissi Santschi, 1910 (CASENT0178294). Photographs by April Nobile 2008 (AntWeb). a. Body in profile view. b. Full-face view of head. c. Body in dorsal view.



Figure 35. Meranoplus inermis Emery, 1895 (CASENT0235520). Photographs by William Ericson 2011 (AntWeb). a. Body in profile view. b. Full-face view of head. c. Body in dorsal view.

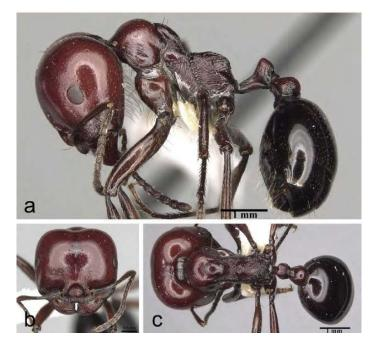


Figure 36. Messor angularis Santschi, 1928 (CASENT0217539). Photographs by Shannon Hartman 2011 (AntWeb). a. Body in profile view. b. Full-face view of head. c. Body in dorsal view.



Figure 37. Microdaceton tibialis Weber, 1952 (CASENT0178295). Photographs by April Nobile 2008 (AntWeb). a. Body in profile view. b. Full-face view of head. c. Body in dorsal view.



Figure 38. Monomorium mirandum Arnold, 1955 (CASENT0235525). Photographs by William Ericson 2011 (AntWeb). a. Body in profile view. b. Full-face view of head. c. Body in dorsal view.




Figure 39. Myrmicaria afrc-tz-01 (CASENT0235550). Photographs by Estella Ortega 2012 (AntWeb). a. Body in profile view. b. Full-face view of head. c. Body in dorsal view.

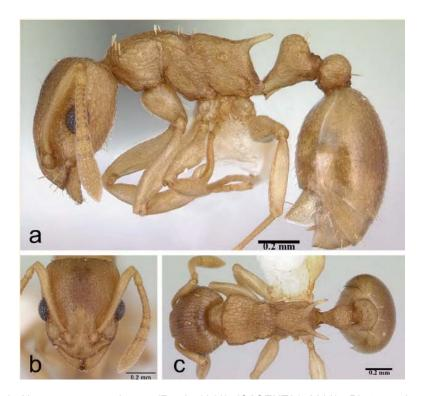


Figure 40. Nesomyrmex evelynae (Forel, 1916) (CASENT0178298). Photographs by April Nobile 2009 (AntWeb). a. Body in profile view. b. Full-face view of head. c. Body in dorsal view.




Figure 41. Ocymyrmex nitidulus Emery, 1892 (CASENT0280940). Photographs by Shannon Hartman 2012 (AntWeb). a. Body in profile view. b. Full-face view of head. c. Body in dorsal view.



Figure 42. Pheidole sculpturata Mayr, 1866 (CASENT0281617). Photographs by Shannon Hartman 2012 (AntWeb). a. Body in profile view. b. Full-face view of head. c. Body in dorsal view.



Figure 43. Pristomyrmex cribrarius Arnold, 1926 (CASENT0235683). Photographs by William Ericson 2011 (AntWeb). a. Body in profile view. b. Full-face view of head. c. Body in dorsal view.




Figure 44. Rhoptromyrmex transversinodis Mayr, 1901 (CASENT0106251). Photographs by Michael Branstetter 2011 (AntWeb). a. Body in profile view. b. Full-face view of head. c. Body in dorsal view.



Figure 45. Solenopsis punctaticeps Mayr, 1865 (CASENT0235710). Photographs by Estella Ortega 2011 (AntWeb). a. Body in profile view. b. Full-face view of head. c. Body in dorsal view.




Figure 46. Strumigenys cacaoensis Bolton, 1971 (CASENT0178324). Photographs by April Nobile 2008 (AntWeb). a. Body in profile view. b. Full-face view of head. c. Body in dorsal view.



Figure 47. Temnothorax cenatus (Bolton, 1982) (CASENT0900308). Photographs by William Ericson 2012 (AntWeb). a. Body in profile view. b. Full-face view of head. c. Body in dorsal view.



Figure 48. Terataner bottegoi (Emery, 1896) (CASENT0235739). Photographs by Estella Ortega 2011 (AntWeb). a. Body in profile view. b. Full-face view of head. c. Body in dorsal view.



Figure 49. Tetramorium weitzeckeri Emery, 1895 (CASENT0217231). Photographs by Ryan Perry 2012 (AntWeb). a. Body in profile view. b. Full-face view of head. c. Body in dorsal view.



Figure 50. Anochetus katonae Forel 1907 (CASENT0217178). Photographs by Shannon Hartman 2011 (AntWeb). a. Body in profile view. b. Full-face view of head. c. Body in dorsal view.



Figure 51. Centromyrmex sellaris Mayr, 1896 (CASENT0235433). Photographs by Estella Ortega 2012 (AntWeb). a. Body in profile view. b. Full-face view of head. c. Body in dorsal view.



Figure 52. Hypoponera surda Bolton & Fisher, 2011 (CASENT0226544). Photographs by Erin Prado 2010 (AntWeb). a. Body in profile view. b. Full-face view of head. c. Body in dorsal view.




Figure 53. Leptogenys stuhlmanni Mayr, 1893 (CASENT0270578). Photographs by Ryan Perry 2012 (AntWeb). a. Body in profile view. b. Full-face view of head. c. Body in dorsal view.




Figure 54. Odontomachus assiniensis Emery, 1892 (CASENT0178262). Photographs by April Nobile 2008 (AntWeb). a. Body in profile view. b. Full-face view of head. c. Body in dorsal view.




Figure 55. Pachycondyla subiridescens (Wheeler, 1922) (CASENT0249207). Photographs by William Ericson 2012 (AntWeb). a. Body in profile view. b. Full-face view of head. c. Body in dorsal view.



Figure 56. Phrynoponera pulchella Bolton & Fisher, 2008 (CASENT0178203). Photographs by April Nobile 2008 (AntWeb). a. Body in profile view. b. Full-face view of head. c. Body in dorsal view.



Figure 57. Platythyrea cribrinodis (Gerstäcker, 1859) (CASENT0217122). Photographs by Erin Prado 2011 (AntWeb). a. Body in profile view. b. Full-face view of head. c. Body in dorsal view.



Figure 58. Plectroctena subterranea Arnold, 1915 (CASENT0178266). Photographs by April Nobile 2008 (AntWeb). a. Body in profile view. b. Full-face view of head. c. Body in dorsal view.



Figure 59. Psalidomyrmex procerus Emery, 1901 (CASENT0178267). Photographs by April Nobile 2008 (AntWeb). a. Body in profile view. b. Full-face view of head. c. Body in dorsal view.




Figure 60. Discothyrea mixta Brown, 1958 (CASENT0178268). Photographs by April Nobile 2008 (AntWeb). a. Body in profile view. b. Full-face view of head. c. Body in dorsal view.




Figure 61. Probolomyrmex guineensis Taylor, 1965 (CASENT0178270). Photographs by April Nobile 2008 (AntWeb). a. Body in profile view. b. Full-face view of head. c. Body in dorsal view.



Figure 62. Proceratium afrc-tz-01 (CASENT0235688). Photographs by William Ericson 2011 (AntWeb). a. Body in profile view. b. Full-face view of head. c. Body in dorsal view.



Figure 63. Tetraponera mocquerysi André, 1890 (CASENT0178283). Photographs by April Nobile 2008 (AntWeb). a. Body in profile view. b. Full-face view of head. c. Body in dorsal view.

SUBFAMILY MYRMICINAE

Genus Atopomyrmex André (figure 24)

Atopomyrmex is endemic to the Afrotropical zoogeographical region and with only three species is a relatively small genus. Nevertheless, the distribution of the genus extends to much of Sub-Saharan Africa, and one species, *A. mocquerysi*, is known from Kenya. The genus was revised by Bolton (1981a) who recognised two species, and a third was later described by Snelling (1992). Species identification can be easily performed with the species key from Bolton (1981a) and the diagnostic notes in Snelling (1992).

The members of the genus are highly polymorphic, arboreal ants that nest in living wood (Bolton, 1981a; Kenne *et al.*, 2009). From one species it is known that its wood-excavating nest activities cause the tree branches to dry out (Kenne *et al.*, 2009). *Atopomyrmex* ants forage in the vegetation or on the ground and their diet is variable since it can consist of honeydew or small arthropods. In addition, they seem to prefer the canopy stratum of secondary forests or woodlands, but are only rarely encountered in old growth forests (Kenne *et al.*, 2009; F.H.G. & G.F., unpublished data).

Genus Baracidris Bolton (figure 25)

The genus *Baracidris* is very species-poor with just three described species, which are endemic to the Afrotropical region (Bolton, 1981a, 2012; Fernández, 2003). One species, *B. pilosa*, is known to occur in Kenya, although the only existing specimen was destroyed during transport from one museum to another (see Fernández, 2003). Therefore, it is

strongly desirable to rediscover and collect more material of this genus. The genus was revised by Bolton (1981a), who recognised two West African species and later Fernández (2003) described a third species from Uganda and Kenya and updated the species key from Bolton's previous work.

Not much is known about the natural history of these rare ants. All three species seem to inhabit forest habitats and were mainly collected from leaf litter (Fernández, 2003).

Genus Calyptomyrmex Emery (figure 26)

Calyptomyrmex is a comparatively small genus with 37 described species (Bolton, 2012) distributed throughout the Afrotropical, Malagasy, Oriental and Indo-Australian regions (Baroni Urbani, 1975; Bolton, 1981b; Shattuck, 2011). Sixteen species are known from the Afrotropical region (Bolton 1981b) and six occur in Kenya. Interestingly, almost all specimens were collected in the Kakamega Forest. The taxonomy of the genus was revised by Bolton (1981b) who included a good key to the worker caste.

Species of this more cryptic genus are typically found in the leaf-litter stratum or in the soil of forest habitats. They forage individually or in small groups of two or three workers and in several species the foragers "play dead" if disturbed and remain motionless for a while (Bolton, 1981b; F.H.G., personal observations). A remarkable characteristic of most *Calyptomyrmex* is their possession of bizarre, often extremely so, pilosity, which can be scale-like, spatulate, clavate, or teardrop-like. At present, there is no explanation for these very specialised forms of pilosity.

Genus Cardiocondyla Emery (figure 27)

This genus occurs worldwide with 67 species (Bolton, 2012) and possesses several successful tramp species (Seifert, 2003). At present, the Afrotropical fauna consists of 11 described species (Rigato, 2002). Three valid species are known from Kenya of which two are known to be invasive (Heinze *et al.*, 2006) and two further morphospecies were found in the Kakamega Forest. The taxonomic situation for the Afrotropical region is in a relatively good condition, with a revision and keys for the whole region (Bolton, 1982; Rigato, 2002).

Cardiocondyla are often inconspicuous ants because they usually nest subterraneously and live in relatively small colonies of up to a few hundred individuals (Heinze et al., 2006). Most species prefer anthropogenically or naturally disturbed open and arid habitats (Seifert, 2003). Foraging is commonly performed solitarily and most species are omnivorous. One interesting aspect of the biology of the genus is the rare presence of long-living ergatoid males that mate intranidally and usually kill other ergatoid males in order to monopolise matings (Heinze & Hölldobler, 1993; Seifert, 2003; Heinze et al., 2006).

Genus Carebara Westwood (figure 28)

The taxonomy of *Carebara* has seen great improvements on both generic and regional levels during the last decade (Fernández, 2004, 2006, 2010). Of high importance was Fernández' (2004) synonymisation of the former genera *Afroxyidris*, *Oligomyrmex* and *Paedalgus* under *Carebara*. Nonetheless, the taxonomy of the genus in the Afrotropics is to a great extent either outdated or fragmentary. Santschi (1914) and Wheeler (1922) treated parts of *Oligomyrmex* and *Carebara*. Weber (1950) revised the then known members of *Oligomyrmex*, and provided a species key for the major caste. Also, there is a key available for species formerly classified as *Paedalgus* (Bolton & Belshaw, 1993). However, the works of Santschi (1914), Wheeler (1922), and Weber (1950) are very outdated and the whole genus, with 160 species (Bolton, 2012), would benefit highly from an updated revision. We

list ten species and one subspecies of *Carebara* under its recent definition for Kenya, but there are also eight morphospecies and most of them are probably undescribed.

Most species in this genus are small, cryptic, hypogaeic ants that nest in the soil, the leaf litter or in termite mounds. The latter is important since some species seem to be lestobiotic (Bolton & Belshaw, 1993). Some species show an extreme size dimorphism between the tiny worker and the very large queen caste that led to the theory that young queens transport workers to the new nest site to assist with the foundation of a new colony (Arnold, 1916; Wheeler, 1936b). However, on the basis of observations on queens of one species, Lepage & Darlington (1984) and later Robertson and Villet (1989) did not find any evidence for this theory.

Genus Cataulacus Smith (figure 29)

The genus is of Palaeotropical distribution with its main diversity centred in the Afrotropical region where 35 species from the global total of 65 exist (Bolton, 1974a, 2012). Of these, 15 are known from Kenya. Most seem to be restricted to the rainforest habitats in Western Kenya around Kakamega, but this could also be a sampling artefact. The taxonomy of the genus is in a fairly good condition since it was first revised by Bolton (1974a) on a global scale, additional species added later by Snelling (1979) for the Afrotropical region and then Bolton (1982) presented an updated revision with more new species and a species-level key.

Most species of this genus are forest-inhabitants while only a minority live in more open and arid habitats. All nest and forage on trees or in the vegetation and several species are known to be trophobiotic, while one species was observed to prey on termites (Arnold, 1917; Bolton, 1974a). Interestingly, many members of this genus often co-occur with more dominant and aggressive ant species from the genera *Crematogaster* and *Oecophylla* but are usually well-protected by their heavily armoured exterior or dropping-off behaviour (Bolton, 1974a; Yanoviak *et al.*, 2008).

Genus Crematogaster Lund (figure 30)

The ant genus *Crematogaster* is one of the most species-rich and widely distributed genera worldwide, with approximately 470 valid species and 300 subspecies (Bolton, 2012). Despite its cosmopolitan distribution, most species are found in the tropics. More than 130 taxa are scattered across the whole Afrotropical region. The extreme species richness together with the high intraspecific and geographical variability provides serious obstacles for the taxonomic understanding of this genus. Thus, it is not surprising that revisionary treatments are very scarce and have been thoroughly avoided in the past. Some regional faunas have been revised on genus or subgenus level (Buren, 1959; Longino, 2003; Hosoishi & Ogata, 2008, 2009; Blaimer, 2010, 2011), but the Afrotropical *Crematogaster* fauna remains in great need of a taxonomic revision. Therefore, species level identifications of most Kenyan species are comparatively problematic and only possible through comparisons with well identified reference or type material. We list 22 species, 18 subspecies and 12 morphospecies for Kenya, but the "real" number of species is very likely to be lower than their sum of 52.

In tropical regions, most members of this genus are arboreal (Longino, 2003), although a minority of species nest and forage on the ground (Quinet *et al.*, 2009; Hosoishi *et al.*, 2010). *Crematogaster* can be found in a diversity of habitats, such as forests, woodlands, savannahs or shrublands (Blaimer, 2010) and they often play a dominant, aggressive and territorial role within the local ant fauna (Longino, 2003). Concerning their food sources, most *Crematogaster* seem to be highly generalistic and omnivorous (Longino, 2003), although the most important resource for many species is homopteran honeydew.

Genus Cyphoidris Weber (figure 31)

This is a relatively rare and small genus with just four described species, all of which are restricted to tropical Africa (Bolton, 1981a). Only one species, *C. spinosa*, is known from the Kakamega Forest. The taxonomy of *Cyphoidris* was treated in Bolton (1981a). The identification to species level is comparatively easy with the identification key presented by Bolton (1981a).

The biology of these four species is relatively mysterious except that they prefer the leaf litter stratum in Equatorial rainforests.

Genus *Decamorium* Forel (figure 32)

The ant genus *Decamorium* is known only from the Afrotropical zoogeographic region, and is, with just two valid species, relatively species-poor (Bolton, 1976). Only one described species, *Decamorium decem*, is found in Kenya, although we also found one potentially undescribed species from the Kenyan coast. The genus was revised by Bolton (1976) who provided diagnostic information to separate the two then known species.

Both known species seem to be specialised termite predators that nest in rotten wood in the leaf litter (Bolton, 1973a, 1976; Longhurst *et al.*, 1979).

Genus *Dicroaspis* Emery (figure 33)

Dicroaspis is a minute genus endemic to the Afrotropical region. In his revision of the genus Bolton (1981b) recognised only two valid species and suggested that even these might be variations of the same form. A further, unidentified species was found in the Kakamega Forest (Espira, 2001), which represents the only record of *Dicroaspis* in Kenya.

The biology of this genus remains to a great extent unknown, although collection data suggests that these ants live in the leaf litter of rainforests.

Genus Melissotarsus Emery (figure 34)

Melissotarsus is an extremely rarely encountered genus with only four described species distributed in the Afrotropical and Malagasy regions (Bolton, 2012). Two of them are listed for Kenya. The Afrotropical species were revised by Bolton (1982) who also provided a good species identification key.

These ants are special in several ways. They build their nests in healthy wood by tunnelling through the living tissue beneath the surface (Bolton, 1982; Fisher & Robertson, 1999; Belshaw & Bolton, 1994) and are rarely encountered outside of their nests, which could be the main reason for their relative scarcity in museum collections (Bolton, 1982). Also, they live in close association with symbiotic coccids that are kept inside the nest and furthermore, the adults are able to produce silk, which is used to close exit holes or to seal cracks (Fisher & Robertson, 1999).

Genus Meranoplus Smith (figure 35)

This genus contains 81 species (Bolton, 2012) and is distributed throughout the Old World tropics but its main diversity is centred in Australia (Andersen, 2006). Only a few species occur in the Oriental region or in Africa. Of the eight Afrotropical species, most are restricted to Southern Africa, while only two have a wide distribution across Africa and are also found in Kenya (Bolton, 1981b). For the Afrotropical region the taxonomy of the genus is in a good state due to the revision of Bolton (1981b), which includes an effective species identification key.

The African species of this genus nest in the ground, in rotten wood, or under stones (Bolton, 1981b). Foraging is performed primarily on the ground or in the leaf

litter whereas only very few species may additionally climb up trees or shrubs (Bolton, 1981b). Anderson (2006) indicated that the Australian species of this genus are either omnivorous, opportunistically feeding on seeds, or specialised granivores. When disturbed they show a special 'faking-death' behaviour. They retract their antennae into the scrobes, tuck their legs under the promesonotal shield and remain motionless (Hölldobler, 1988).

Genus Messor Forel (figure 36)

The genus is of moderate size with approximately 110 known species (Bolton, 2012), which are distributed across the Holarctic, Afrotropical, and Oriental regions, with its highest diversity found in the Palaearctic region. The Afrotropical region holds a comparatively small proportion of 13 species, of which four occur in Kenya (Bolton, 1982; Ferrer & Collingwood, 1993). The then known species were revised by Bolton (1982), who also provided a key to the medium-sized and large workers. However, the key does not cover all species, since *Messor ferreri* Collingwood was described later from Kenya (Ferrer & Collingwood, 1993).

Messor is a genus of primarily granivorous ants that play an important role in seed dispersal. These ants are commonly encountered in savannahs, grasslands, or even more arid habitats like semi-deserts and deserts (Bolton, 1982).

Genus *Microdaceton* Santschi (figure 37)

Microdaceton is a relatively species-poor genus with only four described species that are endemic to the Afrotropical region (Bolton, 2000, 2012). Of these, two species occur in Kenya (Bolton, 2000; Hita Garcia *et al.*, 2009). The taxonomy of *Microdaceton*, as well as for the whole tribe Dacetini, is in a fairly good condition, since it was well revised in recent decades (Bolton, 1983, 1999, 2000). All African species are easy to identify with the species level key provided by Bolton (2000).

Species of this genus are relatively uncommon dacetine ants that nest in the leaf litter stratum. Apart from this no other information about their biology is known so far.

Genus Monomorium Mayr (figure 38)

Monomorium is a comparatively large and widely distributed genus. Currently it holds a total of 384 valid species (Bolton, 1987, 2012; Heterick, 2006). Bolton (1987) listed 145 species for the Afrotropical region, though the synonymisation of four African species (Heterick, 2006) reduced the species count to 141. Presently, 33 described species are known from Kenya and we also found five potentially undescribed morphospecies. Despite the seemingly well-treated taxonomy of the genus in several parts or zoogeographic regions of the world (e.g. Bolton, 1987; Collingwood & Agosti, 1996; Heterick, 2001, 2006), the genus definition of Monomorium is far from satisfactory (Heterick, 2006). Future taxonomic work at genus-rank level might split up the genus into smaller, better-defined genera. However, under the current genus definition, the species level key from Bolton (1987) allows a proper identification of most Afrotropical and Kenyan species.

Considering the wide distribution and species richness, it is not surprising that *Monomorium* are found in many terrestrial habitats and microhabitats. Astonishingly, very little is known of the natural history of most species (Ettershank, 1966). Feeding habits of most species seem to be generalistic, or more rarely granivorous. Several species are lestobiotic or parasitic and in addition, some species belong to the most successful and broadly distributed ant tramps (Ettershank, 1966; Bolton, 1987).

Genus Myrmicaria Saunders (figure 39)

A total of 32 species of *Myrmicaria* (Bolton, 2012) can be found throughout the Afrotropical, Oriental and Indo-Australian zoogeographical regions, though the largest number occurs in the Afrotropics. The genus is distributed throughout Africa, which holds 22 described species (Santschi, 1925; Bolton, 2012). Two species and four subspecies are listed for Kenya. Arnold (1916) was the first to try to disentangle the taxonomy of this genus and he provided a key to the South African species. Unfortunately, his key is limited to Southern Africa, and surely outdated. Later, Santschi (1925) treated the taxonomy of all African *Myrmicaria* species and he included a diagnosis, lists of known taxa and a species level key for the worker caste, but by today's standards, his revision is certainly outdated and we recommend being cautious with his species key.

In the Afrotropical region these ants seem to prefer open habitats where they can be locally quite abundant. They nest in the soil, and foraging is performed alone or in smaller groups (Levieux, 1983). Based on observations on one species (Levieux, 1983), members of the genus seem to be mostly carnivorous, with a diet consisting of a variety of insects, especially termites and ants and supplemented by homopteran honeydew.

Genus Nesomyrmex Wheeler (figure 40)

Nesomyrmex, formerly a subgenus of the large and almost cosmopolitan Leptothorax, was raised to genus in 2003 (Bolton, 2003) and 51 species can be encountered in the tropics and subtropics of the Neotropical, Malagasy and Afrotropical regions (Bolton, 2012). The latter region holds 25 species (Mbanyana & Robertson, 2008), of which four species are listed for Kenya. The Afrotropical Nesomyrmex species were first revised by Bolton (1982), back then as African members of Leptothorax and later Snelling (1992) described one additional species from Cameroon. Recently, Mbanyana & Robertson (2008) reviewed the genus for South Africa and added 15 new species. For the identification of Kenyan species one should combine the key in Bolton (1982), a later species description in Snelling (1992) and the key to southern African species (Mbanyana & Robertson, 2008).

The biology of the genus is not well studied. Most species prefer arid habitats while a few live in rainforests. Generally, *Nexomyrmex* ants can nest either in the soil, as most South African species do, or in trees (Mbanyana & Robertson, 2008), often in pre-existing cavities. However, the four Kenyan species all seem to be arboreal.

Genus Ocymyrmex Emery (figure 41)

Ocymyrmex is another genus endemic to the Afrotropical region. It is biogeographically restricted to Southern and Eastern Africa whereas it seems to be absent from the forest zones of West and Central Africa and the sub-Saharan Sahelian Zone (Bolton & Marsh, 1989). Currently 37 species are known, most of which live in Southern Africa. Comparatively few species occur in East Africa, such as the five species listed for Kenya (Bolton & Marsh, 1989; Bolton 2012). However, we think that this small species count is mainly due to a sampling artefact since only very few collections were undertaken in the arid regions of the country. The taxonomy is in an excellent condition. Based on the taxonomic revision of Bolton (1981a), the genus was revised again by Bolton & Marsh (1989). The latter publication includes an excellent key to the worker caste. Bolton and Marsh (1989) mention three new species in press by Prins & Roux, but unfortunately, this paper was never published (Bolton, 2012).

This arid-adapted genus lives in dry savannahs or under desert conditions. All species nest in the ground and the colonies, which consist of 200 to 1000 individuals, are situated comparatively deep in the soil (Marsh, 1987; Bolton & Marsh, 1989). They move

remarkably fast in the hottest part of the day (Arnold, 1916), which is surely an adaptation to the arid environment. Furthermore, one South African species was observed to forage individually and to lower their temperature, if necessary, by pausing at shaded spots or by climbing on objects to leave the desert ground for a while (Marsh, 1985). The main food source seems to consist of dead or heat-stressed insects, living termites and seeds (Bolton, 1981a; Marsh, 1986). Interestingly, all species possess ergatoid females that differ morphologically only very little from the workers (Bolton, 1981a). Despite the fact that many females are present in the colony, just one female is inseminated. So, the colony is functionally monogynous and the other, unmated, females have a worker-like behavioural repertoire (Forder & Marsh, 1989).

Genus *Pheidole* Westwood (figure 42)

At present, *Pheidole* is one of the largest ant genera worldwide with approximately 980 described species and 142 subspecies (Longino, 2009; Bolton, 2012). Despite being such a hyper-diverse genus, only very few modern taxonomic revisions exist (*e.g.* Eguchi, 2001; Wilson, 2003; Sarnat, 2008; Longino, 2009; Fischer *et al.*, 2012). Unfortunately, they focus on the New World, the Oriental or Indo-Australian regions, whereas the Afrotropical region remains without any taxonomic treatment. The latter region accounts for a rather modest count of 139 valid *Pheidole* species, subspecies, and varieties. The only revision available is the recent work on the *P. pulchella* species group (Fischer *et al.*, 2012). Species identifications outside this species group are problematic to impracticable and will only be simplified after more revisionary studies. In Kenya we recognize 15 species, three subspecies and 20 morphospecies. The total count of 38 might be higher than necessary since it is hard to assign names from older literature to modern morphospecies without the examination of types.

Pheidole workers are usually dimorphic, with a minor and a major worker caste. The genus is often referred to as generalized foragers and omnivorous ants, but the overall range of behavior and ecology is much more diverse. Many savannah and desert species are specialized seed harvesters (Burge, 2005; Carroll & Janzen, 1973), others can be plant mutualists (Fischer et al., 2003; Letourneau et al., 2004), while some seem to be more predatory (G.F., unpublished data). For many Afrotropical species, however, relatively little is known about their ecology and behaviour (Mertl et al., 2010).

Genus Pristomyrmex Mayr (figure 43)

With 57 recognised species the genus *Pristomyrmex* is of moderate size (Bolton, 2012). They are distributed in the Afrotropical, Malagasy, Oriental, and Indo-Australian regions, but also in smaller areas of the Palaearctic. Nevertheless, most species are found in the Oriental region (Wang, 2003; Zettel, 2006, 2007). Wang (2003) recognised only five African species, of which two occur in Kenya. The genus taxonomy is in a good state since both first Bolton (1981a), on an Afrotropical and later Wang (2003), on a global basis, revised the genus and provided good species keys.

On a global basis, most species of *Pristomyrmex* can be found in rainforests (Wang, 2003), although the Afrotropical representatives seem to be less restricted to this habitat and can be found in a variety of forest types and in more open woodlands (Bolton, 1981a). Their diet is most likely carnivorous and they nest in the soil, the leaf-litter, in rotten wood, or around plant roots (Taylor, 1965b; Bolton, 1981a; Wang, 2003). Interestingly, some species display "faking-death" behaviour if disturbed, and some species are nocturnal.

Genus Rhoptromyrmex Mayr (figure 44)

Rhoptromyrmex is a widely distributed genus occurring in the tropics of the Afrotropical, Oriental, and Indo-Australian regions, though comparatively species-poor with just ten described species (Brown, 1964; Bolton, 1986; Taylor, 1992). Also, it seems to be comparatively scarce and sporadic on a local level (Brown, 1964). Five species occur in the Afrotropical region, distributed across the whole continent and two species are found in Kenya. The taxonomy of the genus was well examined in the past (Brown, 1964; Bolton, 1976, 1986) and a good identification key to all castes is available.

Members of this genus are ground nesting ants, which build their nests in the soil, beneath rocks, or under the bark of rotten logs (Brown, 1964; Bolton, 1986). They are epigaeic, generalistic foragers that gather dead or living arthropods, consume homopteran honeydew and feed on plant nectaries (Brown, 1964). Furthermore, a few species possess workerless, inquiline females, which parasitize other epicageic ants and other unusual nest founding strategies, *e.g.* autoparasitism and colony fission, are also known (Bolton, 1986; Taylor, 1992).

Genus Solenopsis Westwood (figure 45)

Solenopsis is a species-rich and virtually cosmopolitan genus. At present, 183 described species are known, which occur in all tropical and temperate regions worldwide (Bolton, 2012). The main distribution of the genus, however, is situated outside the Afrotropical region, where only 17 species occur (Ettershank, 1966). Ettershank (1966) provided a global species list and diagnosis of the genus, but modern revisions or keys to the Afrotropical species are not available. Only two valid species and one subspecies are listed for Kenya, with an additional morphospecies from Kakamega.

The most famous and better-studied *Solenopsis* species are the larger, epigaeic, and often dominant, species commonly known as "fire ants", but these are restricted to the New World (Ettershank, 1966). The Old World species are small and generally lestobiotic, cryptic or socially parasitic species. The known Kenyan species seem to be mostly subterranean and were only rarely found on the surface. Nests were found within the soil or in abandoned chambers of termite mounds. These observations are well in accordance with Arnold's (1916) notes on *S. punctaticeps*.

Genus Strumigenys Smith (figure 46)

Strumigenys is a very species-rich, worldwide occurring genus mainly distributed in the world tropics and subtropics (Bolton, 2000). The current genus definition includes both, the genus Strumigenys and the former genus Pyramica Roger, which was proposed as junior synonym of Strumigenys some years ago (Baroni Urbani, 2007). This latter work changed Strumigenys into one of the most diverse genera with 831 valid species (Bolton, 2012). There are around 130 species known from the Afrotropical region and at present we list 29 species and seven morphospecies for Kenya. The taxonomy of the whole tribe was exhaustively revised by Bolton (2000) on a global scale. The species level keys for Afrotropical Pyramica and Strumigenys provided in that work, together with Rigato (2006), allow a clear identification of most Kenyan species. Due to the high quality of Bolton's (2000) keys and descriptions, it is also fairly easy to identify the seven morphospecies as tentative new species.

Most *Strumigenys* species are small, cryptic ants that nest and forage in leaf litter, in soil, or in rotten wood, whereas there are far fewer genus members that prefer an arboreal lifestyle. Many species are specialised predators possessing trap-jaw mandibles, and mainly hunt collembolans or other small arthropods (Hölldobler & Wilson, 1990; Bolton, 1999).

Genus Temnothorax Mayr (figure 47)

Temnothorax is an almost worldwide distributed genus and relatively species-rich with around 330 species (Bolton, 2012). Most of them are distributed in the New World and in the Palearctic region, while just 11 species occur in the Afrotropical and Oriental regions (Radschenko, 2004). During most of its history Temnothorax was more or less regarded as either a subgenus or a junior synonym of Leptothorax (see Bolton, 2012 for references), but was redefined by Bolton (2003) and gained the status of a good genus. Only one species, T. cenatus, is known from Kenya (Bolton, 1981a).

Temnothorax species cover a wide range of habitats from cold forests to savannahs and semi-deserts (Radschenko, 2004). Some species are arboreal, whereas others nest in soil, leaf litter, or under stones (Radschenko, 2004). However, the biology of the Afrotropical members of the genus remains to a great extent unknown.

Genus Terataner Emery (figure 48)

Terataner is a small genus with only 12 described species, restricted to the Afrotropical and Malagasy regions. A species list can be found in Bolton (1981a) who revised the six species occurring in the Afrotropical region and provided a key to the worker caste. Bolton (1981a) and later Alpert (1992) separated the African species into two groups. One comprises the four West African species and the other includes one East African and one South African species. The latter group is, with a few valid and numerous undescribed species, much more strongly represented in the Malagasy region. In Kenya the only known species is *T. bottegoi*, which seems to be restricted to the dry forests of the Kenyan coast.

The split of the genus into two groups is not only based on biogeography, but also on differences in nesting behaviour. While the West African species all nest in rotten parts of standing trees, generally at considerable height above ground, the East African, South African, and Malagasy species all nest near the ground and live in preformed plant cavities (Bolton, 1981a; Alpert, 1992). These cavities can be dead branches or twigs on the ground or in bushes. Most *Terataner* are predators of other arthropods, their larvae and often of other ants or termites (Alpert, 1992).

Genus Tetramorium Mayr (figure 49)

The genus *Tetramorium* is distributed worldwide, and with 465 valid species is comparatively diverse (Bolton, 2012). The Afrotropical region holds the largest species number currently with more than 220 described species (Bolton, 1976; Bolton, 1980; Hita Garcia *et al.*, 2010a, 2010b, 2010c). At present, Kenya has a total of 41 described species and 20 morphospecies and the genus is by far the most species-rich for the country. On the basis of Bolton's (1980) revision and the examination of most type material, it was possible to reveal that all encountered morphospecies represent undescribed forms. Some were recently described (Hita Garcia *et al.*, 2010a, 2010b, 2010c) and the remainder will be treated in future publications.

Tetramorium is often one of or the most species-rich genus in Afrotropical ant communities, although it is not necessarily the most abundant. Members of this genus can be found in a wide range of habitats from humid rainforests to arid savannahs and deserts and in different strata from the ground and leaf litter layer to the high forest canopy (Bolton, 1980). Most species seem to be predaceous, although some, such as the Kenyan savannah species *T. rothschildi*, are known to be granivorous.

SUBFAMILY PONERINAE

Genus Anochetus Mayr (figure 50)

The genus *Anochetus* is widely distributed throughout the tropics and subtropics around the globe (Brown, 1978) and at present comprises 95 valid species (Bolton, 2012). The Afrotropical region holds 24 species of *Anochetus* (Robertson, 2000), of which nine are listed for Kenya, with two unidentifiable morphospecies from Kakamega and Arabuko Sokoke. The taxonomy of the genus was revised by Brown (1978), who also provided a species-level key.

The members of this genus are comparatively small ponerines living in small colonies with less than 100 workers, which prefer leaf-litter, rotten twigs or logs, crevices in bark, or small excavations in the soil as nesting sites (Brown, 1978). Most *Anochetus* species are forest inhabitants but several species are highly adapted to arid environments. The whole genus is surely predaceous, and their hunting strategy was described by Brown (1978) as waiting-and-ambush tactics to secure the prey with their trap-jaw-mandibles. Interestingly, Brown (1978) also mentioned the ability of *Anochetus* to "jump" backwards by snapping their mandibular apices against larger, smooth objects.

Genus Centromyrmex Mayr (figure 51)

The genus *Centromyrmex* is of pantropical distribution, although, it is most diverse in the Afrotropical region, which has ten species out of the 15 worldwide (Bolton & Fisher, 2008b). Nevertheless, only one species, *C. sellaris*, was found in Kenya so far (Hita Garcia *et al.*, 2009). The taxonomy of the genus is in a good condition due to a recent revision by Bolton & Fisher (2008b), who also provided a new species identification key.

The members of this small genus all appear to be highly specialised, obligate termite predators (Kempf, 1967; Dejean & Fénéron, 1999; Bolton & Fisher, 2008b). The specialisation towards this hypogaeic lifestyle, often in termitaries in close proximity to their prey, is clearly observable in their morphology. They possess a blind worker caste and the middle and hid legs are modified for digging with sclerotised, stout spiniform traction setae on the mesotibiae, meso- and metabasitarsi.

Genus Hypoponera Santschi (figure 52)

Hypoponera is distributed worldwide, although it reaches its highest diversity in the tropics. Currently, a total of 142 valid species is listed by Bolton (2012). Recently, Bolton and Fisher (2011) revised the taxonomy of the genus for the West Palaearctic and Afrotropical regions, which was in a state of utter confusion and they listed 56 species for the Afrotropical region. All the 15 Kenyan species are easily recognisable on the basis of the latter study. Most species seem to be restricted to the Kakamega Forest and its surroundings, but this could be due to a sampling artefact.

Although *Hypoponera* is a species rich and common genus in most of the Afrotropical region, little is known about its biology. Species nest and forage in leaf litter, in rotten wood, or in soil (Bolton & Fisher, 2011) and seem to be predators of other arthropods, although there is only limited evidence for this (Levieux, 1983). However, stable isotope data from several *Hypoponera* species occurring in the Kakamega Forest seem to support this assumption (G.F., unpublished data).

Genus Leptogenys Roger (figure 53)

Leptogenys has 216 species (Bolton, 2012) distributed throughout the world tropics and, with 56 valid species, is relatively species-rich in the Afrotropical region (Arnold, 1915, 1922;

Bernard, 1953; Bolton, 1975a). For Kenya we list just six species and three morphospecies. Most *Leptogenys* are nocturnal and thus are often underrepresented in samples (Belshaw & Bolton, 1994). As a consequence, the real number of Kenyan species might very well be much higher. Bolton (1975a) revised the Afrotropical species and provided a species-level key.

These ponerines usually nest in leaf litter, in the ground, in rotten wood, or sometimes in the vegetation (Bolton, 1973a). Bolton (1973a) mentioned that *Leptogenys* are predatory ants, which mainly hunt termites or isopods. As mentioned above, many species are nocturnal and therefore often difficult to collect or observe.

Genus *Odontomachus* Latreille (figure 54)

The genus *Odontomachus* mainly occurs in tropical and subtropical areas but some species can also be found in temperate zones or even in semi-desert areas (Brown, 1976). Sixty-six species are known (Bolton, 2012) that are equally distributed in the New and the Old World, but surprisingly, only two of them occur in the Afrotropical region. Both species are also present in Kenya and they can be easily distinguished with the species key in Brown (1976).

Species of *Odontomachus* are large, often conspicuous ants that are mainly predaceous (Brown, 1976; Fisher & Smith, 2008). Like *Anochetus*, they are trap-jaw ants and can also use these specialised mandibles to jump away if they feel disturbed (Brown, 1976). They hunt other arthropods, often termites, but a few also tend hemipterans. They generally nest in the soil, the leaf litter, or in rotten logs while few species live arboreally (Brown, 1976).

Genus Pachycondyla Smith (figure 55)

Pachycondyla is a cosmopolitan genus and, with around 250 species, is comparatively species-rich (Bolton, 2012). The Afrotropical region holds approximately 50 described species (Robertson, 2000) and 17 species, six subspecies and three unidentifiable forms are known from Kenya. Despite the high species richness, good availability of material in museum collections, the conspicuous morphology and behaviour, the African Pachycondyla have never been fully or partly revised. Studies with diagnostic data or identification keys are not available causing the identification to species level to be highly problematic. Also, Pachycondyla under its current definition represents a morphologically extremely variable genus with many former genera listed as junior synonyms (Bolton, 2012). Unpublished molecular evidence indicates that it is not a natural, monophyletic group (Schmidt, 2009) and future taxonomic treatments will very likely split Pachycondyla into several smaller and better defined genera.

Most *Pachycondyla* species live in the ground or the leaf litter while some are arboreal (Bolton, 1973a). All species seem to be predacious, often highly specialised (Hölldobler & Wilson, 1990). They mainly hunt alone or in small groups, but especially species, which are specialised to hunt social insects, conduct group raids.

Genus *Phrynoponera* Wheeler (figure 56)

Phrynoponera is a small ponerine genus with just five known species, which are all endemic to the Afrotropical region (Bolton, 2012). Two species are known from Kenya (Bolton & Fisher, 2008a; Hita Garcia *et al.*, 2009), one from the Kakamega Forest in Western Kenya and one from the dry forests at the coast. Wheeler (1922) reviewed the genus, but recently Bolton & Fisher (2008a) provided the first complete taxonomic revision of the known species with a good identification key to the worker caste.

Members of this genus can be mainly found in forested areas and most seem to nest in or under rotten wood, in compacted soil, or in termitaries (Bolton & Fisher, 2008a). Although

common on a local scale, these ants are rarely abundant in litter samples (Belshaw & Bolton, 1994; Bolton & Fisher, 2008a). Feeding behaviour is to a great extent unknown, but some species might be termitophagous to an unknown extent (Bolton & Fisher, 2008a).

Genus Platythyrea Roger (figure 57)

Platythyrea is a ponerine genus with a wide distribution range found in tropical and subtropical areas around the world. At present, a total of 38 described species is known (Bolton, 2012). One third of these occur in the Afrotropical region and five species are listed for Kenya. The taxonomy is in a comparatively good condition. Brown (1975) revised the genus on a worldwide base and provided a list of the Afrotropical species and a key to the worker caste.

One of the three Kenyan species, *P. modesta*, is comparatively well-studied for an African ant species. It lives in polygynous colonies with approximately 50 workers and the nests are placed in pre-existing cavities in the bark or in dead branches of trees, or in termitaries of *Cubitermes* at the base of trees (Djieto-Lordon *et al.*, 2001). This species is predaceous, generally hunting solitarily for insects like termites or grasshoppers and single workers are able to catch considerably large prey (Djieto-Lordon *et al.*, 2001). Other species of *Platythyrea* nest in hollow twigs, rotten wood, in termitaries, or in the ground (Brown, 1975).

Genus Plectroctena Smith (figure 58)

With 16 species this genus is comparatively small and is restricted to the Afrotropical region (Bolton, 2012). Most are distributed in the rainforests of West and Central Africa (Bolton, 1974b) and three species occur in Kenya. The taxonomy is in an excellent condition due to several revisions and additional species descriptions published in the last decades (Bolton, 1974b; Bolton *et al.*, 1979; Villet *et al.*, 1999; Bolton & Brown, 2002; Fisher, 2006). Especially the revision of the genus by Bolton and Brown (2002) provides good species identification tools, although one has to consider the later described species by Fisher (2006).

Plectroctena are often cryptic or hypogaeic ants that nest in the earth or in rotten logs (Arnold, 1915) and are known to be specialised predators of millipede adults and eggs (Bolton, 1974b; Levieux, 1972). Some species complement their food with beetles or other soft-bodied arthropods (Arnold, 1915).

Genus Psalidomyrmex Andre (figure 59)

The genus *Psalidomyrmex* is restricted to the wet forest zones of tropical Africa and with only six described species is very species-poor (Bolton, 1975b). Only one species, *P. procerus*, is known from Kenya. The taxonomy is in a superb condition. A revision of the whole genus, with a key to the workers can be found in Bolton (1975b) and additionally, an updated list of species and a key to workers was published by Bolton & Brown (2002).

Species of *Psalidomyrmex* nest in rotten wood, beneath logs, or directly in the ground and hunting is generally performed solitarily (Bolton, 1975b). All species seem to be specialised predators of earthworms up to a length of 10 cm (Dejean *et al.*, 1999).

SUBFAMILY PROCERATIINAE

Genus Discothyrea Roger (figure 60)

The genus *Discothyrea* occurs in the tropics and subtropics around the world and 32 valid species are known (Bolton, 2012). Seven of these are found in the Afrotropics (Brown,

1958a), although there is a considerable number of unidentifiable and possibly undescribed, species in several museum collections. The taxonomy of the genus is in an awful condition. No modern revision or species identification key exists, and in his discussion of the African species Brown (1958a) questioned the species status of several species. Consequently, this small genus would highly benefit from a modern taxonomic treatment that considers the difficult species boundaries mentioned by Brown (1958a). We recognise two valid species and four morphospecies from Kenya.

The members of this genus are all small, relatively cryptic ants that nest preferably in rotten wood, in leaf litter, or under stones (Brown, 1958a; Bolton, 1973a). Brown (1958a) first mentioned the possibility that they could be specialised predators of arthropod eggs since the closely related genus *Proceratium* shows such a trophic specialisation, and was able to find evidence for his theory on the basis of observations of an Australian *Discothyrea* species (Brown, 1958b). Most studied species prefer spider eggs, although one species of *Discothyrea* was found in the nests of other ants (Brown, 1980).

Genus *Probolomyrmex* Mayr (figure 61)

The genus *Probolomyrmex* is of pantropical distribution and is generally very rare as pointed out by several authors (Taylor, 1965a; Agosti, 1994; O'Keefe & Agosti, 1997; Ito, 1998; Fisher, 2007). Fisher (2007) reported the collection of just 25 specimens from nine localities despite the intensive use of several collecting methods with thousands of sampling events in most of Madagascar, and we confirm this with similar experiences from my own studies in Western Kenya. This scarcity of material was already a challenge for the first global taxonomic revision that dealt with just 57 specimens belonging to nine species (Taylor, 1965a). Since Taylor's (1965a) revision further new species have been described (*e.g.* Agosti, 1994; O'Keefe & Agosti, 1997; Eguchi *et al.*, 2006; Fisher, 2007; Bolton, 2012), but none from any African locality. The current global species count is 20 and three of these occur, patchily distributed, in Sub-Saharan Africa (Taylor, 1965a). One species, *P. guineensis*, was recently found in the Kakamega Forest (Hita Garcia *et al.*, 2009).

Ants of this cryptic genus usually appear to nest in litter or in rotten wood, but most of its biology is still unknown. However, one Asian species seems to be a specialised predator of millipedes (Ito, 1998), though it remains unclear if the other genus members prefer the same diet.

Genus *Proceratium* Roger (figure 62)

Proceratium is a genus of rarely sampled ants that are irregularly distributed in all zoogeographical regions (Baroni Urbani & De Andrade, 2003). Despite its rarity in collections, there are 78 recognised species worldwide, of which just six are found in the Afrotropical region (Baroni Urbani & De Andrade, 2003; Bolton, 2012). The endemic P. toschii is the only described species found in Kenya (Baroni Urbani & de Andrade, 2003), although there are two additional unidentified morphospecies from the Kakamega Forest and Arabuko Sokoke. The taxonomy of the genus is in a satisfactory state because it was monographed by Baroni Urbani & De Andrade (2003) on a global basis. They provided a key to the Afrotropical species, which works very well.

Most *Proceratium* nest in rotten wood, the ground, under stones, or in trees and colonies appear to be comparatively small with usually less than 200 individuals (Brown, 1974; Baroni Urbani & de Andrade, 2003). Their diet seems to be fairly similar to the one of *Discothyrea* since both are specialised predators of arthropod's eggs, mostly spider eggs (Brown, 1958b, 1980).

SUBFAMILY PSEUDOMYRMECINAE

Genus Tetraponera Smith (figure 63)

Approximately 130 species of *Tetraponera* are known (Bolton, 2012), distributed in the tropical and subtropical regions of the Old World (Ward, 1990). Up to forty of them occur in the Afrotropical region and we list eight species and two subspecies from Kenya. We also examined two morphospecies sampled in the Kakamega Forest, which are most likely undescribed (P.S. Ward, personal communication). In the generic revision of Ward (1990) a species list is provided. In Ward (2006) five species groups for the Afrotropical species were established and one of these was revised to species level. However, species-level revisions for the other groups are not available yet.

Tetraponera occurs in both moist forests and more arid or semi-arid environments (Ward, 2006). All species are arboreal and live either in dead twigs or branches, in insect-bored cavities, or domatia of living plants (Ward, 1991). If the latter is the case, then they life in close association with these plants, which they protect against herbivores (Ward, 1991).

ACKNOWLEDGMENTS

We would like to dedicate this study to the late Roy R. Snelling. He started inventory projects in Kakamega, Laikipia, and Arabuko Sokoke and built up a good reference collection of Kenyan ants in the Natural History Museum of Los Angeles County. Sadly though, he passed away in 2008 before being able to finish any of his Kenyan projects. Fortunately, F.H.G. started to cooperate with Roy in 2006 since our own sampling project generated a large number of specimens, and Roy provided taxonomic expertise and general help. His work was a great foundation four our own studies in the country. In addition, we thank Brian L. Fisher from the California Academy of Sciences for his support with the Kenya remote curation on AntWeb, but also for his permission to use AntWeb images for the illustrations of all the genera listed in this study. Our special thanks go to Joseph Mugambi, Musombi Kibberenge, and Dr. Charles Warui from the National Museums of Kenya in Nairobi, Kenya, since they were always extremely helpful and provided permits, material and other logistic infrastructure. Also, we want to thank the Kenya Wildlife Service and Kenya Forestry Service for granting collection permits and access to their protected areas.

REFERENCES

- Agosti, D. (1994). A revision of the South American species of the ant genus *Probolomyrmex* (Hymenoptera: Formicidae). *Journal of the New York Entomological Society* **102**: 429–434.
- Alpert, G. (1992). Observations on the genus *Terataner* in Madagascar (Hymenoptera: Formicidae). *Psyche* **99**: 117–127.
- Andersen, A.N. (2006). A systematic overview of Australian species of the myrmicine ant genus *Meranoplus* F. Smith, 1853 (Hymenoptera: Formicidae). *Myrmecologische Nachrichten* 8: 157–170.
- Arnold, G. (1915). A monograph of the Formicidae of South Africa. Part I. Ponerinae, Dorylinae. *Annals of the South African Museum* 14: 1–159.
- Arnold, G. (1916). A monograph of the Formicidae of South Africa. Part II. Ponerinae, Dorylinae. *Annals of the South African Museum* 14: 159–270.

- Arnold, G. (1917). A monograph of the Formicidae of South Africa. Part III. Myrmicinae. *Annals of the South African Museum* **14**: 271–402.
- Arnold, G. (1922). A monograph of the Formicidae of South Africa. Part V. *Annals of the South African Museum* **14**: 579–674.
- Arnold, G. (1953). Notes on a female *Dorylus (Anomma) nigricans* III. taken with workers. *Journal of the Entomological Society of Southern Africa* **16**: 141–142.
- Arnold, G. (1954). New Formicidae from Kenya and Uganda. *Annales du Musée Royal du Congo Belge (N.S. in quarto) Zoologie* 1: 291–295.
- Arnold, G. (1955). New species of African Hymenoptera. No. 11. *Occasional Papers of the National Museum of Southern Rhodesia* **2**: 733–762.
- Baroni Urbani, C. (1975). Primi reperti del genere *Calyptomyrmex* Emery nel subcontinente Indiano. Hymenoptera: Fam. Formicidae. *Entomologica Basiliensia* 1: 395–411.
- Baroni Urbani, C. (1977). Materiali per una revisione della sottofamiglia Leptanillinae Emery (Hymenoptera: Formicidae). *Entomologica Basiliensia* **2**: 427–488.
- Baroni Urbani, C. & M.L. De Andrade (2003). The ant genus *Proceratium* in the extant and fossil record (Hymenoptera: Formicidae). *Museo Regionale di Scienze Naturali, Monografie* **36**: 1–480.
- Baroni Urbani, C. & M.L. De Andrade (2007). The ant tribe Dacetini: limits and constituent genera, with descriptions of new species (Hymenoptera, Formicidae). *Annali del Museo Civico di Storia Naturale "Giacomo Doria"* **99**: 1–191.
- Belshaw, R. & B. Bolton (1994). A survey of the leaf liter ant fauna in Ghana, West Africa (Hymenoptera: Formicidae). *Journal of Hymenoptera Research* **3**: 5–16.
- Berghoff, S.M., A., Weissflog, K.E., Linsenmair, R. Hashim, & U. Maschwitz (2002). Foraging of a hypogaeic army ant: a long neglected majority. *Insectes Sociaux* 49: 133-141.
- Bernard, F. (1953). La reserve naturelle integrale du Mt. Nimba. XI. Hymenopteres Formicidae. *Memoires de l'Institut Français d'Afrique Noire* 19: 165–270.
- Blaimer, B.B. (2010). Taxonomy and natural history of the *Crematogaster (Decacrema*)–group (Hymenoptera: Formicidae) in Madagascar. *Zootaxa* **2714**: 1–39.
- Blaimer, B.B. (2011). Untangling complex morphological variation: taxonomic revision of the subgenus *Crematogaster* (*Oxygyne*) in Madagascar, with insight into the evolution and biogeography of this enigmatic ant clade (Hymenoptera: Formicidae). *Systematic Entomology* **37**: 240–260.
- Bolton, B. (1973a). The ant genera of West Africa: A synonymic synopsis with keys (Hymenoptera: Formicidae). *Bulletin of the British Museum (Natural History) Entomology* **27**: 317–368.
- Bolton, B. (1973b). The ant genus *Polyrhachis* F. Smith in the Ethiopian region (Hymenoptera: Formicidae). *Bulletin of the British Museum (Natural History) Entomology* **28**: 283–369.
- Bolton, B. (1974a). A revision of the Palaeotropical arboreal ant genus *Cataulacus* F. Smith (Hymenoptera: Formicidae). *Bulletin of the British Museum (Natural History) Entomology* **30**: 1–105.
- Bolton, B. (1974b). A revision of the ponerine ant genus *Plectroctena* F. Smith (Hymenoptera: Formicidae). *Bulletin of the British Museum (Natural History) Entomology* **30**: 309–338.
- Bolton, B. (1975a). A revision of the ant genus *Leptogenys* Roger (Hymenoptera: Formicidae) in the Ethiopian region. *Bulletin of the British Museum (Natural History) Entomology* **31**: 237–305.
- Bolton, B. (1975b). A revision of the African ponerine ant genus Psalidomyrmex Andre

- (Hymenoptera: Formicidae). *Bulletin of the British Museum (Natural History) Entomology* **32**: 1–16.
- Bolton, B. (1976). The ant tribe Tetramoriini (Hymenoptera: Formicidae). Constituent genera, review of smaller genera and revision of *Triglyphothrix* Forel. *Bulletin of the British Museum (Natural History) Entomology* **34**: 281–379.
- Bolton, B. (1980). The ant tribe Tetramoriini (Hymenoptera: Formicidae). The genus *Tetramorium* Mayr in the Ethiopian zoogeographical region. *Bulletin of the British Museum (Natural History) Entomology* **40**: 193–384.
- Bolton, B. (1981a). A revision of six minor genera of Myrmicinae (Hymenoptera: Formicidae) in the Ethiopian zoogeographical region. *Bulletin of the British Museum (Natural History) Entomology* **43**: 245–307.
- Bolton, B. (1981b). A revision of the ant genera *Meranoplus* F. Smith, *Dicroaspis* Emery and *Calyptomyrmex* Emery (Hymenoptera: Formicidae) in the Ethiopian zoogeographic region. *Bulletin of the British Museum (Natural History) Entomology* **42**: 43–81.
- Bolton, B. (1982). Afrotropical species of the myrmicine ant genera *Cardiocondyla*, *Leptothorax*, *Melissotarsus*, *Messor* and *Catalaucus* (Formicidae). *Bulletin of the British Museum (Natural History) Entomology* **45**: 307–370.
- Bolton, B. (1983). The Afrotropical dacetine ants (Formicidae). *Bulletin of the British Museum (Natural History) Entomology* **46**: 267–416.
- Bolton, B. (1985). The ant genus *Triglyphothrix* Forel a synonym of *Tetramorium* Mayr. (Hymenoptera: Formicidae). *Journal of Natural History* **19**: 243–248.
- Bolton, B. (1986). A taxonomic and biological review of the tetramoriine ant genus *Rhoptromyrmex* (Hymenoptera: Formicidae). *Systematic Entomology* 11: 1–17.
- Bolton, B. (1987). A review of the *Solenopsis* genus–group and revision of Afrotropical *Monomorium* Mayr (Hymenoptera: Formicidae). *Bulletin of the British Museum (Natural History) Entomology* **54**: 263–452.
- Bolton, B. (1990). The higher classification of the ant subfamily Leptanillinae (Hymenoptera: Formicidae). *Systematic Entomology* **15**: 267–282.
- Bolton, B. (1995). A new general catalogue of the ants of the world. Harvard University Press, Cambridge.
- Bolton, B. (1999). Ant genera of the tribe Dacetonini (Hymenoptera: Formicidae). *Journal of Natural History* **33**: 1639–1689.
- Bolton, B. (2000). The ant tribe Dacetini. *Memoirs of the American Entomological Institute* **65**: 1–1028.
- Bolton, B. (2003). Synopsis and classification of Formicidae. *Memoirs of the American Entomological Institute* **71**: 1–370.
- Bolton, B. (2007). Taxonomy of the dolichoderine ant genus *Technomyrmex* Mayr (Hymenoptera: Formicidae) based on the worker caste. *Contributions of the American Entomological Institute* **35**: 1–149.
- Bolton, B. (2012). AntCat: An online catalog of ants of the world. http://antcat.org, version 1 January 2012 [accessed 4 April 2012].
- Bolton, B. & R. Belshaw (1993). Taxonomy and biology of the supposedly lestobiotic ant genus *Paedalgus* (Hym.: Formicidae). *Systematic Entomology* **18**: 181–189.
- Bolton, B. & W.L. Brown (2002). *Loboponera* gen. n. and a review of the Afrotropical *Plectroctena* genus group (Hymenoptera: Formicidae). *Bulletin of the British Museum* (*Natural History*) *Entomology* **71**: 1–18.
- Bolton, B. & B.L. Fisher (2008a). The Afrotropical ponerine ant genus *Phrynoponera* Wheeler (Hymenoptera: Formicidae). *Zootaxa* **1892**: 35-52.
- Bolton, B. & B.L. Fisher (2008b). Afrotropical ants of the ponerine genera Centromyrmex

- Mayr, *Promyopias* Santschi gen. rev. and *Feroponera* gen. n., with a revised key to genera of African Ponerinae (Hymenoptera: Formicidae). *Zootaxa* **1929**: 1–37.
- Bolton, B. & B.L. Fisher (2011). Taxonomy of Afrotropical and West Palaearctic ants of the ponerine genus *Hypoponera* Santschi (Hymenoptera: Formicidae). *Zootaxa* **2843**: 1–118.
- Bolton, B. & B.L. Fisher (2012). Taxonomy of the cerapachyine ant genera *Simopone* Forel, *Vicinopone* gen. n. and *Tanipone* gen. n. (Hymenoptera: Formicidae). *Zootaxa* **3283**: 1–101.
- Bolton, B., W.H. Gotwald, & J.M. Leroux (1979). A new West African ant of the genus *Plectroctena* with ecological notes (Hymenoptera: Formicidae). *Annales de l'Université d'Abidjan Série E (Écologie)* 9: 371–381.
- Bolton, B. & A.C. Marsh (1989). The Afrotropical thermophilic ant genus *Ocymyrmex* (Hymenoptera: Formicidae). *Journal of Natural History* **23**: 1267–1308.
- Brown, W. L. (1950). Preliminary descriptions of seven new species of the dacetine ant genus *Smithistruma* Brown. *Transactions of the American Entomological Society* (*Philadelphia*) **76**: 37–45.
- Brown, W.L. (1952). Revision of the ant genus *Serrastruma*. *Bulletin of the Museum of Comparative Zoology* **107**: 67–86.
- Brown, W.L. (1954). The ant genus *Strumigenys* Fred. Smith in the Ethiopian and Malagasy regions. *Bulletin of the Museum of Comparative Zoology at Harvard College* 112: 1–34.
- Brown, W.L. (1958a). Contributions toward a reclassification of the Formicidae. II. Tribe Ectatommini (Hymenoptera). *Bulletin of the Museum of Comparative Zoology* **118**: 173–362.
- Brown, W.L. (1958b). Predation of arthropod eggs by the ant genera *Proceratium* and *Discothyrea*. *Psyche* **64**: 115.
- Brown, W.L. (1960). Contributions toward a reclassification of the Formicidae. III. Tribe Amblyoponini (Hymenoptera). *Bulletin of the Museum of Comparative Zoology* **122**: 143–230.
- Brown, W.L. (1964). Genus *Rhoptromyrmex*, revision of, and key to species. *Pilot Register of Zoology (Cornell University)* 11: 1–2.
- Brown, W.L. (1974). A remarkable new island isolate in the genus *Proceratium* (Hymenoptera: Formicidae). *Psyche* **81**: 70–83.
- Brown, W.L. (1975). Contributions toward a reclassification of the Formicidae. V. Ponerinae, tribes Platythyreini, Cerapachyini, Cylindromyrmecini, Acanthostichini, and Aenictogitini. *Search Agriculture Entomology (Ithaca)* 5: 1–115.
- Brown, W.L. (1976). Contributions toward a reclassification of the Formicidae. Part VI. Ponerinae, tribe Ponerini, subtribe Odontomachiti. Section A. Introduction, subtribal characters. Genus *Odontomachus. Studia Entomologica* **19**: 67–171.
- Brown, W.L. (1978). Contributions toward a reclassification of the Formicidae. Part VI. Ponerinae, tribe Ponerini, subtribe Odontomachiti. Section B. Genus *Anochetus* and bibliography. *Studia Entomologica* **20**: 549–638.
- Brown, W.L. (1980). A remarkable new species of *Proceratium*, with dietary and other notes on the genus (Hymenoptera: Formicidae). *Psyche* **86**: 337–346.
- Brown, W.L. (2000). Diversity of ants. In D. Agosti, J. Majer, L.E. Alonso & T.R. Schultz (eds.), *Ants: Standard Methods for Measuring and Monitoring Biodiversity*. Smithsonian Institution Press, Washington. Pp. 45–79.
- Buren, W.F. (1959). A review of the species of *Crematogaster*, sensu stricto, in North America (Hymenoptera: Formicidae). Part I. *Journal of the New York Entomological Society* **66**: 119–134.
- Burge, D.O. (2005). Taxonomy, biology, and distribution of seed harvesting ants in the *Pheidole californica* complex (Hymenoptera: Formicidae). *Journal of Hymenoptera Research* 14: 137–150.
- Burgess, N.D., G.P. Clarke & W.A. Rodgers (1998). Coastal forests of eastern Africa:

- status, endemism patterns and their potential causes. *Biological Journal of the Linnean Society* **64**: 337–367.
- Burgess, N.D. & D.A. Clark (2000). *Coastal forests of Eastern Africa*. IUCN, Gland, Switzerland, and Cambridge, United Kingdom.
- Buschinger, A., C. Peeters & R.H. Crozier (1990). Life-pattern studies on an Australian *Sphinctomyrmex* (Formicidae: Ponerinae: Cerapachyini): functional polygyny, brood periodicity and raiding behavior. *Psyche* **96**: 287–300.
- Campione, B.M., J.A. Novak & W.H. Gotwald (1983). Taxonomy and morphology of the West African army ant *Aenictus asantei* n. sp. (Hymenoptera: Formicidae). *Annals of the Entomological Society of America* **76**: 873–883.
- Carrol, C.R. & D.H. Janzen (1973). Ecology of foraging ants. *Annual Review of Ecology and Systematics* **4**: 231–257.
- Collingwood, C.A. & D. Agosti (1996). Formicidae (Insecta: Hymenoptera) of Saudi Arabia (part 2). *Fauna of Saudi Arabia* **15**: 300–385.
- Consani, M. (1851). Formiche dell'Africa Orientale I. *Bollettino dell'Istituto di Entomologia della Università degli Studi di Bologna* **18**: 167–172.
- Darlington, J.P.E.C. (1985). Attacks by doryline ants and termite nest defenses (Hymenoptera: Formicidae; Isoptera: Termitidae). *Sociobiology* 11: 189–200.
- Dejean, A. & R. Fénéron (1999). Predatory behaviour in the ponerine ant, *Centromyrmex bequaerti*: a case of termitolesty. *Behavioural Processes* **47**: 125–133.
- Dejean, A., B. Schatz, J. Orivel & G. Beugnon (1999). Prey capture behavior of *Psalidomyrmex* procerus (Formicidae: Ponerinae), a specialist predator of earthworms (Annelida). *Sociobiology* **34**: 545–550.
- Delabie, J.H.C. & F. Blard (2002). The Tramp Ant *Hypoponera punctatissima* (Roger) (Hymenoptera: Formicidae: Ponerinae): New Records from the Southern Hemisphere. *Neotropical Entomology* **31**: 149–151.
- Djieto-Lordon, C., J. Orivel & A. Dejean (2001). Consuming large prey on the spot: the case of the arboreal foraging ponerine ant *Platythyrea modesta* (Hymenoptera, Formicidae). *Insectes Sociaux* **48**: 324–326.
- Eguchi, K. (2001). A revision of the Bornean species of the ant genus *Pheidole* (Insecta: Hymenoptera: Formicidae: Myrmicinae). *Tropics Monograph Series* **2**: 1–154.
- Eguchi, K., M. Yoshimura & S. Yamane (2006). The Oriental species of the ant genus *Probolomyrmex* (Insecta: Hymenoptera: Formicidae: Proceratiinae). *Zootaxa* **1376**: 1–35.
- Emery, C. (1896a). Formiche raccolte dal Cap. V. Bottego nella regione dei Somali. *Annali del Museo Civico di Storia Naturale* **37**: 153–160.
- Emery, C. (1896b). Studi sulle formiche della fauna neotropica. XVII-XXV. *Bullettino della Società Entomologica Italiana* **28**: 33–107.
- Emery, C. (1899). Fourmis d'Afrique. *Annales de la Société entomologique de Belgique* **43**: 459-504.
- Emery, C. (1901). Note sulle doriline. *Bollettino della Societa Entomologica Italiana* 33: 43–56.
- Emery, C. (1910). Hymenoptera. Fam. Formicidae. Subfam. Dorylinae. *Genera Insectorum* **102**: 1–34.
- Emery, C. (1925a). I *Camponotus (Myrmentoma*) paleartici del gruppo lateralis. *Rendiconto delle Sessioni della R. Accademia delle Scienze dell'Istituto di Bologna* **29**: 62–72.
- Emery, C. (1925b). Hymenoptera, Fam. Formicidae, subfam. Formicinae. *Genera Insectorum* **183**: 1–302.
- Espira, A. (2001). *Variations in the Ground Ant Communities of Kakamega Forest, Western Kenya: Potential Indicators of Forest Disturbance*. University of Oxford, Oxford.
- Ettershank, G. (1966). A generic revision of the world Myrmicinae related to Solenopsis and

- Pheidologeton (Hymenoptera: Formicidae). Australian Journal of Zoology 14: 73-171.
- Fernández, F. (2003). Revision of the myrmicine ants of the *Adelomyrmex* genus-group (Hymenoptera, Formicidae). *Zootaxa* **361**: 1–52.
- Fernández, F. (2004). The American species of the myrmicine ant genus *Carebara* Westwood (Hymenoptera: Formicidae). *Caldasia* **26**: 191–238.
- Fernández, F. (2006). A new species of *Carebara* Westwood (Hymenoptera: Formicidae) and taxonomic notes on the genus. *Revista Colombiana de Entomología* **32**: 97–99.
- Fernández, F. (2010). A new species of *Carebara* from the Philippines with notes and comments on the systematics of the Carebara genus group (Hymenoptera: Formicidae: Myrmicinae). *Caldasia* **32**: 191–203.
- Ferrer, J. & C. A. Collingwood (1993). New species of *Cossyphodinus* from Africa (Coleoptera, Tenebrionidae) and description of the host ant *Messor ferreri* sp. nov. (Hymenoptera, Formicidae). *Entomofauna* 14: 221–232.
- Fischer, G., F. Hita Garcia & M.K. Peters (2012). Taxonomy of the ant genus *Pheidole* Westwood (Hymenoptera: Formicidae) in the Afrotropical zoogeographic region: definition of species groups and systematic revision of the *Pheidole pulchella* group. *Zootaxa* 3232: 1–43.
- Fischer, R.C., W. Wanek, A. Richter & V. Mayer (2003). Do ants feed plants? A 15N labelling study of nitrogen fluxes from ants to plants in the mutualism of *Pheidole* and *Piper. Journal of Ecology* **91**: 126–134.
- Fisher, B.L. (2003). Ants (Formicidae: Hymenoptera). In S.M. Goodman & J.P. Benstead (eds.), *The Natural History of Madagascar*. University of Chicago Press, Chicago. Pp. 811–819.
- Fisher, B.L. (2006). *Boloponera vicans* gen.n. and sp.n. and two new species of the *Plectroctena* genus group. *Myrmecologische Nachrichten* 8: 111–118.
- Fisher, A. (2007). A new species of *Probolomyrmex* (Hymenoptera: Formicidae) from Madagascar. In R.R. Snelling, B.L. Fisher & P.S. Ward (eds.), *Advances in ant systematics (Hymenoptera: Formicidae): homage to E. O. Wilson 50 Years of contributions*. Memoirs of the American Entomological Institute, Gainesville. Pp. 146–152.
- Fisher, B.L. & M.A. Smith (2008). A revision of Malagasy species of *Anochetus* Mayr and *Odontomachus* Latreille (Hymenoptera: Formicidae). *PLoS ONE* **3**: 1–23.
- Fisher, B.L. & H.G. Robertson (1999). Silk production by adult workers of the ant *Melissotarsus emeryi* (Hymenoptera, Formicidae) in South African fynbos. *Insectes Sociaux* **46**: 78–83.
- Forder, J.C. & A.C. Marsh (1989). Social organisation and reproduction in *Ocymyrmex foreli. Insectes Sociaux* **36**: 106–115.
- Forel, A. (1892). Notes myrmécologiques. *Annales de la Société entomologique de Belgique* **36**: 38–43.
- Forel, A. (1907a). Fourmis d'Ethiopie. Recoltées par M. le baron Maurice de Rothschild en 1905. *Revue d'Entomologie Caen* **26**: 129–144.
- Forel, A. (1907b). Ameisen von Madagaskar, den Comoren und Ostafrika. *Wissenschaftliche Ergebnisse Reise in Ostafrika* **2**: 75–92.
- Forel, A. (1911). Fourmis nouvelles ou intéressantes. *Bulletin de la Société Vaudoise des Sciences Naturelles* **47**: 331–400.
- Forel, A. (1913). Formicides du Congo Belge. Recoltés par MM. Bequaert, Luja, etc. *Revue de Zoologie Africaine* **2**: 306–351.
- Gerstaecker, A. (1871). Beitrag zur Insektenfauna von Zanzibar. *Archiv für Naturgeschichte* **37**: 345–363.
- Gerstaecker, A. (1873). Die Gliederthier-Fauna des Sansibar-Gebietes. Nach dem von Dr. O. Kersten während der v. d. Decken'schen Ost-Afrikanischen Expedition im Jahre 1862

- und von C. Cooke auf der Insel Sansibar im Jahre 1864 gesammelten Material. Leipzig, C.F. Winter
- Goheen, J.R. & T.M. Palmer (2010). Defensive plant-ants stabilize megaherbivore-driven landscape change in an African savanna. *Current Biology* **20**: 1–5.
- Gotwald, W.H. (1982). Army ants. In H.R. Hermann (ed.), *Social Insects. Volume 4*. Academic Press, New York. Pp. 157–254.
- Gotwald, W.H. (1995). *Army Ants: the Biology of Social Predation*. Cornell University Press, Ithaca, New York, 302 pp.
- Gotwald, W.H. & G.R. Cunningham-van Someren (1976). Taxonomic and behavioral notes on the African ant, *Aenictus eugenii* Emery, with a description of the queen (Hymenoptera: Formicidae). *Journal of the New York Entomological Society* **84**: 182–188.
- Gotwald, W.H. & J.M. Leroux (1980). Taxonomy of the African army ant, *Aenictus decolor* (Mayr), with a description of the queen (Hymenoptera: Formicidae). *Proceedings of the Entomological Society of Washington* **82**: 599–608.
- Gotwald, W.H. & J. Levieux (1972). Taxonomy and biology of a new West African ant belonging to the genus *Amblyopone* (Hymenoptera: Formicidae). *Annals of the Entomological Society of America* **65**: 383–396.
- Gotwald, W.H. & R.F. Schaefer (1982). Taxonomic implications of doryline worker ant morphology: *Dorylus* subgenus *Anomma* (Hymenoptera: Formicidae). *Sociobiology* 7: 187–204.
- Heinze, J., S. Cremer, N. Eckl & A. Schrempf (2006). Stealthy invaders: the biology of *Cardiocondyla* tramp ants. *Insectes Sociaux* **53**: 1–7.
- Heinze, J. & B. Hölldobler (1993). Fighting for a harem of queens: physiology of reproduction in *Cardiocondyla* male ants. *Proceedings of the National Academy of Sciences of the USA* **90**: 8412–8414.
- Heterick, B. (2001). Revision of the Australian ants of the genus *Monomorium* (Hymenoptera: Formicidae). *Invertebrate Taxonomy* **15**: 353–459.
- Heterick, B. (2006). A revision of the Malagasy ants belonging to genus *Monomorium* Mayr, 1855 (Hymenoptera: Formicidae). *Proceedings of the California Academy of Sciences* 57: 69–202.
- Hita Garcia, F., G. Fischer, M.K. Peters & J.W. Wägele (2009). A preliminary checklist of the ants (Hymenoptera: Formicidae) of Kakamega Forest (Kenya). *Journal of East African Natural History* **98**: 147–165.
- Hita Garcia, F., G. Fischer & M.K. Peters (2010a). *Tetramorium snellingi* sp.n.—a new leaf-litter ant species (Hymenoptera: Formicidae) from a Western Kenyan rainforest. *Myrmecological News* **13**: 141–146.
- Hita Garcia, F., G. Fischer, P. Kück, B. Thormann & M.K. Peters (2010b). *Tetramorium boehmei* sp. n.—a new ant (Hymenoptera: Formicidae) species from the Kakamega Forest, Western Kenya. *Bonn zoological Bulletin* 57: 359–366.
- Hita Garcia, F., G. Fischer & M.K. Peters (2010c). Taxonomy of the *Tetramorium weitzeckeri* species group (Hymenoptera: Formicidae) in the Afrotropical zoogeographical region. *Zootaxa* **2704**: 1–90.
- Hita Garcia, F. & B.L. Fisher (2011). The ant genus *Tetramorium* Mayr (Hymenoptera: Formicidae) in the Malagasy region—introduction, definition of species groups, and revision of the *T. bicarinatum*, *T. obesum*, *T. sericeiventre* and *T. tosii* species groups. *Zootaxa* **3039**: 1–72.

- Hita Garcia, F. & B.L. Fisher (2012). The ant genus *Tetramorium* Mayr (Hymenoptera: Formicidae) in the Malagasy region taxonomy of the *T. bessonii, T. bonibony, T. dysalum, T. marginatum, T. tsingy*, and *T. weitzeckeri* species groups. *Zootaxa* **3365**: 1–123.
- Hölldobler, B. (1979). Territorial Behavior in the Green Tree Ant (*Oecophylla smaragdina*). *Biotropica* **15**: 241–250.
- Hölldobler, B. (1982). Communication, raiding behavior and prey storage in *Cerapachys*. *Psyche* **89**: 3–24.
- Hölldobler, B. (1988). Chemical communication in *Meranoplus* (Hymenoptera: Formicidae). *Psyche* **95**: 139–151.
- Hölldobler, B. & J. Lumsden (1980). Territorial strategies in ants. Science 210: 732-739.
- Hölldobler, B. & E.O. Wilson (1990). *The Ants*. Harvard University Press, Cambridge, Mass.
- Hosoishi, S. & K. Ogata (2008). The ant genus *Crematogaster* Lund, subgenus *Physocrema* Forel, in the Indochinese Peninsula (Hymenoptera: Formicidae). *Asian Myrmecology* **2**: 1–10.
- Hosoishi, S. & K. Ogata (2009). A taxonomic revision of the Asian endemic subgenus *Physocrema* of the genus *Crematogaster* (Hymenoptera: Formicidae). *Zootaxa* **2062**: 15–36.
- Hosoishi, S., S. Yamane & K. Ogata (2010). Subterranean species of the ant genus *Crematogaster* in Asia (Hymenoptera: Formicidae). *Entomological Science* 13: 345–350.
- Ito, F. (1998). Colony composition and specialized predation on millipedes in the enigmatic ponerine ant genus *Probolomyrmex* (Hymenoptera, Formicidae). *Insectes Sociaux* **45**: 79–83.
- Karavaiev, V. (1931). Ameisen aus Englisch-Ostafrika. Zoologischer Anzeiger 95: 42-51.
- Kempf, W.W. (1976). A synopsis of the Neotropical ants of the genus *Centromyrmex* Mayr (Hymenoptera: Formicidae). *Studia Entomologica* **9**: 401–410.
- Kenne, M., C. Djiéto-Lordon, M.-C. Malherbe, M. Tindo, P.R. Ngnegueu, & A. Dejean (2009). Nesting and foraging habits in the arboreal ant *Atopomyrmex mocquerysi* André (Formicidae, Myrmicinae). *Myrmecological News* 12: 109–115.
- Kronauer, D. J. C., C. Schöning, L. B. Vilhelmsen & J. J. Boomsma (2007). A molecular phylogeny of *Dorylus* army ants provides evidence for multiple evolutionary transitions in foraging niche. *Evolutionary Biology* 7: 56–85.
- Kutter, H. (1976). Beitrag zur Kenntnis der Gattung *Simopone* Forel (Hym. Formicidae Subfam. Cerapachyinae resp. Ponerinae). *Mitteilungen der Schweizerischen Entomologischen Gesellschaft* **49**: 273–276.
- Kutter, H. (1977). Zweiter Beitrag zur Kenntnis der Gattung *Simopone* Forel (Hym. Formcidae, Subf. Cerapachyinae resp. Ponerinae). *Mitteilungen der Schweizerischen Entomologischen Gesellschaft* **50**: 173–176.
- LaPolla, J.S. (2004a). *Acropyga* (Hymenoptera: Formicidae) of the world. *Contributions of the American Entomological Institute* **33**: 1–130.
- LaPolla, J. S. (2004b). Taxonomic review of the ant genus *Pseudolasius* (Formicidae: Formicinae) in the Afrotropical region. *Journal of the New York Entomological Society* **112**: 97–106.
- LaPolla, J.S. & B.L. Fisher (2005). A remarkable new species of *Acropyga* (Hymenoptera: Formicidae) from Gabon, with a key to Afrotropical species. *Proceedings of the California Academy of Sciences* **56**: 601–605.
- LaPolla, J.S., S.P. Cover & U.G. Mueller (2002). Natural history of the mealybug-tending ant *Acropyga epedana*, with descriptions of the male and queen castes (Hymenoptera: Formicidae). *Transactions of the American Entomological Society* **128**: 367–376.
- LaPolla, J.S., S.G. Brady & S.O. Shattuck (2010a). Phylogeny and taxonomy of the *Prenolepis* genus–group of ants (Hymenoptera: Formicidae). *Systematic Entomology* **35**: 118–131.

- LaPolla, J.S., C.H. Cheng & B.L. Fisher (2010b). Taxonomic revision of the ant (Hymenoptera: Formicidae) genus *Paraparatrechina* in the Afrotropical and Malagasy Regions. *Zootaxa* **2387**: 1–27.
- LaPolla, J. S., S.G. Brady & B.L. Fisher (2011a). Monograph of *Nylanderia* (Hymenoptera: Formicidae) of the World: an introduction to the systematics and biology of the genus. *Zootaxa* **3110**: 1-9.
- LaPolla, J. S., P.G. Hawkes & B.L. Fisher (2011b). Monograph of *Nylanderia* (Hymenoptera: Formicidae) of the World, Part I: Nylanderia in the Afrotropics. *Zootaxa* **3110**: 10-36.
- Lepage, M.G. & J.P. Darlington (1984). Observations on the ant *Carebara vidua* F. Smith preying on termites in Kenya. *Journal of Natural History* **18**: 293–302.
- Letourneau, D.K., L.A. Dyer & C.G. Vega (2004). Indirect effects of a top predator on a rain forest understory plant community. *Ecology* **85**: 2144–2152.
- Levieux, J. (1972). Le rôle des fourmis dans les réseaux trophiques d'une savane préforestière de Côte d'Ivoire. *Annales de l'Université d'Abidjan* **5**: 143–240.
- Levieux, J. (1983). The soil fauna of tropical savannas. IV. The ants. In F. Bourliere (ed.), *Ecosystems of the world*. Elsevier, Amsterdam. Pp. 525–540.
- Liefke, C., W.H.O. Dorow, B. Hölldobler & U. Maschwitz (1998). Nesting and food resources of syntopic species of the ant genus *Polyrhachis* (Hymenoptera, formicidae) in West-Malaysia. *Insectes Sociaux* **45**: 411–425.
- Longhurst, C., R.A. Johnson & T.G. Wood (1979). Foraging, recruitment and predation by *Decamorium uelense* (Santschi) (Formicidae: Myrmicinae) on termites in southern Guinea Savannah, Nigeria. *Oecologia* **38**: 83–91.
- Longino, J.T. (2003). The *Crematogaster* (Hymenoptera, Formicidae, Myrmicinae) of Costa Rica. *Zootaxa* **151**: 1–150.
- Longino, J.T. (2009). Additions to the taxonomy of New World *Pheidole* (Hymenoptera: Formicidae). *Zootaxa* **2181**: 1–90.
- López, F., M.D. Martínez & J.M. Barandica (1994). Four new species of the genus *Leptanilla* (Hymenoptera: Formicidae) from Spain relationships to other species and ecological issues. *Sociobiology* **24**: 179–212.
- MacArthur, A.J. (2007). A key to *Camponotus* Mayr of Australia. In R.R. Snelling, B.L. Fisher & P.S. Ward (eds.), *Advances in Ant Systematics (Hymenoptera: Formicidae): Homage to E.O. Wilson 50 Years of Contributions*. Memoirs of the American Entomological Institute, Gainesville. Pp. 290–351.
- Marsh, A.C. (1985). Thermal responses and temperature tolerance in a diurnal desert ant, *Ocymyrmex barbiger. Physiological Zoology* **58**: 629–636.
- Marsh, A.C. (1986). Checklist, biological notes and distribution of ants in the central Namib Desert. *Madoqua* 14: 333–344.
- Marsh, A.C. (1987). Adaptations of myrmicine ant genus *Ocymyrmex* for exploiting hot arid environments. In J. Eder & H. Rembold (eds.), *Chemistry and Biology of Social Insects*. J. Peperny, München.
- Maschwitz, U., C. Go, W.H.O. Dorow, A. Buschinger & R. Kohout (2003). *Polyrhachis loweryi* (Formicinae): A guest ant parasitizing *Rhytidoponera* sp. (Ponerinae) in Queensland, Australia. *Insectes Sociaux* **50**: 69–76.
- Masuko, K. (1990). Behavior and ecology of the enigmatic ant *Leptanilla japonica* Baroni Urbani (Hymenoptera: Formicidae: Leptanillinae). *Insectes Sociaux* **37**: 31–57.
- Mayr, G. (1879). Beiträge zur Ameisen-Fauna Asiens. Verhandlungen der Kaiserlich-Königlichen Zoologisch-Botanischen Gesellschaft in Wien 28: 645–686.

- Mayr, G. (1901). Südafrikanische Formiciden, gesammelt von Dr. Hans Brauns. *Annalen des Kaiserlich-Königlichen Naturhistorischen Museums in Wien* **16**: 1–30.
- Mbanyana, N. & H.G. Robertson (2008). Review of the ant genus *Nesomyrmex* (Hymenoptera: Formicidae: Myrmicinae) in southern Africa. *African Natural History* 4: 35–55
- Menozzi, C. (1927). Formiche raccolte dal Marchese Saverio Patrizi nella Somalia italiana ed in alcune località dell'Africa orientale inglese. *Annali del Museo Civico di Storia Naturale "Giacomo Doria"* **52**: 356–362.
- Mertl, A.L., M.D. Sorenson & J.F.A. Traniello (2010). Community-level interactions and functional ecology of major workers in the hyperdiverse ground-foraging *Pheidole* (Hymenoptera, Formicidae) of Amazonian Ecuador. *Insectes Sociaux* 57: 441–452.
- Nickerson, J.C., C.L. Bloomcamp & T. R. Fasulo (2003). *Tapinoma melanocephalum* (Fabricius) (*Insecta: Hymenoptera: Formicidae*). Featured Creatures: University of Florida Institute of Food and Agricultural Sciences. http://creatures.ifas. ufl.edu/urban/ants/ghost ant.htm [Accessed 5 April 2012].
- Normand, H. (1911). Description d'un nouveau procédé de capture des Coléoptéres hypogés. *L'Echange* **315**: 114-116.
- Oettler, J. & J. Heinze (2009). Polymorphism of female reproductives in the tramp species *Technomyrmex vitiensis* (Hymenoptera: Formicidae: Dolichoderinae). *Myrmecological News* 12: 133-137.
- O'Keefe, S. & D. Agosti (1997). A New Species of *Probolomyrmex* (Hymenoptera: Formicidae) from Guanacaste, Costa Rica. *Journal of the New York Entomological Society* **105**: 190–192.
- Palmer, T.M. (2004). Wars of attrition: colony size determines competitive outcomes in a guild of African acacia-ants. *Animal Behaviour* **68**: 993–1004.
- Palmer, T.M., M.L. Stanton, T.P. Young, J.R. Goheen, R.M. Pringle & R. Karban (2008). Breakdown of an ant-plant mutualism follows the loss of large herbivores from an African savanna. *Science* **319**: 192–197.
- Palmer, T.M., T.P. Young & M.L. Stanton (2002). Burning bridges: priority effects and the persistence of a competitively subordinate acacia-ant in Laikipia, Kenya. *Oecologia* **133**: 372–379.
- Palmer, T.M., T.P. Young, M.L. Stanton & E. Wenk (2000). Short term dynamics of an acacia ant community in Laikipia, Kenya. *Oecologia* **123**: 425–435.
- Parr, C.L., H.G. Robertson & S.L. Chown (2003). Apomyrminae and Aenictogitoninae: two new subfamilies of ant (Hymenoptera: Formicidae) for southern Africa. *African Entomology* 11: 128–129.
- Patrizi, S. (1946). Contribuzioni alla conoscenza delle formiche e dei mirmecofili dell'Africa orientale. *Bollettino dell'Istituto di Entomologia della Universita di Bologna* **15**: 292–296.
- Patrizi, S. (1947). Contribuzioni alla conoscenza delle formiche e dei mirmecofili dell'Africa orientale. II. *Microdaceton leakeyi* n. sp. (Hymenoptera-Formicidae). *Bollettino dell'Istituto di Entomologia della Universita di Bologna* **16**: 219–221.
- Patrizi, S. (1948). Contribuzioni alla conoscenza delle formiche e dei mirmecofili dell'Africa orientale. VI. *Crateropsis elmenteitae* nuovo sottogenere aberrante di *Solenopsis* Westw. (Hymenoptera Formicidae). *Bollettino dell'Istituto di Entomologia della Universita di Bologna* 17: 174–176.
- Peters, M.K., G. Fischer, G. Schaab & M. Kraemer (2009). Species compensation maintains abundance and raid rates of African swarm-raiding army ants in rainforest fragments. *Biological Conservation* **142**: 668–675.
- Peters, M.K., T. Lung, G. Schaab & J.W. Wägele (2011). Deforestation and the population

- decline of the army ant *Dorylus wilverthi* in western Kenya over the last century. *Journal of Applied Ecology* **48**: 697–705.
- Peters, M. K. & B. Okalo (2009). Severe declines of ant-following birds in African rainforest fragments are facilitated by a subtle change in army ant communities. *Biological Conservation* **142**: 2050–2058.
- Prins, A.J. (1982). Review of *Anoplolepis* with reference to male genitalia, and notes on *Acropyga* (Hymenoptera, Formicidae). *Annals of the South African Museum* **89**: 235–247.
- Quinet, Y., R. Hamidi, M.X. Ruiz-Gonzalez, J.-C. de Biseau & J.T. Longino (2009). *Crematogaster pygmaea* (Hymenoptera: Formicidae: Myrmicinae), a highly polygynous and polydomous *Crematogaster* from northeastern Brazil. *Zootaxa* **2075**: 45–54.
- Radchenko, A. (2004). A review of the ant genera *Leptothorax* Mayr and *Temnothorax* Mayr (Hymenoptera, Formicidae) of the eastern Palaearctic. *Acta Zoologica Academiae Scientiarum Hungaricae* 50: 109–137.
- Raignier, A. & J.K.A. van Boven (1955). Étude taxonomique, biologique et biométrique des *Dorylus* du sous-genre *Anomma* (Hymenoptera Formicidae). *Annales du Musée Royal du Congo Belge* 2: 1–359.
- Rigato, F. (2002). Three new Afrotropical *Cardiocondyla* Emery, with a revised key to the workers (Hymenoptera Formicidae). *Bollettino della Societa Entomologica Italiana* **134**: 167–173.
- Rigato, F. (2006). Two new *Strumigenys* from Ethiopia (Hymenoptera, Formicidae). *Atti della Società Italiana di Scienze Naturali e del Museo Civico di Storia Naturale di Milano* 147: 103–111.
- Robertson, H.G. (2000). Afrotropical ants (Hymenoptera: Formicidae): Taxonomic progress and estimation of species richness. *Journal of Hymenoptera Research* **9**: 71–84.
- Robertson, H.G. & M.H. Villet (1989). Colony founding in the ant *Carebara vidua*: the dispelling of a myth. *South African Journal of Science* **85**: 121–122.
- Robertson, H.G. & C. Zachariades (1997). Revision of the *Camponotus fulvopilosus* (De Geer) species–group (Hymenoptera: Formicidae). *African Entomology* **5**: 1–18.
- Robson, S. & R. Kohout (2007). A review of nesting habits and socioecology of the ant genus *Polyrhachis* Smith. *Asian Myrmecology* 1: 81–99.
- Santschi, F. (1910). Nouveaux dorylines africains. Revue Suisse de Zoologie 18: 737-759.
- Santschi, F. (1911). Nouvelle fourmis d'Afrique. *Annales de la Société Entomologique de France* **79**: 351–369.
- Santschi, F. (1912). Fourmis d'Afrique et de Madagascar. *Annales de la Société entomologique de Belgique* **56**: 150–167.
- Santschi, F. (1913a). Clé analytique des fourmis africaines du genre *Strumigenys* Sm. (Hym.). *Bulletin de la Société Entomologique de France* **1913**: 257–259.
- Santschi, F. (1913b). *Cremastogaster* du groupe *tricolor-menileki* (Hym. Formicidae). *Bulletin de la Société Entomologique de France* **1913**: 411–414.
- Santschi, F. (1913c). Clé dichotomique des *Oligomyrmex* africains (Hym. Formicidae). *Bulletin de la Société Entomologique de France* **1913**: 459–460.
- Santschi, F. (1914). Voyage de Ch. Alluaud et R. Jeannel en Afrique Orientale, 1911-1912. Résultats scientifiques. Insectes Hyménoptères. II. Formicidae. Libr. A. Schulz, Paris. Pp. 41–148.
- Santschi, F. (1915). Nouvelles fourmis d'Afrique. *Annales de la Société Entomologique de France* **84**: 244–282.
- Santschi, F. (1919a). Cinq notes myrmécologiques. *Bulletin de la Société Vaudoise des Sciences Naturelles* **52**: 325–350.
- Santschi, F. (1919b). Fourmis nouvelles du Congo. Revue de Zoologie Africaine 6: 243–250.

- Santschi, F. (1920a). Cinq nouvelles notes sur les fourmis. *Bulletin de la Société Vaudoise des Sciences Naturelles* **53**: 163–186.
- Santschi, F. (1920b). Formicides africains et américains nouveaux. *Annales de la Société Entomologique de France* **80**: 361–390.
- Santschi, F. (1924). Descriptions de nouveaux Formicides africains et notes diverses. II. *Revue de Zoologie Africaine (Bruxelles)* **12**: 195–224.
- Santschi, F. (1925). Révision des *Myrmicaria* d'Afrique. *Annales de la Société Entomologique de Belgique* **64**: 133–176.
- Santschi F. (1926a). Nouvelles notes sur les Campontous. Revue Suisse de Zoologie, 33: 597-618.
- Santschi F. (1926b). Description de nouveaux Formicides éthiopiens (IIIme partie). *Revue de Zoologie Africaine* 13: 207–267.
- Santschi, F. (1930). Description de Formicides éthiopiens nouveaux ou peu connus. *Bulletin et Annales de la Société Entomologique de Belgique* **70**: 49–77.
- Santschi, F. (1933). Contribution à l'étude des fourmis de l'Afrique tropicale. *Bulletin et Annales de la Société Entomologique de Belgique* **73**: 95–108.
- Santschi, F. (1935). Hymenoptera. I. Formicidae. Mission Scientifique de l'Omo 2: 255-277.
- Santschi, F. (1937). Glanure de fourmis éthiopiennes. *Bulletin et Annales de la Société Entomologique de Belgique* 77: 47–66.
- Sarnat, E. (2008). A taxonomic revision of the *Pheidole roosevelti*-group (Hymenoptera: Formicidae) in Fiji. *Zootaxa* **1767**: 1–36.
- Saux, C., B.L. Fisher & G.S. Spicer (2004). Dracula ant phylogeny as inferred by nuclear 28S rDNA sequences and implications for ant systematics (Hymenoptera: Formicidae: Amblyoponinae). *Molecular Phylogenetics and Evolution* 33: 457–468.
- Schmidt, C.A. (2009). *Reconstructing the Evolution of Ponerine Ants*. University of Arizona, Tucson, U.S.A., unpublished Ph.D. thesis.
- Schöning, C., W.H. Gotwald, D.J.C. Kronauer & L. Vilhelmsen (2008). Taxonomy of the African army ant *Dorylus gribodoi* Emery, 1892 (Hymenoptera, Formicidae)—new insights from DNA sequence data and morphology. *Zootaxa* **1749**: 39–52.
- Schöning, C., W. Kinuthia & J.J. Boomsma (2006). Does the Afrotropical army ant *Dorylus* (*Anomma*) *molestus* go extinct in fragmented forests? *Journal of East African Natural History* **95**: 163–179.
- Schöning, C. & M.W. Moffett (2007). Driver ants invading a termite nest: why do the most catholic predators of all seldom take this abundant prey? *Biotropica* **39**: 663–667.
- Schöning, C., W. M. Njagi & N. R. Franks (2005). Temporal and spatial patterns in the emigrations of the army ant *Dorylus (Anomma) molestus* in the montane forest of Mt Kenya. *Ecological Entomology* **30**: 532–540.
- Schöning, C. & M. K. Peters (2008). *Dorylus* army ants (Hymenoptera Formicidae). In L. Kühne (ed.), *Butterflies and moth diversity of the Kakamega Forest (Kenya)*. Selbstverlag, Potsdam-Babelsberg, Germany.
- Seifert, B. (2003). The ant genus *Cardiocondyla* (Insecta: Hymenoptera: Formicidae) a taxonomic revision of the *C. elegans, C. bulgarica, C. batesii, C. nuda, C. shuckardi, C. stambuloffi, C. wroughtoni, C. emeryi*, and *C. minutior* species groups. *Annalen des Naturhistorischen Museum Wien* **104**: 203–338.
- Shattuck, S.O. (1991). Revision of the dolichoderine ant genus *Axinidris* Hymenoptera: Formicidae. *Systematic Entomology* **16**: 105–120.
- Shattuck, S.O. (2008). Review of the ant genus *Aenictus* (Hymenoptera: Formicidae) in Australia with notes on *A. ceylonicus* (Mayr). *Zootaxa* **1926**: 1–19.
- Shattuck, S.O. (2011). Revision of the ant genus *Calyptomyrmex* (Hymenoptera: Formicidae) in South-east Asia and Oceania. *Zootaxa* **2743**: 1–26.

- Shattuck, S.O. & M. Janda (2009). A new species of the *Camponotus aureopilus* Viehmeyer, 1914 species group (Hymenoptera: Formicidae) from Papua New Guinea. *Myrmecological News* **12**: 251–253.
- Snelling, R.R. (1979). Three new species of the palaeotropical arboreal ant genus *Cataulacus* (Hymenoptera: Formicidae). *Contributions in Science, Natural History Museum of Los Angeles County* **315**: 3–8.
- Snelling, R.R. (1992). Two unusual new myrmicine ants from Cameroon (Hymenoptera: Formicidae). *Psyche* **99**: 95–101.
- Snelling, R.R. (2006). Taxonomy of the *Camponotus festinatus* complex in the United States of America (Hymenoptera: Formicidae). *Myrmecologische Nachrichten* 8: 83–97.
- Snelling, R.R. (2007). A review of the arboreal Afrotropical ant genus *Axinidris*. In R.R. Snelling, B.L. Fisher & P.S. Ward (eds.), *Advances in Ant Systematics (Hymenoptera: Formicidae): Homage to E.O. Wilson—50 Years of Contributions*. Memoirs of the American Entomological Institute, Gainsville. Pp. 551-579.
- Stanton, M.L. & T.M. Palmer (2011). The high cost of mutualism: effects of four species of East African ant symbionts on their myrmecophyte host tree. *Ecology* **92**: 1073–1082.
- Stanton, M.L., T.M. Palmer, T.P. Young, A. Evans & M.L. Turner (1999). Sterilization and canopy modification of a swollen thorn acacia tree by a plant-ant. *Nature* **401**: 578–581.
- Taylor, R.W. (1965a). A monographic revision of the rare tropicopolitan ant genus *Probolomyrmex* Mayr (Hymenoptera: Formicidae). *Transactions of the Royal Entomological Society of London* 117: 345–365.
- Taylor, R.W. (1965b). The Australian ants of the genus *Pristomyrmex*, with a case of apparent character displacement. *Psyche* **72**: 35–54.
- Taylor, R.W. (1992). *Rhoptromyrmex rawlinsoni* sp. nov., a new apparently workerless parasitic ant from Anak Krakatau, Indonesia (Hymenoptera: Formicidae: Myrmicinae). *Memoirs of the Museum of Victoria* **53**: 125–128.
- Trager, J.C. (1984). A revision of the genus *Paratrechina* (Hymenoptera: Formicidae) of the continental United States. *Sociobiology* **9**: 51–162.
- Villet, M.H., L. McKitterick & H.G. Robertson (1999). Systematic status of *Plectroctena mandibularis* Smith and *P. conjugata* Santschi (Hymenoptera: Formicidae: Ponerini). *African Entomology* 7: 277–284.
- Wang, M. (2003). A monographic revision of the ant genus *Pristomyrmex* (Hymenoptera: Formicidae). *Bulletin of the Museum of Comparative Zoology* **157**: 383–539.
- Ward, P.S. (1990). The ant subfamily Pseudomyrmecinae (Hymenoptera: Formicidae): generic revision and relationship to other formicids. *Systematic Entomology* **15**: 449–489.
- Ward, P.S. (1991). Phylogenetic analysis of pseudomyrmecine ants associated with domatia-bearing plants. In C.R. Huxley & D.F. Cutler (eds.), *Ant-plant Interactions*. Oxford University Press, Oxford. Pp. 335–352.
- Ward, P.S. (2006). The ant genus *Tetraponera* in the Afrotropical region: synopsis of species groups and revision of the *T. ambigua*-group (Hymenoptera: Formicidae). *Myrmecologische Nachrichten* 8: 119–130.
- Weber, N.A. (1949a). New African ants of the genera *Cerapachys*, *Phyracaces*, and *Simopone*. *American Museum Novitates* **1396**: 1–9.
- Weber, N. A. (1949b). New ponerine ants from equatorial Africa. *American Museum Novitates* **1398**: 1–9.
- Weber, N.A. (1949c). The functional significance of dimorphism in the African ant, *Oecophylla. Ecology* **30**: 397–400.
- Weber, N.A. (1950). The African species of the genus *Oligomyrmex* Mayr (Hymenoptera, Formicidae). *American Museum Novitates* **1442**: 1–19.

- Weber, N.A. (1952). Studies on African Myrmicinae, I (Hymenoptera, Formicidae). *American Museum Novitates* **1548**: 1–32.
- Wetterer, J.K. (1999). Ecological dominance by *Paratrechina longicornis* (Hymenoptera: Formicidae), an invasive tramp ant, in Biosphere 2. *Florida Entomologist* **82**: 381–388.
- Wetterer, J.K. (2008). Worldwide spread of the longhorn crazy ant, *Paratrechina longicornis* (Hymenoptera: Formicidae). *Myrmecological News* 11: 137–149.
- Wetterer, J.K. (2009). Worldwide spread of the destroyer ant, *Monomorium destructor* (Hymenoptera: Formicidae). *Myrmecological News* 12: 97–108.
- Wetterer, J.K. (2010). Worldwide spread of the pharaon ant, *Monomorium pharaonis* (Hymenoptera: Formicidae). *Myrmecological News***13**: 115–129.
- Wetterer, J.K. (2011a). Worldwide Spread of *Tetramorium lucayanum* (Hymenoptera: Formicidae). *Florida Entomologist* **65**: 827–831.
- Wetterer, J.K. (2011b). Worldwide Spread of *Pheidole teneriffana* (Hymenoptera: Formicidae). *Florida Entomologist* **94**: 843–847.
- Wetterer, J.K. (2012a). Worldwide spread of Emery's sneaking ant, *Cardiocondyla emeryi* (Hymenoptera: Formicidae). *Myrmecological News*17: 13–20.
- Wetterer, J.K. (2012b). Worldwide spread of the African big-headed ant, *Pheidole megacephala* (Hymenoptera: Formicidae). *Myrmecological News* 7: 51–62.
- Wetterer, J.K., X. Espadaler, N.P. Ashmole, H. Mendel, C. Cutler & J. Endeman (2007). Ants (Hymenoptera: Formicidae) of the South Atlantic islands of Ascension Island, St Helena, and Tristan da Cunha. *Myrmecological News* 10: 29–37.
- Wheeler, G. C. & J. Wheeler (1984). The larvae of the army ants (Hymenoptera: Formicidae): a revision. *Journal of the Kansas Entomological Society* **57**: 263–275.
- Wheeler, W.M. (1922). Ants collected by the American Museum Congo Expedition. A contribution to the myrmecology of Africa. *Bulletin of the American Museum of Natural History* **45**: 1–1055.
- Wheeler, W.M. (1936a). Ants from Hispaniola and Mona Island. *Bulletin of the Museum of Comparative Zoology of Harvard College*, **80**: 195–211.
- Wheeler, W.M. (1936b). Ecological relations of ponerine and other ants to termites. *Proceedings of the American Academy of Arts and Sciences* **71**: 159–243.
- Wilson, E.O. (1958). Observations on the behavior of the cerapachyine ants. *Insectes Sociaux* **5**: 129–140.
- Wilson, E.O. (1964). The true army ants of the Indo-Australian area (Hymenoptera: Formicidae: Dorylinae). *Pacific Insects* **6**: 427–483.
- Wilson, E.O. (2003). *Pheidole in the New World. A Dominant, Hyperdiverse Ant Genus*. Harvard University Press, Cambridge, Massachusetts.
- Wilson, E.O. & R.W. Taylor (1967). The ants of Polynesia (Hymenoptera: Formicidae). *Pacific Insects Monograph* **14**: 1–109.
- Yanoviak, S.P., B.L. Fisher & L. Alonso (2008). Directed aerial descent behavior in African canopy ants (Hymenoptera: Formicidae). *Journal of Insect Behavior* **21**: 164–171.
- Young, T.P., C.H. Stubblefield & L.A. Isbell (1997). Ants on swollen-thorn acacias: species coexistence in a simple system. *Oecologia* **109**: 98–107.
- Yoshimura, M. & B.L. Fisher (2012) A revision of male ants of the Malagasy Amblyoponinae (Hymenoptera: Formicidae) with resurrections of the genera *Stigmatomma* and *Xymmer. PLoS ONE*, 7: e33325. doi:10.1371/journal.pone.0033325.
- Zettel, H. (2006). On the ants (Hymenoptera: Formicidae) of the Philippine Islands: I. The genus *Pristomyrmex* Mayr, 1866. *Myrmecologische Nachrichten* **8**: 59–68.
- Zettel, H. (2007). A new species of *Pristomyrmex* Mayr 1866 (Hymenoptera: Formicidae) from Cebu, the Philippines. *Linzer Biologische Beiträge* **39**: 1251–1255.

Appendix. Species checklist for the ant fauna of Kenya with all known species, subspecies, and morphospecies. For each taxon we provide all known literature references and distribution information.

Species	Reference for Kenya
Subfamily Aenictinae	
Aenictus alluaudi Santschi 1910	Santschi, 1910; Santschi, 1914 (Kisumu; Ndarugo); Santschi, 1935 (Nairobi; Kisumu; Wa-Kikuyu; Athi Plains; Ndarunga River)
Aenictus crucifer Santschi 1914	Santschi, 1914 (coastal region, Tiwi)
Aenictus decolour (Mayr 1879)	original description (East Africa); Espira, 2001 (Kakamega); Hita Garcia et al., 2009 (Kakamega)
Aenictus eugenii Emery 1895	Santschi, 1933 (Kiambou); Gotwald & Cunningham- Van Someren, 1976 (Karen); Hita Garcia <i>et al.</i> , 2009 (Kakamega)
Aenictus fuscovarius Gerstäcker 1859	Santschi, 1914 (Taita; Taveta; Landjoro); Santschi, 1924 (Taveta)
Aenictus fuscovarius magrettii Emery 1892	Santschi, 1914 (Taveta; Bura)
Aenictus rotundatus guineensis Santschi 1924	Hita Garcia et al., 2009 (Kakamega)
Aenictus steindachneri Mayr 1901	Santschi, 1914 (Mbuyuni)
Aenictus KE01	Hita Garcia et al., 2009 (Kakamega; as A. FHG 3)
Aenictus KE02	Hita Garcia et al., 2009 (Kakamega; as A. FHG 4)
Aenictus KE03	Kakamega
Subfamily Aenictogitoninae	
Aenictogiton KE01	Hita Garcia et al., 2009 (Kakamega)
Subfamily Amblyoponinae	
Stigmatomma KE01	Arabuko Sokoke; Lamu
Stigmatomma KE02	Arabuko Sokoke
Subfamily Cerapachyinae	
Cerapachys braytoni (Weber 1949)	Weber, 1949a (Mtito Andei); Brown, 1975 (Mtito Andei)
Cerapachys foreli (Santschi 1914)	Espira, 2001 (Kakamega); Hita Garcia <i>et al.</i> , 2009 (Kakamega)
Cerapachys kenyensis Consani 1951	Consani, 1951 (Nairobi); Hita Garcia <i>et al.</i> , 2009 (Kakamega)
Cerapachys lamborni Crawley 1923	Shimba Hills
Cerapachys niger (Santschi 1914)	Santschi, 1914 (Mau Escarpment)
Cerapachys nitidulus Brown 1975	Espira, 2001 (Kakamega)
Cerapachys nkomoensis (Forel 1916)	Hita Garcia et al., 2009 (Kakamega)
Cerapachys vespula (Weber 1949)	Weber, 1949a (Kavirondo); Hita Garcia et al., 2009 (Kakamega)

Species	Reference for Kenya
Cerapachys KE01	Hita Garcia et al., 2009 (Kakamega; as C. GF 1)
Cerapachys KE02	Arabuko Sokoke
Simopone conradti Emery 1899	Bolton & Fisher 2012 (Kakamega)
Simopone dryas Bolton & Fisher 2012	Bolton & Fisher 2012 (Kakamega; as S. schoutedeni)
Simopone persculpta Bolton & Fisher 2012	Hita Garcia <i>et al.</i> , 2009 (Kakamega); Bolton & Fisher 2012 (Kakamega)
Sphinctomyrmex KE01	Hita Garcia et al., 2009 (Kakamega; as S. FHG 1)
Sphinctomyrmex KE02	Kakamega
Subfamily Dolichoderinae	
Axinidris acholli Weber 1941	Snelling, 2007 (Kakamega); Hita Garcia et al., 2009 (Kakamega)
Axinidris bidens Shattuck 1991	Snelling, 2007 (Kakamega); Hita Garcia et al., 2009 (Kakamega)
Axinidris hypoclinoides (Santschi 1919)	Snelling, 2007 (Kakamega); Hita Garcia et al., 2009 (Kakamega)
Axinidris icipe Snelling 2007	Snelling, 2007 (Kakamega); Hita Garcia et al., 2009 (Kakamega)
Axinidris kakamegensis Shattuck 1991	Shattuck, 1991 (Kakamega); Snellingi, 2007 (Kakamega); Hita Garcia et al., 2009 (Kakamega)
Axinidris luhya Snelling 2007	Snelling, 2007 (Kakamega); Hita Garcia et al., 2009 (Kakamega)
Axinidris murielae Shattuck 1991	Snelling, 2007 (Kakamega); Hita Garcia <i>et al.</i> , 2009 (Kakamega)
Axinidris okekai Snelling 2007	Snelling, 2007 (Kakamega); Hita Garcia <i>et al.</i> , 2009 (Kakamega)
Tapinoma acuminatum Forel 1907	Forel, 1907a
Tapinoma luridum connexum Santschi 1914	Santschi, 1914 (Lumbwa, Mau Escarpment)
Tapinoma luridum sokolovi Karavaiev 1931	Karavaiev, 1931 (Naivasha)
Tapinoma luteum (Emery 1895)	Santschi, 1914 (Ramisi River; Shimoni); Laikipia
Tapinoma melanocephalum (Fabricius 1793)	Arabuko Sokoke
Tapinoma schultzei (Forel 1910)	Laikipia
Tapinoma KE01	Hita Garcia et al., 2009 (Kakamega; as T. FHG 1)
Tapinoma KE02	Arabuko Sokoke
Tapinoma KE03	Arabuko Sokoke
Technomyrmex andrei Emery 1899	Bolton, 2007 (Kakamega); Hita Garcia et al., 2009
Technomyrmex camerunensis Emery 1899	(Kakamega) Bolton, 2007 (Kakamega); Hita Garcia <i>et al.</i> , 2009 (Kakamega)
Technomyrmex ilgi (Forel 1910)	Santschi, 1911 (Nairobi); Santschi, 1914 (Nairobi; Kikuyu Escarpment; Mau Escarpment); Bolton, 2007 (Mt. Elgon; Mau Escarpment; Kakamega; Narok; Laikipia); Hita Garcia <i>et al.</i> , 2009 (Kakamega); Laikipia; Arabuko Sokoke

Species	Reference for Kenya
Technomyrmex moerens Santschi 1913	Bolton, 2007 (Kakamega); Hita Garcia et al., 2009
Technomyrmex nigriventris Santschi 1910	(Kakamega); Arabuko Sokoke Bolton, 2007 (Kakamega); Hita Garcia <i>et al.</i> , 2009 (Kakamega)
Technomyrmex pallipes (F. Smith 1876)	Santschi, 1914 (Naivasha; Molo); Hita Garcia et al., 2009 (Kakamega); Laikipia
Technomyrmex vapidus Bolton 2007	Bolton, 2007 (Mt. Kulal; Kajiado)
Technomyrmex voeltzkowi (Forel 1907)	Forel, 1907a (Malindi); Bolton, 2007 (Laikipia); Hita Garcia <i>et al.</i> , 2009 (Kakamega); Laikipia
Technomyrmex vitiensis Mann 1921	Arabuko Sokoke
Technomyrmex KE01	Hita Garcia <i>et al.</i> , 2009 (Kakamega; as <i>T.</i> FHG 5)
Subfamily Dorylinae	
Dorylus affinis Shuckard 1840	Gerstäcker, 1871 (Mombasa); Gerstäcker, 1873 (Mombasa); Santschi, 1914 (Mombasa, Lake Victoria, Mau Escarpment); Kronauer <i>et al.</i> , 2007 (Mt. Kenya); Schöning & Peters, 2008 (Kakamega); Hita Garcia <i>et al.</i> , 2009 (Kakamega)
Dorylus affinis exilis Santschi 1910	Santschi, 1914 (Nairobi; Rurunga; Bura; Taveta; Mombasa; Ngare Nyuki); Santschi, 1935 (Nairobi; Mt. Elgon; Rurunga; Kikuyu; Bura; Wa- Taita; Taveta; Mombasa; Ngare Nyuki)
Dorylus affinis loewyi Forel 1907	Santschi, 1914 (Rurunga; Wambogo; Nairobi); Santschi, 1935 (Mt. Elgon; Mombasa)
Dorylus atriceps Shuckard 1840	Santschi, 1935 (Mt. Elgon); Schöning & Peters, 2008 (Kakamega)
Dorylus braunsi Emery 1895	Kronauer et al., 2007 (Kakamega); Schöning & Peters, 2008 (Kakamega); Hita Garcia et al., 2009 (Kakamega)
Dorylus brevipennis Emery 1895	Santschi, 1914 (Rift Valley); Santschi, 1935 (Mt. Elgon; Rift Valley)
Dorylus buyssoni Santschi 1910	Santschi, 1914 (Nairobi; Cheteni)
Dorylus buyssoni conjugens Santschi 1910	Santschi, 1914 (Mwatate; Mombasa)
Dorylus conradti Emery 1895	Kronauer et al., 2007 (Kakamega); Schöning & Peters, 2008 (Kakamega); Hita Garcia et al., 2009 (Kakamega)
Dorylus depilis Emery 1895	Forel, 1911 (Nairobi); Menozzi, 1927 (Fort Hall)
Dorylus fimbriatus (Shuckard 1840)	Santschi, 1914 (Molo; Wambogo; Nairobi; Mt. Kenya); Espira, 2001 (Kakamega); Schöning & Peters, 2008 (Kakamega); Hita Garcia <i>et al.</i> , 2009 (Kakamega)
Dorylus fimbriatus laevipodex Santschi 1919	Santschi, 1935 (Kitale; Mt. Elgon; Mt. Kenya; Wa- Kikuyu); Kronauer et al., 2007 (Mt. Kenya)
Dorylus fulvus (Westwood 1839)	Kronauer et al., 2007 (Mt. Kenya); Schöning & Peters, 2008 (Kakamega); Hita Garcia et al., 2009 (Kakamega); Laikipia
Dorylus fulvus badius Gerstäcker 1859	Forel, 1911 (Nairobi; Lake Victoria); Santschi, 1914 (Mt. Kenya; Nairobi; Mombasa); Santschi, 1935 (Mt. Elgon; Mt. Kenya; Fort Hall; Nairobi; Mombasa)

Species	Reference for Kenya
Dorylus helvolus (Linné 1764)	Santschi, 1914 (Nyeri, Amboni); Hita Garcia <i>et al.</i> ,
Dorytae Helverae (Ellille 1701)	2009 (Kakamega); Laikipia
Dorylus kohli Wasmann, 1904	Hita Garcia et al., 2009 (Kakamega)
Dorylus nigricans Illiger 1802 Dorylus nigricans burmeisteri (Shuckard 1840)	Gerstäcker, 1871 (Bura Mountains); Gerstäcker, 1873 (Bura Mountains); Espira, 2001 (Kakamega) Arnold, 1953
Dorylus nigricans molestus (Gerstäcker 1859)	Gerstäcker, 1871 (Bura Mountains); Gerstäcker, 1873 (Bura Mountains); Santschi, 1914 (Mt. Kenya; Bura; Mombasa; Naivasha); Santschi, 1935 (Kinangop; Mt. Elgon; Mt. Meru; Mt. Kenya); Gotwald & Schaefer, 1982; Wheeler & Wheeler, 1984; Schöning et al., 2005 (Mt. Kenya); Schöning et al., 2006 (Tana River, Taita Hills); Kronauer et al., 2007 (Mt. Kenya); Schöning & Peters, 2008 (Kakamega); Hita Garcia et al., 2009 (Kakamega); Peters et al., 2009, 2011 (Kakamega); Peters & Okalo, 2009 (Kakamega)
Dorylus stanleyi Forel 1909 Dorylus staudingeri Emery 1895	Santschi, 1914 (Molo; Wambogo; Mt. Kenya); Santschi, 1935 (Marakwet, Mau Escaprment; Wambogo; Wa-Kikuyu; Mt. Kenya) Schöning & Peters, 2008 (Kakamega)
Dorylus wilverthi Emery 1899	Schöning & Peters, 2008 (Kakamega); Hita Garcia et al., 2009 (Kakamega); Peters et al., 2009, 2011 (Kakamega); Peters & Okalo, 2009 (Kakamega)
Dorylus KE01	Kakamega
Dorylus KE02	Laikipia
Subfamily Formicinae	
Acropyga silvestrii Emery 1915	Hita Garcia et al., 2009 (Kakamega)
Anoplolepis custodiens (F. Smith 1858)	Santschi, 1914 (Kikuyu Escarpment)
Camponotus acvapimensis Mayr 1862 Camponotus aegyptiacus Emery 1915	Forel, 1907b (Patta; Manda Island); Forel, 1911 (Mombasa); Menozzi, 1927; Laikipia Santschi, 1935 (Turkana)
Camponotus bayeri Forel 1913	Hita Garcia <i>et al.</i> , 2009 (Kakamega)
Camponotus bertolonii Emery 1895	Santschi, 1914 (Kijabe)
Camponotus bottegoi Emery 1895	Santschi, 1914 (Tayeta; Voi); Laikipia
Camponotus braunsi Mayr 1895	Mayr, 1901 (Waboniland); Young et al., 1997
Camponotus braunsi erythromelus	(Laikipia) Santschi, 1914 (Mt. Kenya); Menozzi, 1927
Emery 1896 Camponotus brutus Forel 1886	Hita Garcia et al., 2009 (Kakamega)
Camponotus chrysurus Gerstäcker 1871	Gerstäcker, 1871 (Endara); Gerstäcker, 1873 (Endara); Espira, 2001 (Kakamega); Hita Garcia et al., 2009 (Kakamega)
Camponotus cinctellus Gerstäcker 1859	Forel, 1907b (East Africa); Santschi, 1914 (Gazi; Likoni; Mombasa; Fort Hall)

Camponotus debellator Santschi 1926 Camponotus erinaceus Gerstäcker 1871 Camponotus etiolipes Bolton 1995 Camponotus etiolipes Bolton 1995 Camponotus terreri cavisquamis Santschi 1926 Camponotus flavomarginatus Mayr 1862 Camponotus foraminosus Forel 1879 Camponotus foraminosus Forel 1879 Camponotus foraminosus chrysogaster Forel 1907 Camponotus galla Forel 1894 Camponotus jeanneli Santschi 1914 Camponotus maculatus (Fabricius 1782) Camponotus maculatus (Fabricius 1782) Camponotus maculatus (Fabricius 1782) Camponotus orinobates Santschi 1919 Camponotus orinobates Santschi 1926 Camponotus posticus Santschi 1926 Camponotus rubripes (Latreille 1802) Camponotus rubripes (Latreille 1802) Laikipia Forel, 1911 (Moschi); Santschi, 1914 (Nairobi); Santschi, 1907 (Indicate); Matamana; Matamana; Matamana; Matamana; Matamana; Santschi, 1935 (Mt. Elgon); Hita Garcia et al., 2009 (Kakamega) Caria et al., 2009 (Kakamega); Laikipia Hita Garcia et al., 2009 (Kakamega) Caria et al., 2009 (Kakamega)
Camponotus etiolipes Bolton 1995 Camponotus ferreri cavisquamis Santschi 1926 Camponotus foraminosus Forel 1879 Camponotus foraminosus Forel 1879 Camponotus foraminosus Forel 1879 Camponotus galla Forel 1894 Camponotus jeanneli Santschi 1914 Camponotus kersteni Gerstäcker 1871 Camponotus lilianae Forel 1913 Camponotus maculatus (Fabricius 1782) Camponotus maculatus (Fabricius 1782) Camponotus orinobates Santschi 1919 Camponotus orinobates Santschi 1919 Camponotus posticus Santschi 1919 Camponotus posticus Santschi 1926 Camponotus posticus Santschi 1926 Camponotus robecchii troglodytes Forel 1894 Santschi, 1935 (Ntairobi; Rit Lelgon); Hita Garcia et al., 2009 (Kakamega); Laikipia Hita Garcia et al., 2009 (Kakamega) Santschi, 1914 (Mombasa; Likoni; Tchania River) Santschi, 1935 (Kitale) Santschi, 1914 (Mbuyuni; Taveta) Gerstäcker, 1871 (Mombasa); Gerstäcker, 1873 (Mombasa); Forel, 1907b (Lamu; Manda); Santschi, 1914 (Tiwi; Mombasa; Shimoni; Amboni River; Nairobi; Rift Valley; Nakuru; Kijabe; Massai steppes); Santschi, 1935 (Mt. Elgon); Espira, 2001 (Kakamega); Hita Garcia et al., 2009 (Kakamega) Camponotus pompeius Forel 1886 Camponotus posticus Santschi 1926 Camponotus robecchii troglodytes Forel 1894 Santschi, 1914 (Ramisi River)
Camponotus etiolipes Bolton 1995 Camponotus ferreri cavisquamis Santschi 1926 Camponotus flavomarginatus Mayr 1862 Camponotus foraminosus Forel 1879 Camponotus foraminosus chrysogaster Forel 1907 Camponotus galla Forel 1894 Camponotus jeanneli Santschi 1914 Camponotus kersteni Gerstäcker 1871 Camponotus maculatus (Fabricius 1782) Camponotus maculatus (Fabricius 1782) Camponotus porninobates Santschi 1919 Camponotus orinobates Santschi 1919 Camponotus pompeius Forel 1886 Camponotus posticus Santschi 1926 Camponotus robecchii troglodytes Forel 1894 Camponotus Restanda (Mombasa); Gerstäcker, 1873 (Mombasa); Forel, 1907a (Lake Turkana) Santschi, 1914 (Mombasa; Likoni; Tchania River) Santschi, 1935 (Kitale) Santschi, 1914 (Mbuyuni; Taveta) Gerstäcker, 1871 (Mombasa); Gerstäcker, 1873 (Mombasa); Forel, 1907b (Lamu; Manda); Santschi, 1914 (Tiwi; Mombasa; Shimoni; Amboni River; Nairobi; Rift Valley; Nakuru; Kijabe; Massai steppes); Santschi, 1935 (Mt. Elgon); Espira, 2001 (Kakamega); Hita Garcia et al., 2009 (Kakamega) Hita Garcia et al., 2009 (Kakamega) Hita Garcia et al., 2009 (Kakamega) Santschi, 1916 (Londiani) Santschi, 1926b (Londiani) Santschi, 1914 (Ramisi River)
Camponotus ferreri cavisquamis Santschi 1926 Camponotus flavomarginatus Mayr 1862 Camponotus foraminosus Forel 1879 Camponotus foraminosus chrysogaster Forel 1907 Camponotus galla Forel 1894 Camponotus jeanneli Santschi 1914 Camponotus kersteni Gerstäcker 1871 Camponotus maculatus (Fabricius 1782) Camponotus maculatus (Fabricius 1782) Camponotus orinobates Santschi 1919 Camponotus orinobates Santschi 1919 Camponotus pompeius Forel 1886 Camponotus posticus Santschi 1926 Camponotus posticus Santschi 1926 Camponotus robecchii troglodytes Forel 1894 Santschi, 1926a (Voir) Forel, 1907a; Santschi, 1935 (Mt. Elgon); Hita Garcia et al., 2009 (Kakamega) Cantschi, 1914 (Kikuyu Escarpment) Forel, 1907a (Lake Turkana) Santschi, 1914 (Mombasa; Likoni; Tchania River) Santschi, 1935 (Kitale) Santschi, 1914 (Mombasa); Gerstäcker, 1873 (Mombasa); Forel, 1907b (Lamu; Manda); Santschi, 1914 (Tiwi; Mombasa; Shimoni; Amboni River; Nairobi; Rift Valley; Nakuru; Kijabe; Massai steppes); Santschi, 1935 (Mt. Elgon); Espira, 2001 (Kakamega); Hita Garcia et al., 2009 (Kakamega); Laikipia; Arabuko Sokoke Santschi, 1919a (Mt. Kenya; Kijabe) Hita Garcia et al., 2009 (Kakamega) Santschi, 1926b (Londiani) Santschi, 1926b (Londiani) Santschi, 1914 (Ramisi River)
Garcia et al., 2009 (Kakamega); Laikipia Hita Garcia et al., 2009 (Kakamega) Camponotus foraminosus chrysogaster Forel 1907 Camponotus galla Forel 1894 Camponotus jeanneli Santschi 1914 Camponotus kersteni Gerstäcker 1871 Camponotus lilianae Forel 1913 Camponotus maculatus (Fabricius 1782) Camponotus maculatus (Fabricius 1782) Camponotus orinobates Santschi 1919 Camponotus orinobates Santschi 1919 Camponotus pompeius Forel 1886 Camponotus posticus Santschi 1926 Camponotus robecchii troglodytes Forel 1894 Garcia et al., 2009 (Kakamega); Laikipia; Laikipia; Laikipia; Arabuko Sokoke Santschi, 1919a (Mt. Kenya; Kijabe) Santschi, 1926b (Londiani) Santschi, 1914 (Ramisi River)
Camponotus foraminosus chrysogaster Forel 1907 Camponotus galla Forel 1894 Forel, 1907a (Lake Turkana) Camponotus jeanneli Santschi 1914 Camponotus kersteni Gerstäcker 1871 Camponotus lilianae Forel 1913 Camponotus maculatus (Fabricius 1782) Camponotus maculatus (Fabricius 1782) Camponotus orinobates Santschi 1919 Camponotus orinobates Santschi 1919 Camponotus pompeius Forel 1886 Camponotus posticus Santschi 1926 Camponotus robecchii troglodytes Forel 1894 Santschi, 1914 (Kikuyu Escarpment) Forel, 1907a (Lake Turkana) Santschi, 1914 (Mombasa; Likoni; Tchania River) Santschi, 1935 (Kitale) Santschi, 1914 (Mbuyuni; Taveta) Gerstäcker, 1871 (Mombasa); Gerstäcker, 1873 (Mombasa); Forel, 1907b (Lamu; Manda); Santschi, 1914 (Tiwi; Mombasa; Shimoni; Amboni River; Nairobi; Rift Valley; Nakuru; Kijabe; Massai steppes); Santschi, 1935 (Mt. Elgon); Espira, 2001 (Kakamega); Hita Garcia et al., 2009 (Kakamega) Camponotus pompeius Forel 1886 Hita Garcia et al., 2009 (Kakamega) Camponotus robecchii troglodytes Forel 1894 Santschi, 1926b (Londiani) Santschi, 1914 (Ramisi River)
Forel 1907 Camponotus galla Forel 1894 Forel, 1907a (Lake Turkana) Camponotus jeanneli Santschi 1914 Camponotus kersteni Gerstäcker 1871 Camponotus lilianae Forel 1913 Camponotus maculatus (Fabricius 1782) Gerstäcker, 1871 (Mombasa); Gerstäcker, 1873 (Mombasa); Forel, 1907b (Lamu; Manda); Santschi, 1914 (Tiwi; Mombasa; Shimoni; Amboni River; Nairobi; Rift Valley; Nakuru; Kijabe; Massai steppes); Santschi, 1935 (Mt. Elgon); Espira, 2001 (Kakamega); Hita Garcia et al., 2009 (Kakamega); Hita Garcia et al., 2009 (Kakamega) Camponotus pompeius Forel 1886 Camponotus posticus Santschi 1926 Camponotus robecchii troglodytes Forel 1894 Camponotus River) Santschi, 1914 (Ramisi River)
Camponotus jeanneli Santschi 1914 Camponotus kersteni Gerstäcker 1871 Camponotus lilianae Forel 1913 Camponotus maculatus (Fabricius 1782) Camponotus maculatus (Fabricius 1782) Camponotus maculatus (Fabricius 1782) Camponotus posticus Santschi 1919 Camponotus posticus Santschi 1926 Camponotus maculatus (Fabricius 1782) Camponotus posticus Santschi 1914 Camponotus maculatus (Fabricius 1782) Camponotus posticus Santschi 1914 Camponotus posticus Santschi 1926 Camponotus robecchii troglodytes Forel 1894 Camponotus posticus Santschi 1926 Camponotus robecchii troglodytes Forel 1894
Camponotus kersteni Gerstäcker 1871 Camponotus lilianae Forel 1913 Camponotus maculatus (Fabricius 1782) Camponotus maculatus (Fabricius 1782) Camponotus maculatus (Fabricius 1782) Camponotus maculatus (Fabricius 1782) Gerstäcker, 1871 (Mombasa); Gerstäcker, 1873 (Mombasa); Forel, 1907b (Lamu; Manda); Santschi, 1914 (Tiwi; Mombasa; Shimoni; Amboni River; Nairobi; Rift Valley; Nakuru; Kijabe; Massai steppes); Santschi, 1935 (Mt. Elgon); Espira, 2001 (Kakamega); Hita Garcia et al., 2009 (Kakamega); Laikipia; Arabuko Sokoke Santschi, 1919a (Mt. Kenya; Kijabe) Camponotus porrisii Forel 1886 Camponotus pompeius Forel 1886 Camponotus posticus Santschi 1926 Camponotus robecchii troglodytes Forel 1894 Santschi, 1914 (Ramisi River)
Camponotus lilianae Forel 1913 Camponotus maculatus (Fabricius 1782) Gerstäcker, 1871 (Mombasa); Gerstäcker, 1873 (Mombasa); Forel, 1907b (Lamu; Manda); Santschi, 1914 (Tiwi; Mombasa; Shimoni; Amboni River; Nairobi; Rift Valley; Nakuru; Kijabe; Massai steppes); Santschi, 1935 (Mt. Elgon); Espira, 2001 (Kakamega); Hita Garcia et al., 2009 (Kakamega); Laikipia; Arabuko Sokoke Santschi, 1919a (Mt. Kenya; Kijabe) Camponotus perrisii Forel 1886 Camponotus pompeius Forel 1886 Camponotus posticus Santschi 1926 Camponotus robecchii troglodytes Forel 1894 Santschi, 1914 (Ramisi River)
Camponotus maculatus (Fabricius 1782) Gerstäcker, 1871 (Mombasa); Gerstäcker, 1873 (Mombasa); Forel, 1907b (Lamu; Manda); Santschi, 1914 (Tiwi; Mombasa; Shimoni; Amboni River; Nairobi; Rift Valley; Nakuru; Kijabe; Massai steppes); Santschi, 1935 (Mt. Elgon); Espira, 2001 (Kakamega); Hita Garcia et al., 2009 (Kakamega); Laikipia; Arabuko Sokoke Santschi, 1919a (Mt. Kenya; Kijabe) Camponotus perrisii Forel 1886 Hita Garcia et al., 2009 (Kakamega) Camponotus posticus Santschi 1926 Hita Garcia et al., 2009 (Kakamega) Camponotus posticus Santschi 1926 Santschi, 1926b (Londiani) Camponotus robecchii troglodytes Forel 1894 Santschi, 1914 (Ramisi River)
(Mombasa); Forel, 1907b (Lamu; Manda); Santschi, 1914 (Tiwi; Mombasa; Shimoni; Amboni River; Nairobi; Rift Valley; Nakuru; Kijabe; Massai steppes); Santschi, 1935 (Mt. Elgon); Espira, 2001 (Kakamega); Hita Garcia et al., 2009 (Kakamega); Laikipia; Arabuko Sokoke Santschi, 1919a (Mt. Kenya; Kijabe) Camponotus perrisii Forel 1886 Hita Garcia et al., 2009 (Kakamega) Camponotus pompeius Forel 1886 Hita Garcia et al., 2009 (Kakamega) Camponotus posticus Santschi 1926 Santschi, 1926b (Londiani) Camponotus robecchii troglodytes Forel 1894 Santschi, 1914 (Ramisi River)
Camponotus perrisii Forel 1886 Hita Garcia et al., 2009 (Kakamega) Camponotus pompeius Forel 1886 Hita Garcia et al., 2009 (Kakamega) Camponotus posticus Santschi 1926 Santschi, 1926b (Londiani) Camponotus robecchii troglodytes Forel 1894 Santschi, 1914 (Ramisi River)
Camponotus pompeius Forel 1886 Hita Garcia et al., 2009 (Kakamega) Camponotus posticus Santschi 1926 Santschi, 1926b (Londiani) Camponotus robecchii troglodytes Forel 1894 Santschi, 1914 (Ramisi River)
Camponotus posticus Santschi 1926 Santschi, 1926b (Londiani) Camponotus robecchii troglodytes Forel 1894 Santschi, 1914 (Ramisi River)
Camponotus robecchii troglodytes Forel 1894 Santschi, 1914 (Ramisi River)
Camponotus rubrines (Latreille 1802) Espira 2001 (Kakamega): Hita Garcia et al. 2009
(Kakamega)
Camponotus rufoglaucus (Jerdon 1851) Young et al., 1997 (Laikipia); Espira, 2001 (Kakamega); Hita Garcia et al., 2009 (Kakamega)
Camponotus schoutedeni Forel 1911 Forel, 1907b (Éast Africa); Santschi, 1914 (Likoni; Shimoni)
Camponotus sericeus (Fabricius 1798) Santschi, 1914 (Mt. Kenya; Kisumu; Fort Hall; Tchania River; Likoni); Hita Garcia et al., 2009 (Kakamega); Laikipia; Arabuko Sokoke
Camponotus sexpunctatus Forel 1894 Santschi, 1914 (Kibwezi)
Camponotus solon Forel 1886 Hita Garcia et al., 2009 (Kakamega)
Camponotus somalinus André 1887 Santschi, 1914 (Taveta); Menozzi, 1927; Santschi, 1935 (Turkana; Taveta; Patta; Mombasa); Laikipia
Camponotus somalinus pattensis Forel Forel, 1907b (Patta) 1907
Camponotus thraso negus Forel 1907 Forel, 1907b (Mt. Karoli)

Species	Reference for Kenya
Camponotus viri Santschi 1915	Santschi, 1915 (Mombasa)
Camponotus vividus (F. Smith 1858)	Espira, 2001 (Kakamega); Hita Garcia et al., 2009 (Kakamega)
Camponotus zimmermanni pansus Santschi 1926	Santschi, 1926a (Taveta)
Camponotus KE01	Hita Garcia et al., 2009 (Kakamega; as C. FHG 2)
Camponotus KE02	Hita Garcia et al., 2009 (Kakamega; as C. FHG 4)
Camponotus KE03	Hita Garcia et al., 2009 (Kakamega; as C. FHG 10)
Camponotus KE04	Hita Garcia et al., 2009 (Kakamega; as C. FHG 11)
Camponotus KE05	Hita Garcia et al., 2009 (Kakamega; as C. FHG 20)
Camponotus KE06	Hita Garcia et al., 2009 (Kakamega; as C. FHG 21)
Camponotus KE07	Hita Garcia et al., 2009 (Kakamega; as C. FHG 23)
Camponotus KE08	Kakamega
Camponotus KE09	Kakamega
Lepisiota affinis (Santschi 1937)	Santschi, 1937
Lepisiota canescens (Emery 1897)	Santschi, 1914 (Ramisi River; Kikuyu Escarpment); Menozzi, 1927; Young et al., 1997 (Laikipia); Hita Garcia et al., 2009 (Kakamega)
Lepisiota capensis (Mayr 1862)	Forel, 1907b; Espira, 2001 (Kakamega); Hita Garcia <i>et al.</i> , 2009 (Kakamega); Laikipia
Lepisiota capensis simplex (Forel 1892)	Santschi, 1914 (Ramisi River)
Lepisiota crinita (Mayr 1895)	Espira, 2001 (Kakamega); Hita Garcia et al., 2009 (Kakamega)
Lepisiota depressa (Santschi 1914)	Santschi, 1914 (Ramisi River)
Lepisiota hirsuta (Santschi 1914)	Santschi, 1914 (Molo, Mau Escarpment)
Lepisiota incisa (Forel 1913)	Santschi, 1914 (Kijabe); Wheeler, 1922
Lepisiota KE01	Kakamega
Lepisiota KE02	Hita Garcia <i>et al.</i> , 2009 (Kakamega; as <i>L. capensis anceps</i>); Laikipia
Lepisiota KE03	Hita Garcia et al., 2009 (Kakamega; as L. FHG 3)
Lepisiota KE04	Hita Garcia et al., 2009 (Kakamega; as L. FHG 4)
Lepisiota KE05	Hita Garcia et al., 2009 (Kakamega; as L. FHG 5)
Lepisiota KE06	Hita Garcia et al., 2009 (Kakamega; as L. FHG 6)
Lepisiota KE07	Hita Garcia <i>et al.</i> , 2009 (Kakamega; as <i>L.</i> FHG 8); Laikipia
Lepisiota KE08	Laikipia .
Lepisiota KE09	Arabuko Sokoke
Lepisiota KE10	Kakamega
Lepisiota KE11	Kakamega
Lepisiota KE12	Arabuko Sokoke
Lepisiota KE13	Arabuko Sokoke
Lepisiota KE14	Laikipia

Species	Reference for Kenya
Lepisiota KE15	Maasai Mara
Lepisiota KE16	Laikipia
Lepisiota KE17	Kakamega; Laikipia; Mao Forest
Lepisiota KE18	Laikipia
Lepisiota KE19	Kakamega
Lepisiota KE20	Arabuko Sokoke
Lepisiota KE21	Arabuko Sokoke
Nylanderia boltoni LaPolla & Fisher 2011	Hita Garcia <i>et al.</i> , 2009 (Kakamega; as <i>P.</i> FHG 1); LaPolla <i>et al.</i> 2011b (Kakamega)
Nylanderia bourbonica (Forel 1886)	Forel, 1907
Nylanderia silvula LaPolla & Fisher 2011	Hita Garcia <i>et al.</i> , 2009 (Kakamega; as <i>P.</i> FHG 4); LaPolla <i>et al.</i> 2011b (Kakamega)
Nylanderia jaegerskioeldi (Mayr 1904)	Santschi, 1914 (Tanga); Santschi, 1915
Oecophylla longinoda (Latreille 1802)	Gerstäcker, 1871 (Mombasa); Gerstäcker, 1873 (Mombasa); Forel, 1911 (Mombasa); Arabuko Sokoke
Oecophylla longinoda textor Wheeler 1922	Santschi, 1914 (Likoni et Cheteni; Tiwi)
Paraparatrechina brunnella LaPolla & Cheng 2010	Hita Garcia <i>et al.</i> , 2009 (Kakamega; as <i>P.</i> FHG 3); LaPolla <i>et al.</i> 2010b (Kakamega)
Paraparatrechina umbranatis LaPolla & Cheng 2010	Hita Garcia <i>et al.</i> , 2009 (Kakamega; as <i>P.</i> FHG 2); LaPolla <i>et al.</i> 2010b (Kakamega)
Paraparatrechina weissi (Santschi 1910)	LaPolla, 2004b; Hita Garcia et al., 2009 (Kakamega; as Pseudolasius weissi)
Paratrechina longicornis (Latreille 1802)	Santschi, 1914 (Tanga); Wetterer, 2008 (Nairobi); Arabuko Sukoke, Malindi
Phasmomyrmex KE01	Hita Garcia et al., 2009 (Kakamega; as P. wolfi)
Plagiolepis alluaudii Emery 1894	Santschi, 1920a (Likoni)
Plagiolepis brunni Mayr 1895	Santschi, 1914 (Ramisi River; Shimoni); Kakamega
Plagiolepis decora Santschi 1914	Kakamega
Plagiolepis jouberti Forel 1910	Santschi, 1914 (Shimoni)
Plagiolepis pictipes Santschi 1914	Santschi, 1914 (Mbuyuni)
Plagiolepis KE01	Hita Garcia <i>et al.</i> , 2009 (Kakamega; as <i>P.</i> FHG 1)
Polyrhachis gagates F. Smith 1858	Gerstäcker, 1871 (Mombasa); Gerstäcker, 1873 (Mombasa); Santschi, 1914 (Bura; Voi); Menozzi, 1927; Bolton, 1973 (Diani Beach; Merifano); Arabuko Sokoke
Polyrhachis latispina Emery 1925	Espira, 2001 (Kakamega); Hita Garcia et al., 2009 (Kakamega)
Polyrhachis lestoni Bolton 1973	Hita Garcia et al., 2009 (Kakamega)
Polyrhachis medusa Forel 1897	Santschi, 1914 (Ramisi River; Voi); Bolton, 1973 (Mombasa)
Polyrhachis militaris (Fabricius 1782)	Santschi, 1914 (Taveta); Bolton, 1973 (Taveta; Lake Victoria); Espira, 2001 (Kakamega); Hita Garcia <i>et al.</i> , 2009 (Kakamega)

Species	Reference for Kenya
Polyrhachis schistacea (Gerstäcker 1859)	Gerstäcker, 1871 (Mombasa); Gerstäcker, 1873 (Mombasa); Forel, 1911 (Lake Victoria); Santschi, 1914 (Tiwi; Gazi; Bura; Mombasa; Mbuyuni); Menozzi, 1927; Bolton, 1973 (Fort Hall; Ngabana; Gazi; Diani Beach; Miongabe); Kakamega; Arabuko Sokoke
Polyrhachis schlueteri Forel 1886	Santschi, 1914 (Voi; Taveta); Bolton, 1973 (Taveta)
Polyrhachis spinicola Forel 1894	Bolton, 1973 (Kibwesi)
Polyrhachis viscosa F. Smith 1858	Santschi, 1914 (Voi; Bura); Bolton, 1973; Laikipia
Polyrhachis KE01	Hita Garcia et al., 2009 (Kakamega; as P. FHG 4)
Tapinolepis KE01	Nairobi
Subfamily Leptanillinae	
Leptanilla KE01	Hita Garcia et al., 2009 (Kakamega)
Subfamily Myrmicinae	
Atopomyrmex mocquerysi André 1889	Santschi, 1914 (Voi); Bolton, 1981a (Kibwesi); Hita
Baracidris pilosa Fernandez, 2003	Garcia et al., 2009 (Kakamega) Fernandez, 2003 (Embu)
Calyptomyrmex brunneus Arnold 1948	Hita Garcia et al., 2009 (Kakamega)
Calyptomyrmex clavatus Weber 1952	Weber 1952; Bolton, 1981b; Kakamega
Calyptomyrmex duhun Bolton 1981	Bolton, 1981b (Kaimosi);Hita Garcia et al., 2009 (Kakamega)
Calyptomyrmex foreli Emery 1915	Kakamega
Calyptomyrmex piripilis Santschi 1913	Weber, 1952; Bolton, 1981b; Espira, 2001 (Kakamega); Hita Garcia et al., 2009 (Kakamega)
Calyptomyrmex tensus Bolton 1981	Espira, 2001 (Kakamega); Hita Garcia et al., 2009 (Kakamega)
Cardiocondyla emeryi Forel 1881	Bolton, 1982 (Embu); Hita Garcia et al., 2009 (Kakamega)
Cardiocondyla obscurior Wheeler 1929	Seifert, 2003 (Kajiado)
Cardiocondyla wroughtonii (Forel 1890)	Laikipia
Cardiocondyla KE01	Hita Garcia <i>et al.</i> , 2009 (Kakamega; as <i>C. shuckardi</i>)
Cardiocondyla KE02	Hita Garcia et al., 2009 (Kakamega; as C. FHG 3)
Carebara alluaudi (Santschi 1914)	Santschi, 1914 (Shimoni; Kijabe); Weber, 1950 (Shimoni; Kijabe)
Carebara distincta (Bolton & Belshaw 1993)	Hita Garcia et al., 2009 (Kakamega)
Carebara elmenteitae (Patrizi 1948)	Patrizi, 1948 (Lake Elmenteita); Hita Garcia et al., 2009 (Kakamega)
Carebara jeanneli (Santschi 1913)	Santschi 1913c; Santschi, 1914 (Shimoni)
Carebara octata (Bolton & Belshaw 1993)	Bolton & Belshaw, 1993 (Lamu)
Carebara perpusilla concedens (Santschi 1914)	Santschi, 1914 (Likoni et Cheteni)

Species	Reference for Kenya
Carebara pisinna (Bolton & Belshaw 1993)	Bolton & Belshaw, 1993 (Ruaraka)
Carebara polita (Santschi 1914)	Santschi, 1914 (Blue Post Hotel, Kikuyu); Consani, 1951; Hita Garcia et al., 2009 (Kakamega)
Carebara rara (Bolton & Belshaw 1993)	Bolton & Belshaw, 1993 (Embu); Hita Garcia et al., 2009 (Kakamega)
Carebara thoracica (Weber 1950)	Weber, 1950 (southern Kenya, at border to Tanzania); Hita Garcia <i>et al.</i> , 2009 (Kakamega)
Carebara vidua F. Smith 1858	Santschi, 1912; Santschi, 1914 (Bura; Kibwezi); Lepage & Darlington, 1984 (Rift Valley); Robertson & Villet, 1989; Laikipia
Carebara KE01	Hita Garcia et al., 2009 (Kakamega; as C. GF 4)
Carebara KE02	Hita Garcia et al., 2009 (Kakamega; as C. GF 5)
Carebara KE03	Hita Garcia et al., 2009 (Kakamega; as C. GF 6)
Carebara KE04	Hita Garcia et al., 2009 (Kakamega; as C. GF 7)
Carebara KE05	Hita Garcia et al., 2009 (Kakamega; as C. GF 8)
Carebara KE06	Hita Garcia et al., 2009 (Kakamega; as C. GF 9)
Carebara KE07	Arabuko Sokoke
Carebara KE08	Arabuko Sokoke
Cataulacus brevisetosus Forel 1901	Bolton, 1974a (Kibwesi); Hita Garcia <i>et al.</i> , 2009 (Kakamega)
Cataulacus egenus Santschi 1911	Espira, 2001 (Kakamega); Hita Garcia <i>et al.</i> , 2009 (Kakamega)
Cataulacus guineensis Smith 1853	Kakamega
Cataulacus intrudens (F. Smith 1876)	Bolton, 1974a (Witu; Diani Beach; Kwale Forest); Hita Garcia <i>et al.</i> , 2009 (Kakamega)
Cataulacus jeanneli Santschi 1914	Santschi, 1914 (Gazi); Bolton, 1974a (Gazi); Bolton, 1982 (Gazi); Kakamega
Cataulacus kenyensis Santschi 1935	Santschi, 1935 (Nairobi); Bolton, 1974a (Nairobi); Bolton, 1982 (Nairobi)
Cataulacus lujae Forel 1911	Hita Garcia et al., 2009 (Kakamega)
Cataulacus moloch Bolton 1982	Espira, 2001 (Kakamega)
Cataulacus pullus Santschi 1910	Santschi, 1914 (Voi); Hita Garcia <i>et al.</i> , 2009 (Kakamega)
Cataulacus pygmaeus André 1890	Bolton, 1974a (Mgombe)
Cataulacus striativentris Santschi 1924	Santschi, 1937; Bolton, 1974a; Hita Garcia et al., 2009 (Kakamega)
Cataulacus tardus Santschi 1914	Kakamega
Cataulacus traegaordhi Santschi 1914	Hita Garcia et al., 2009 (Kakamega)
Cataulacus vorticus Bolton 1974	Hita Garcia et al., 2009 (Kakamega)
Cataulacus wissmannii Forel 1894	Santschi, 1914 (Voi); Bolton, 1974 (Voi)
Crematogaster aegyptiaca turkanensis Santschi 1935	Santschi, 1935 (Turkana)
Crematogaster africana Mayr 1895	Espira, 2001 (Kakamega); Hita Garcia <i>et al.</i> , 2009 (Kakamega)
Crematogaster alulai Emery 1901	Santschi, 1914 (Shimoni)

Crematogaster amabilis Santschi 1911 Crematogaster amabilis retiaria Santschi 1933 Crematogaster bequaerti modica Santschi 1926 Crematogaster bequaerti mutabilis Santschi 1914 Crematogaster buchneri uasina Santschi, 1935 Crematogaster castanea F. Smith 1858 Crematogaster castanea aquila Forel 1907 Crematogaster castanea bruta Reference for Kenya Santschi, 1914 (Rift Valley; Kijabe; Mau Escarpment) Santschi, 1933 (Kiambu) Santschi, 1937 Santschi, 1937 Santschi, 1937 Santschi, 1914 (Lumbwa) Santschi, 1935 (Kitale) Forel, 1907b (Lamu); Young et al., 1997 (Laikipia) Forel 1907a (Lake Turkana); Santschi, 1914 (Naivasha; Nairobi; Voi) Santschi, 1914 (Naivasha)
Escarpment) Crematogaster amabilis retiaria Santschi 1933 Santschi, 1933 (Kiambu) Crematogaster bequaerti modica Santschi 1926 Crematogaster bequaerti mutabilis Santschi 1914 Crematogaster buchneri uasina Santschi, 1935 Crematogaster castanea F. Smith 1858 Crematogaster castanea aquila Forel 1907 Crematogaster castanea bruta Escarpment) Santschi, 1933 (Kiambu) Santschi, 194 (Lumbwa) Santschi, 1914 (Lumbwa) Santschi, 1935 (Kitale) Forel, 1907b (Lamu); Young et al., 1997 (Laikipia) Forel 1907a (Lake Turkana); Santschi, 1914 (Naivasha; Nairobi; Voi) Santschi, 1914 (Naivasha)
Crematogaster bequaerti modica Santschi 1926 Crematogaster bequaerti mutabilis Santschi 1914 Crematogaster buchneri uasina Santschi, 1935 Crematogaster castanea F. Smith 1858 Crematogaster castanea aquila Forel 1907 Crematogaster castanea bruta Santschi, 1935 (Kitale) Santschi, 1935 (Kitale) Forel, 1907b (Lamu); Young et al., 1997 (Laikipia) Forel 1907a (Lake Turkana); Santschi, 1914 (Naivasha; Nairobi; Voi) Santschi, 1914 (Naivasha)
Santschi 1926 Crematogaster bequaerti mutabilis Santschi 1914 Crematogaster buchneri uasina Santschi, 1935 Crematogaster castanea F. Smith 1858 Crematogaster castanea aquila Forel 1907 Crematogaster castanea bruta Santschi, 1914 (Lumbwa) Santschi, 1935 (Kitale) Forel, 1907b (Lamu); Young et al., 1997 (Laikipia) Forel 1907a (Lake Turkana); Santschi, 1914 (Naivasha; Nairobi; Voi) Santschi, 1914 (Naivasha)
Santschi 1914 Crematogaster buchneri uasina Santschi, 1935 Crematogaster castanea F. Smith 1858 Crematogaster castanea aquila Forel 1907 Crematogaster castanea bruta Santschi, 1935 (Kitale) Forel, 1907b (Lamu); Young et al., 1997 (Laikipia) Forel 1907a (Lake Turkana); Santschi, 1914 (Naivasha; Nairobi; Voi) Santschi, 1914 (Naivasha)
Santschi, 1935 Crematogaster castanea F. Smith 1858 Crematogaster castanea aquila Forel 1907 Crematogaster castanea bruta Forel, 1907b (Lamu); Young et al., 1997 (Laikipia) Forel 1907a (Lake Turkana); Santschi, 1914 (Naivasha; Nairobi; Voi) Santschi, 1914 (Naivasha)
1858 (Laikipia) Crematogaster castanea aquila Forel 1907 (Naivasha; Nairobi; Voi) Crematogaster castanea bruta (Naivasha) (Laikipia) Forel 1907a (Lake Turkana); Santschi, 1914 (Naivasha; Nairobi; Voi) Santschi, 1914 (Naivasha)
1907 (Naivasha; Nairobi; Voi) Crematogaster castanea bruta Santschi, 1914 (Naivasha)
Santschi 1926
Crematogaster castanea ferruginea Santschi, 1914 (Nairobi; Blue Post Hotel; Tchania River); Santschi, 1935 (Mt. Elgon; Mt. Kenya)
Crematogaster castanea inversa Forel Forel 1907b (Manda Island; Patta); Santschi, 1907 1914 (Kisumu)
Crematogaster castanea mediorufa Santschi, 1914 (Tiwi) Forel 1907
Crematogaster castanea ulugurensis Santschi, 1914 (Nairobi; Blue Post Hotel; Tchania River)
Crematogaster chiarinii Emery 1881 Santschi, 1914 (Lusinga Island)
Crematogaster chiarinii bayeri Santschi 1926b (Kerio River) Santschi 1926
Crematogaster clariventris Mayr 1895 Hita Garcia et al., 2009 (Kakamega)
Crematogaster concave Emery 1899 Karavaiev, 1931 (Naivasha); Hita Garcia et al., 2009 (Kakamega)
Crematogaster excisa lacustris Santschi, 1914n (Lusinga Island) Santschi 1914
Crematogaster foraminiceps Santschi 1913 Santschi, 1914 (Nairobi; Burgurett River; Amboni River; Voi); Santschi, 1935 (Nairobi; Mt. Kenya)
Crematogaster foraminiceps mirmillo Santschi, 1935 (Mt. Elgon) Santschi 1935
Crematogaster gabonensis Emery Espira, 2001 (Kakamega); Hita Garcia et al., 2009 (Kakamega)
Crematogaster gambiensis André 1899 Forel, 1907a (Mt. Nyro); Santschi, 1935 (Mt. Karoli); Espira, 2001 (Kakamega); Hita Garcia et al., 2009 (Kakamega)
Crematogaster gerstaeckeri Dalla Gerstäcker, 1871 (Mombasa); Gerstäcker, 1873 (Mombasa)
Crematogaster gerstaeckeri pulla Santschi, 1914 (Mbuyuni; Taveta) Wheeler 1922
Crematogaster gerstaeckeri sjostedti Mayr 1907 Santschi, 1935 (Thika Fall, Kikuyu); Santschi, 1937; Young et al., 1997 (Laikipia); Stanton et al., 1999 (Laikipia); Palmer et al., 2000 (Laikipia); Palmer et al., 2002 (Laikipia); Palmer, 2004 (Laikipia); Stanton & Palmer, 2011 (Laikipia)
Crematogaster jeanneli Santschi 1914 Santschi, 1914 (Tchania River); Santschi, 1937
Crematogaster kachelibae Arnold 1954 Arnold, 1954 (Kacheliba)

Species	Reference for Kenya
Crematogaster litoralis Arnold 1955 Crematogaster mimosae Santschi 1914	Arnold, 1955 (Diani beach); Hita Garcia et al., 2009 (Kakamega) Santschi, 1914 (Mt. Kenya); Young et al., 1997 (Laikipia); Stanton et al., 1999 (Laikipia); Palmer et al., 2000 (Laikipia); Palmer et al., 2002 (Laikipia); Palmer, 2004 (Laikipia); Stanton & Palmer, 2011 (Laikipia)
Crematogaster mimosae tenuipilis Santschi 1937	Santschi 1937
Crematogaster nigriceps Emery 1897	Young et al., 1997 (Laikipia); Stanton et al., 1999 (Laikipia); Palmer et al., 2000 (Laikipia); Palmer et al., 2002 (Laikipia); Palmer, 2004 (Laikipia); Stanton & Palmer, 2011 (Laikipia)
Crematogaster phoenix Santschi 1921	Santschi, 1937
Crematogaster rectinota Forel 1913	Santschi, 1914 (Ramisi River)
Crematogaster rugosa André 1895	Espira, 2001 (Kakamega); Hita Garcia et al., 2009
Crematogaster stadelmanni Mayr 1895	(Kakamega) Forel, 1911 (Lake Victoria); Espira, 2001 (Kakamega); Hita Garcia <i>et al.</i> , 2009 (Kakamega)
Crematogaster striatula horatii Santschi 1937	Santschi 1937; Espira, 2001 (Kakamega)
Crematogaster vulcania Santschi 1913	Santschi, 1913b; Santschi, 1914 (Longonot);
Crematogaster wellmani Forel 1909	Karavaiev, 1931 (Naivasha) Espira, 2001 (Kakamega); Hita Garcia <i>et al.</i> , 2009 (Kakamega)
Crematogaster KE01	Hita Garcia et al., 2009 (Kakamega; as C. FHG 1)
Crematogaster KE02	Hita Garcia et al., 2009 (Kakamega; as C. FHG 4)
Crematogaster KE03	Hita Garcia et al., 2009 (Kakamega; as C. FHG 7)
Crematogaster KE04	Hita Garcia et al., 2009 (Kakamega; as C. FHG 8)
Crematogaster KE05	Hita Garcia et al., 2009 (Kakamega; as C. FHG 9)
Crematogaster KE06	Hita Garcia et al., 2009 (Kakamega; as C. FHG 10)
Crematogaster KE07	Hita Garcia et al., 2009 (Kakamega; as C. FHG 11)
Crematogaster KE08	Kakamega
Crematogaster KE09	Kakamega
Crematogaster KE10	Kakamega
Crematogaster KE11	Kakamega
Crematogaster KE12	Kakamega
Cyphoidris spinosa Weber 1952	Espira, 2001 (Kakamega); Hita Garcia et al., 2009
Decamorium decem (Forel 1913)	(Kakamega) Weber, 1952; Espira, 2001 (Kakamega); Hita Garcia <i>et al.</i> , 2009 (Kakamega)
Decamorium KE01	Arabuko Sokoke; Kwale
Dicroaspis KE01	Espira, 2001 (Kakamega)
Melissotarsus emeryi Forel 1907	Santschi, 1914 (Taveta); Bolton, 1982 (Muguga; Taveta); Espira, 2001 (Kakamega); Hita Garcia et al., 2009 (Kakamega)

Species	Reference for Kenya
Melissotarsus weissi Santschi 1910	Espira, 2001 (Kakamega); Hita Garcia <i>et al.</i> , 2009 (Kakamega)
Meranoplus inermis Emery 1895	Bolton, 1981b (Magombo-Kisii; Mtito Andei) Hita Garcia <i>et al.</i> , 2009 (Kakamega); Laikipia; Arabuko Sokoke
Meranoplus magrettii André 1884	Bolton, 1981b (Mombasa; Bissell; Shimba Hills; Olkiloriti; Kajiado); Laikipia; Arabuko Sokoke
Messor angularis Santschi 1928	Santschi, 1914 (Naivasha); Bolton, 1982 (Naivasha; Tana River; Olikoriti; Kajiado; Bissel; Isiolo); Espira, 2001 (Kakamega); Laikipia
Messor cephalotes (Emery 1895)	Santschi, 1912 (Nakuru); Santschi, 1914 (Nakuru; Tchania-Kamiti); Bolton, 1982 (Nakuru; Lake Ngunga; Kericho; Athi River; Olikoriti; Kajiado); Laikipia
Messor ferreri Collingwood 1993	Ferrer & Collingwood, 1993 (Mt. Elgon)
Messor galla (Mayr 1903)	Bolton, 1982 (Nakuru; Marsuvit; Tsavo East; Maralal)
Microdaceton exornatum Santschi 1913	Patrizi, 1947 (Masai Reserve); Weber, 1952
Microdaceton tibialis Weber 1952	Espira, 2001 (Kakamega); Hita Garcia <i>et al.</i> , 2009 (Kakamega)
Monomorium afrum André1884	Santschi, 1914 (Tiwi; Samburu); Bolton, 1987 (Kora); Hita Garcia <i>et al.</i> , 2009 (Kakamega); Laikipia
Monomorium arboretum Weber 1943	Bolton, 1987 (Narok; Embu; Ishiara; Kirimiri Forest; Taita Hills); Espira, 2001 (Kakamega); Hita Garcia <i>et al.</i> , 2009 (Kakamega)
Monomorium bicolour Emery 1887	Bolton, 1987 (Kora); Hita Garcia et al., 2009 (Kakamega); Laikipia
Monomorium cryptobium (Santschi 1921)	Hita Garcia et al., 2009 (Kakamega)
Monomorium destructor (Jerdon 1851)	Wetterer, 2009 (Mombasa); Laikipia
Monomorium draxocum Bolton 1987	Hita Garcia et al., 2009 (Kakamega)
Monomorium elgonense (Santschi 1935)	Santschi, 1935 (Mt. Elgon); Bolton, 1987 (Mt. Elgon; Embu); Espira, 2001 (Kakamega); Hita Garcia <i>et al.</i> , 2009 (Kakamega)
Monomorium exiguum Forel 1894	Bolton, 1987 (Kora)
Monomorium hanneli Forel 1907	Santschi, 1914 (Naivasha); Bolton, 1987 (Naivasha; Narok; Taita Hills; Kilifi); Heterick, 2006 (Naivasha; Kilifi); Hita Garcia et al., 2009 (Kakamega)
Monomorium holothir Bolton 1987	Bolton, 1987 (Lake Baringo)
Monomorium iyenasu Bolton 1987	Hita Garcia et al., 2009 (Kakamega)
Monomorium madecassum Forel 1905	Bolton, 1987 (Narok; Hita Garcia <i>et al.</i> , 2009 (Kakamega); Laikipia
Monomorium malatu Bolton 1987	Hita Garcia et al., 2009 (Kakamega)
Monomorium manir Bolton 1987	Bolton, 1987 (Kora)
Monomorium mictilis Forel 1910	Bolton, 1987 (Tana River; Galole); Hita Garcia et al., 2009 (Kakamega)
Monomorium mirandum Arnold 1955	Arnold, 1955 (Diani beach); Bolton, 1987 (Diani Beach); Arabuko Sokoke

Species	Reference for Kenya
Monomorium modestum Santschi 1936	Bolton, 1987 (Tana River)
Monomorium nitidiventre Emery 1893	Santschi, 1914 (Naivasha)
Monomorium osiridis Santschi 1915	Santschi, 1915 (Bura); Bolton, 1987 (Bura; Kora); Arabuko Sokoke
Monomorium pallidipes Forel 1910	Santschi, 1914 (Nairobi); Laikipia
Monomorium parvinode Forel 1894	Laikipia
Monomorium paternum Bolton 1987	Hita Garcia et al., 2009 (Kakamega)
Monomorium pharaonis (Linné 1758)	Bolton, 1987 (Kabete); Hita Garcia et al., 2009 (Kakamega)
Monomorium rastractum Bolton 1987	Bolton, 1987 (Kora)
Monomorium robustior Forel 1892	Bolton, 1987 (Amboseli); Heterick, 2006; Hita Garcia <i>et al.</i> , 2009 (Kakamega); Laikipia
Monomorium rosae Santschi 1920	Bolton, 1987 (Embu); Espira, 2001 (Kakamega); Hita Garcia <i>et al.</i> , 2009 (Kakamega); Laikipia
Monomorium rotundatum Santschi 1920	Hita Garcia <i>et al.</i> , 2009 (Kakamega)
Monomorium speluncarum Santschi 1914	Santschi, 1914 (Shimoni); Bolton, 1987 (Shimoni)
Monomorium spectrum Bolton 1987	Espira, 2001 (Kakamega); Hita Garcia <i>et al.</i> , 2009 (Kakamega)
Monomorium subopacum (F. Smith 1858)	Laikipia
Monomorium sutu Bolton 1987	Bolton, 1987 (Kora)
Monomorium vaguum Santschi 1930	Bolton, 1987 (Galole)
Monomorium westi Bolton 1987	Bolton, 1987 (Bura)
Monomorium KE01	Hita Garcia <i>et al.</i> , 2009 (Kakamega; as <i>M.</i> GF 17)
Monomorium KE02	Hita Garcia et al., 2009 (Kakamega; as M. GF 21)
Monomorium KE03	Kakamega
Monomorium KE04	Arabuko Sokoke
Monomorium KE05	Arabuko Sokoke
Myrmicaria distincta Santschi 1925	Santschi, 1925 (Niangnori)
Myrmicaria fusca consanguinea Santschi 1925 Myrmicaria natalensis eumenoides Gerstäcker 1871	Santschi, 1914 (Likoni; Tiwi; Ramisi River; Blue Post Hotel, Kikuyu); Santschi, 1925 (Likoni; Tiwi; Ramisi River; Blue Post Hotel, Kikuyu; Tchania River); Arabuko Sokoke Gerstäcker, 1871 (Mombasa); Gerstäcker, 1873 (Mombasa); Forel, 1911 (Mombasa); Santschi, 1935 (Mt. Elgon; Likoni; Tiwi; Gazil; Ramisi River; Kikuyu Escarpment); Espira, 2001 (Kakamega); Hita Garcia et al., 2009
Myrmicaria opaciventris Emery 1893	(Kakamega) Hita Garcia <i>et al.</i> , 2009 (Kakamega); Western
Myrmicaria opaciventris congolensis Forel 1909	Kenya Forel, 1911 (Mombasa)
Myrmicaria opaciventris obscuripes Santschi 1937	Santschi, 1937
Nesomyrmex angulatus (Mayr 1862)	Santschi, 1914 (Mombasa); Bolton, 1982 (Nairobi; Mombasa); Laikipia

Species	Reference for Kenya
Nesomyrmex cataulacoides (Snelling 1992)	Hita Garcia <i>et al.</i> , 2009 (Kakamega)
Nesomyrmex evelynae (Forel 1916)	Hita Garcia et al., 2009 (Kakamega)
Nesomyrmex humerosus (Emery 1896)	Emery, 1896b (East Africa)
Ocymyrmex celer Weber 1943	Bolton & Marsh, 1989 (Lake Baringo)
Ocymyrmex nitidulus Emery 1892	Bolton, 1981a (Kajiado); Bolton & Marsh, 1989;
	Laikipia
Ocymyrmex robecchii Emery 1892	Santschi, 1935 (Turkana)
Ocymyrmex phraxus Bolton 1981	Bolton & Marsh, 1989 (Maasai Mara)
Ocymyrmex weitzeckeri Emery 1892	Weber, 1952 (Kibweza)
Pheidole aurivillii Mayr 1896	Espira, 2001 (Kakamega); Hita Garcia et al., 2009 (Kakamega)
Pheidole crassinoda Emery 1895	Hita Garcia et al., 2009 (Kakamega); Laikipia
Pheidole crassinoda ruspolii Emery 1897	Santschi, 1914 (Mbuyuni)
Pheidole dea Santschi 1921	Hita Garcia et al., 2009 (Kakamega; as pulchella); Fischer et al., 2012 (Kakamega)
Pheidole kitschneri Forel 1910	Santschi, 1914 (Cheteni; Fort Hall; Tchania River)
Pheidole kohli Mayr 1901	Mayr, 1901 (Waboniland)
Pheidole megacephala (Fabricius 1793)	Gerstäcker, 1871 (Mbaramu); Santschi, 1914 (Shimoni; Ramisi River; Naivasha; Nairobi; Port Florence); Espira, 2001 (Kakamega); Hita Garcia et al., 2009 (Kakamega)
Pheidole megacephala rotundata Forel 1894	Santschi, 1914 (Nairobi)
Pheidole nigeriensis Santschi 1914	Hita Garcia et al., 2009 (Kakamega; as P. FHG 5)
Pheidole prelli Forel 1911	Forel, 1911 (Mombasa); Hita Garcia <i>et al.</i> , 2009 (Kakamega; as <i>P</i> . FHG 2)
Pheidole punctulata Mayr 1866	Santschi, 1914 (Nairobi); Gerstäcker, 1871 (Mbaramu); Gerstäcker, 1873 (Mbaramu)
Pheidole scabriuscula Gerstäcker 1871	Gerstäcker, 1871 (Endara); Gerstäcker, 1873 (Endara)
Pheidole sculpturata Mayr 1866	Menozzi 1927 (Waju); Hita Garcia et al., 2009 (Kakamega)
Pheidole sinaitica Mayr 1862	Santschi, 1935 (Turkana)
Pheidole speculifera Emery 1877	Santschi, 1914 (Mt. Kenya); Hita Garcia et al., 2009 (Kakamega)
Pheidole speculifera ascara Emery 1901	Santschi, 1914 (Nairobi); Santschi, 1935 (Turkana)
Pheidole strator Forel 1910	Santschi, 1914 (Shimoni; Blue Post Hotel, Kikuyu)
Pheidole teneriffana Forel 1893	Santschi, 1920b (Mombasa)
Pheidole KE01	Hita Garcia et al., 2009 (Kakamega; as P. FHG 3)
Pheidole KE02	Hita Garcia et al., 2009 (Kakamega; as P. FHG 7)
Pheidole KE03	Hita Garcia et al., 2009 (Kakamega; as P. FHG 9)
Pheidole KE04	Hita Garcia et al., 2009 (Kakamega; as P. FHG 10)
Pheidole KE05	Hita Garcia et al., 2009 (Kakamega; as P. FHG 12)
Pheidole KE06	Hita Garcia et al., 2009 (Kakamega; as P. FHG 18)

Species	Reference for Kenya
Pheidole KE07	Kakamega
Pheidole KE08	Kakamega
Pheidole KE09	Kakamega
Pheidole KE10	Laikipia
Pheidole KE11	Laikipia
Pheidole KE12	Laikipia
Pheidole KE13	Arabuko Sokoke
Pheidole KE14	Arabuko Sokoke
Pheidole KE15	Arabuko Sokoke
Pheidole KE16	Arabuko Sokoke
Pheidole KE17	Arabuko Sokoke
Pheidole KE18	Arabuko Sokoke
Pheidole KE19	Arabuko Sokoke
Pheidole KE20	Arabuko Sokoke
Pristomyrmex africanus Karavaiev 1931	Weber, 1952 (border to Tanzania); Bolton 1981a; Wang, 2003; Hita Garcia <i>et al.</i> , 2009 (Kakamega)
Pristomyrmex cribrarius Arnold 1926	Mt. Kenya; Arabuko Sokoke
Rhoptromyrmex opacus Forel 1909	Hita Garcia <i>et al.</i> , 2009 (Kakamega)
Rhoptromyrmex transversinodis Mayr 1901	Hita Garcia <i>et al.</i> , 2009 (Kakamega)
Solenopsis africana Santschi 1914	Santschi, 1914 (Blue Post Hotel, Kikuyu); Santschi, 1933 (Nairobi)
Solenopsis punctaticeps Mayr 1865	Hita Garcia et al., 2009 (Kakamega)
Solenopsis punctaticeps cleptomana Santschi 1914 Solenopsis KE01	Santschi, 1914 (Naivasha)
Solenopsis KE01	Hita Garcia et al., 2009 (Kakamega; as S. FHG 2)
Strumigenys arnoldi Forel 1913	Brown, 1954 (Eldoret); Bolton, 1983 (Eldoret); Hita Garcia et al., 2009 (Kakamega)
Strumigenys bellatrix (Bolton 2000)	Hita Garcia et al., 2009 (Kakamega)
Strumigenys bequaerti Santschi 1923	Consani, 1951 (Mau Forest); Brown, 1952 (Mau Forest)
Strumigenys cacaoensis Bolton 1971	Hita Garcia et al., 2009 (Kakamega)
Strumigenys cavinasis (Brown 1950)	Espira, 2001 (Kakamega); Hita Garcia et al., 2009 (Kakamega)
Strumigenys concolor Santschi 1914	Bolton, 2000 (Kakamega); Espira, 2001 (Kakamega); Hita Garcia <i>et al.</i> , 2009 (Kakamega)
Strumigenys dextra Brown 1954	Brown, 1954 (Busia); Espira, 2001 (Kakamega); Hita Garcia <i>et al.</i> , 2009 (Kakamega)
Strumigenys geoterra (Bolton 1983)	Hita Garcia et al., 2009 (Kakamega)
Strumigenys hensekta (Bolton 1983)	Hita Garcia et al., 2009 (Kakamega)
Strumigenys katapelta Bolton 1983	Bolton, 1983 (Embu); Espira, 2001 (Kakamega); Hita Garcia <i>et al.</i> , 2009 (Kakamega)

Species	Reference for Kenya
Strumigenys korahyla Bolton 1983	Hita Garcia et al., 2009 (Kakamega)
Strumigenys londianensis (Patrizi 1946)	Patrizi, 1946 (Londiani; Mau Forest); Brown, 1954 (Londiani; Mau Forest); Bolton, 1983 (Londiani; Mau Forest; Nyandura; Mt. Elgon); Bolton, 2000 (Londiani; Nakuru)
Strumigenys ludovici Forel 1904	Santschi, 1911 (Tanga); Bolton, 2000 (Kakamega); Espira, 2001 (Kakamega); Hita Garcia et al., 2009 (Kakamega)
Strumigenys lujae Forel 1902	Bolton, 1983 (Embu; Mau Forest; Kaimosi); Bolton, 2000 (Kakamega); Espira, 2001 (Kakamega); Hita Garcia <i>et al.</i> , 2009 (Kakamega)
Strumigenys mandibularis (Szabó 1909) Strumigenys marginata (Santschi 1914)	Bolton, 1983 (Tana River; Kilifi; Lamu; Kisumu) Santschi, 1914 (Shimoni); Bolton 1983 (Shimoni; Lamu); Bolton, 2000 (Shimoni); Kakamega
Strumigenys maynei Forel 1916	Bolton, 2000 (Laikipia)
Strumigenys minkara (Bolton 1983)	Hita Garcia et al., 2009 (Kakamega)
Strumigenys omalyx Bolton 1983	Bolton, 1983 (Tana River; Lamu); Bolton, 2000 (Tana River)
Strumigenys petiolata Bernard 1953	Espira, 2001 (Kakamega); Hita Garcia <i>et al.</i> , 2009 (Kakamega)
Strumigenys rukha Bolton 1983	Bolton, 1983 (Émbu); Espira, 2001 (Kakamega); Hita Garcia <i>et al.</i> , 2009 (Kakamega); Bolton, 2000 (Embu; Kakamega)
Strumigenys serrula Santschi 1910	Bolton, 2000 (Kakamega); Hita Garcia et al., 2009 (Kakamega)
Strumigenys simony Emery 1895	Santschi, 1913a; Santschi, 1914 (Shimoni; Likoni); Bolton, 1983 (Cheteni); Bolton, 2000 (Cheteni); Espira, 2001 (Kakamega)
Strumigenys sulumana (Bolton 1983) Strumigenys stygia Santschi 1913	Hita Garcia <i>et al.</i> , 2009 (Kakamega) Santschi, 1913a (Shimoni); Santschi, 1914 (Shimoni); Brown, 1954 (Shimoni); Bolton, 1983 (Shimoni)
Strumigenys tetragnatha (Taylor 1965)	Espira, 2001 (Kakamega); Hita Garcia <i>et al.</i> , 2009 (Kakamega)
Strumigenys tetraphanes Brown 1954	Espira, 2001 (Kakamega); Hita Garcia et al., 2009 (Kakamega)
Strumigenys thuvida (Bolton 1983)	Bolton, 1983 (Embu); Bolton, 2000 (Embu); Espira, 2001 (Kakamega); Hita Garcia <i>et al.</i> , 2009 (Kakamega)
Strumigenys truncatidens (Brown 1950)	Brown, 1950 (Lake Elmenteita); Bolton, 1983 (Narok; Nairobi; Embu)
Strumigenys KE01	Hita Garcia <i>et al.</i> , 2009 (Kakamega; as <i>Pyramica</i> GF 9)
Strumigenys KE02	Hita Garcia <i>et al.</i> , 2009 (Kakamega; as Strumigenys GF 3)
Strumigenys KE03	Hita Garcia <i>et al.</i> , 2009 (Kakamega; as Strumigenys GF 7)
Strumigenys KE04	Kakamega
Strumigenys KE05	Kakamega
Strumigenys KE06	Arabuko Sokoke
Strumigenys KE07	Arabuko Sokoke

Species	Reference for Kenya
Temnothorax cenatus (Bolton 1982)	Bolton, 1982 (Lake Nakuru; Nakuru; Lake
Torotonor bottogoi (Emony 1906)	Elmenteita); Laikipia
Terataner bottegoi (Emery 1896)	Santschi, 1914 (Voi); Bolton, 1981a (Diani Beach; Kwale); Arabuko Sokoke
Tetramorium aculeatum (Mayr 1866)	Bolton, 1980 (Kwale); Hita Garcia <i>et al.</i> , 2009 (Kakamega); Arabuko Sokoke
Tetramorium altivagans Santschi 1914	Santschi, 1914 (Kinangop, Aberdare); Bolton, 1980 (Kinangop, Aberdare); Tana River; Lake Naivasha
Tetramorium boehmei Hita Garcia & Fischer 2010	Hita Garcia <i>et al.</i> 2010b (Kakamega)
Tetramorium boltoni Hita Garcia, Fischer & Peters 2010	Hita Garcia et al., 2009 (Kakamega; as T. FHG 7); Hita Garcia et al. 2010c (Kakamega)
Tetramorium brevispinosum (Stitz 1910)	Bolton, 1976 (Kaimosi); Hita Garcia et al., 2009 (Kakamega)
Tetramorium bulawayense Forel 1913	Laikipia
Tetramorium caldarium (Roger 1857)	Santschi, 1914 (Shimoni); Bolton, 1980 (Shimoni; Diani Beach); Hita Garcia et al., 2009 (Kakamega)
Tetramorium cristatum Stitz 1910	Hita Garcia <i>et al.</i> , 2009 (Kakamega)
Tetramorium dedefra (Bolton, 1976)	Kakamega
Tetramorium delagoense Forel 1894	Bolton, 1980 (Nakuru); Espira, 2001 (Kakamega); Hita Garcia <i>et al.</i> , 2009 (Kakamega)
Tetramorium dogieli Karavaiev 1931	Karavaiev, 1931 (Naivasha); Bolton, 1980 (Naivasha)
Tetramorium edouardi Forel 1894	Santschi, 1911 (Naivasha); Santschi, 1914 (Naivasha); Santschi, 1928 (Naivasha); Bolton, 1980 (Naivasha); Hita Garcia et al., 2009 (Kakamega); Hita Garcia et al., 2010c (Mumias; Bungoma; Kakamega; Lugari; Mao Forest); Laikipia
Tetramorium eminii (Forel 1894)	Bolton, 1976 (Diani Beach); Hita Garcia <i>et al.</i> , 2009 (Kakamega)
Tetramorium gazense Arnold 1958	Espira, 2001 (Kakamega); Hita Garcia <i>et al.</i> , 2009 (Kakamega); Laikipia
Tetramorium intextum Santschi 1914	Santschi, 1914 (Blue Post Hotel, Kikuyu); Bolton, 1980 (Blue Post Hotel, Kikuyu)
Tetramorium kakamega Hita Garcia, Fischer & Peters 2010 Tetramorium kestrum Bolton 1980	Hita Garcia <i>et al.</i> , 2009 (Kakamega; as <i>T.</i> FHG 14); Hita Garcia <i>et al.</i> 2010c (Kakamega) Hita Garcia <i>et al.</i> , 2009 (Kakamega)
Tetramorium laevithorax Emery 1895	Hita Garcia et al., 2009 (Kakamega)
Tetramorium longicorne Forel 1907	Bolton, 1980 (Wamba; Namanga); Laikipia; Kwale
Tetramorium lucayanum Wheeler 1905	Hita Garcia <i>et al.</i> , 2009 (Kakamega); Wetterer, 2011 (Kakamega)
Tetramorium metactum Bolton 1980	Bolton, 1980; Espira, 2001 (Kakamega); Hita Garcia <i>et al.</i> , 2009 (Kakamega)
Tetramorium miserabile Santschi 1918	Bolton, 1980
Tetramorium nodiferum (Emery 1901)	Hita Garcia et al., 2009 (Kakamega)
Tetramorium nigrum Forel 1907	Arabuko Sokoke; Galole

Crosics	Defendance for Konya
Species	Reference for Kenya
Tetramorium pauper Forel 1907	Tana River; Galole
Tetramorium pinnipilum Bolton 1980	Espira, 2001 (Kakamega); Hita Garcia <i>et al.</i> , 2009 (Kakamega); Hita Garcia <i>et al.</i> , 2010c (Kakamega)
Tetramorium pullulum Santschi 1924	Espira, 2001 (Kakamega); Hita Garcia et al., 2009 (Kakamega)
Tetramorium quadridentatum Stitz 1910	Hita Garcia et al., 2009 (Kakamega)
Tetramorium rothschildi (Forel 1907)	Bolton, 1976 (Mt Elgon; Nairobi); Bolton, 1985; Laikipia
Tetramorium sericeiventre Emery 1877	Santschi, 1933 (Kiambou); Bolton, 1980 (Kiambou; Rift Valley; Diani Beach; Mombasa; Eburru; Kibweze); Espira, 2001 (Kakamega); Hita Garcia et al., 2009 (Kakamega); Nairobi; Maasai Mara; Laikipia; Arabuko Sokoke
Tetramorium setigerum Mayr 1901	Hita Garcia et al., 2009 (Kakamega)
Tetramorium simillimum (F. Smith 1851)	Santschi, 1914 (Shimoni); Embu; Lamu; Kilifi; Arabuko Sokoke
Tetramorium snellingi Hita Garcia, Fischer & Peters 2010 Tetramorium shilohense Forel 1913	Hita Garcia <i>et al.</i> , 2009 (Kakamega; as <i>T.</i> FHG 2); Hita Garcia <i>et al.</i> 2010a, 2010c (Kakamega) Laikipia
Tetramorium subcoecum Forel 1907	Forel 1907a (Toullo); Bolton, 1980 (Toullo); Laikipia
Tetramorium tanaense Hita Garcia, Fischer & Peters 2010 Tetramorium tenebrosum Arnold 1926	Hita Garcia <i>et al.</i> 2010c (Tana River Delta); Arabuko Sokoke Bolton, 1976 (Diani Beach)
Tetramorium viticola Weber 1943	Hita Garcia et al., 2009 (Kakamega)
Tetramorium weitzeckeri Emery 1895	Bolton, 1980; Hita Garcia <i>et al.</i> , 2009 (Kakamega); Hita Garcia <i>et al.</i> , 2010c (Athi River; Bungoma; Kakamega; Laikipia; Arabuko Sokoke; Lugari; Watamu)
Tetramorium zambezium Santschi 1939	Kakamega
Tetramorium zonacaciae (Weber 1943)	Hita Garcia et al., 2009 (Kakamega); Hita Garcia et al., 2010c (Mumias; Bungoma; Kakamega; Kiambu)
Tetramorium KE01	Hita Garcia et al., 2009 (Kakamega; as T. FHG 1)
Tetramorium KE02	Hita Garcia <i>et al.</i> , 2009 (Kakamega; as <i>T.candidum</i>)
Tetramorium KE03	Hita Garcia <i>et al.</i> , 2009 (Kakamega; as <i>T. camerunense</i>)
Tetramorium KE04	Hita Garcia et al., 2009 (Kakamega; as T. FHG 21)
Tetramorium KE05	Hita Garcia et al., 2009 (Kakamega; as T. FHG 27)
Tetramorium KE06	Hita Garcia et al., 2009 (Kakamega; as T. FHG 34)
Tetramorium KE07	Hita Garcia <i>et al.</i> , 2009 (Kakamega; as T. <i>dumezi</i> & FHG 36)
Tetramorium KE08	Hita Garcia et al., 2009 (Kakamega; as T. FHG 39)
Tetramorium KE09	Hita Garcia et al., 2009 (Kakamega; as T. FHG 40)
Tetramorium KE10	Kakamega
Tetramorium KE11	Kakamega
Tetramorium KE12	Kakamega

Species	Reference for Kenya
Tetramorium KE13	Kakamega
Tetramorium KE14	Arabuko Sokoke
Tetramorium KE15	Mt. Kenya
Tetramorium KE16	Laikipia
Tetramorium KE17	Kakamega
Tetramorium KE18	Arabuko Sokoke
Tetramorium KE19	Arabuko Sokoke
Tetramorium KE20	Arabuko Sokoke
Subfamily Ponerinae	
Anochetus africanus (Mayr 1865)	Santschi, 1914 (Mwatate); Espira, 2001 (Kakamega); Hita Garcia <i>et al.</i> , 2009 (Kakamega)
Anochetus bequaerti Forel 1913	Espira, 2001 (Kakamega); Hita Garcia et al., 2009 (Kakamega); Laikipia
Anochetus katonae Forel 1907	Brown, 1978 (East Africa); Espira, 2001 (Kakamega); Hita Garcia <i>et al.</i> , 2009 (Kakamega)
Anochetus maynei Forel, 1913	Hita Garcia et al., 2009 (Kakamega)
Anochetus obscuratus Santschi 1911	Santschi, 1914 (Mwatate); Brown, 1978 (Teita Province)
Anochetus pellucidus Emery 1902	Hita Garcia et al., 2009 (Kakamega)
Anochetus rothschildi Forel 1907	Menozzi, 1927 (Fort Hall)
Anochetus sedilloti Emery 1884	Kacheliba
Anochetus traegaordhi Mayr 1904	Brown, 1978 (Isiolo; Diani Beach)
Anochetus KE01	Kakamega
Anochetus KE02	Arabuko Sokoke
Centromyrmex sellaris Mayr 1896	Espira, 2001 (Kakamega); Bolton & Fisher, 2008b (Kakamega); Hita Garcia <i>et al.</i> , 2009 (Kakamega)
Hypoponera angustata (Santschi 1914)	Hita Garcia <i>et al.</i> , 2009 (Kakamega; as <i>H.</i> FHG 5); Bolton & Fisher, 2011 (Kakamega; Lake Naivasha; Lake Nakuru; Lamu; Kisumu)
Hypoponera coeca (Santschi 1914)	Bolton & Fisher 2011 (Kakamega; Malindi)
Hypoponera dulcis (Forel 1907)	Santschi, 1914 (coastal region; Shimoni); Hita Garcia et al., 2009 (Kakamega; as H. FHG 1); Bolton & Fisher, 2011 (Tana River; Kisumu; Lamu; Embu; Kakamega; Malindi; Arabuko Sokoke)
Hypoponera fatiga Bolton & Fisher 2011	Hita Garcia <i>et al.</i> , 2009 (Kakamega; as <i>H.</i> FHG 6); Bolton & Fisher, 2011 (Kakamega)
Hypoponera importuna Bolton & Fisher 2011	Hita Garcia <i>et al.</i> , 2009 (Kakamega; as <i>H.</i> FHG 3); Bolton & Fisher, 2011 (Kakamega)
Hypoponera inaudax (Santschi 1919)	Bolton & Fisher, 2011 (Ekero); Ekero
Hypoponera jeanneli (Santschi 1935)	Santschi, 1935 (Mt. Elgon); Hita Garcia et al., 2009 (Kakamega; as H. FHG 7); Bolton & Fisher, 2011 (Mt. Elgon; Lake Naivasha; Lake Nakuru; Embu; Kakamega; Kiambu; Nairobi; Mau Forest); Mt. Kenya; Laikipia

Species	Reference for Kenya
Hypoponera mixta Bolton & Fisher 2011	Bolton & Fisher, 2011 (Nyandarua; Lake Naivasha)
Hypoponera occidentalis (Bernard 1953)	Bolton & Fisher 2011, (Kakamega)
Hypoponera punctatissima (Roger 1859)	Santschi, 1914 (Shimoni); Hita Garcia <i>et al.</i> , 2009 (Kakamega; as <i>H.</i> FHG 2); Bolton & Fisher, 2011(Shimoni; Kakamega; Bungoma)
Hypoponera ragusai (Emery 1894)	Bolton & Fisher 2011, (Kakamega)
Hypoponera sengis Bolton & Fisher 2011	Bolton & Fisher 2011, (Embu)
Hypoponera surda Bolton & Fisher 2011	Bolton & Fisher 2011, (Embu)
Hypoponera ursa (Santschi 1924)	Santschi, 1935 (Mt. Elgon); only Kenya record from Mt. Elgon likely a misidentification with <i>jeanneli</i> (see Bolton & Fisher, 2011)
Hypoponera tecta Bolton & Fisher 2011	Bolton & Fisher, 2011 (Kakamega, Mwanza)
Leptogenys elegans Bolton 1975a	Hita Garcia <i>et al.</i> , 2009 (Kakamega)
Leptogenys maxillosa (F. Smith 1858)	Laikipia
Leptogenys nitida F. Smith 1858	Bolton, 1975a
Leptogenys pavesii Emery 1892	Santschi, 1914 (coastal region; Shimoni; Voi); Bolton, 1975a (Miongave)
Leptogenys regis Bolton 1975a	Bolton 1975a (Shimba Forest); Laikipia
Leptogenys stuhlmanni Mayr 1893	Santschi, 1914 (coastal region; Mombasa; Shimoni; Tiwi; Likoni et Cheteni); Bolton, 1975a (Nakuru; Mombasa)
Leptogenys KE01	Hita Garcia et al., 2009 (Kakamega; as L. FHG 1)
Leptogenys KE02	Arabuko Sokoke
Leptogenys KE03	Arabuko Sokoke
Odontomachus assiniensis Emery 1892	Espira, 2001 (Kakamega); Hita Garcia <i>et al.</i> , 2009 (Kakamega); Kakamega; Arabuko Sokoke
Odontomachus troglodytes Santschi 1914	Santschi, 1914 (Shimoni); Brown, 1976 (Shimoni); Fisher & Bolton, 2008 (Shimoni); Hita Garcia <i>et al.</i> , 2009 (Kakamega); Kakamega; Arabuko Sokoke
Pachycondyla ambigua André 1890	Espira, 2001 (Kakamega); Hita Garcia <i>et al.</i> , 2009 (Kakamega)
Pachycondyla analis (Latreille 1802)	Forel, 1911 (Njussi); Santschi, 1914 (Pori de Serengheti; Fort Hall; Mbuyuni); Menozzi, 1927; Hita Garcia <i>et al.</i> , 2009 (Kakamega); Laikipia; Arabuko Sokoke
Pachycondyla berthoudi (Forel 1890)	Laikipia
Pachycondyla brunoi Forel 1913	Hita Garcia et al., 2009 (Kakamega)
Pachycondyla caffraria (F. Smith 1858)	Espira, 2001 (Kakamega); Hita Garcia et al., 2009 (Kakamega)
Pachycondyla crassa (Emery 1877)	(Kakamega) Santschi, 1914 (Nairobi); Hita Garcia <i>et al.</i> , 2009 (Kakamega); Laikipia
Pachycondyla crassa crassior (Santschi 1930)	Santschi, 1930 (Mt. Kenya)
Pachycondyla crassa gamzea Özdikmen 2010	Santschi, 1914 (Kenya region)
Pachycondyla darwinii africana (Forel 1909)	Santschi, 1914 (Taveta; Voi); Santschi, 1935 (Taveta)

Species	Reference for Kenya
Pachycondyla kruegeri asina Santschi 1912	Santschi, 1912
Pachycondyla pachyderma Emery 1901	Espira, 2001 (Kakamega); Hita Garcia et al., 2009 (Kakamega)
Pachycondyla sennaarensis (Mayr 1862)	Santschi, 1914 (Voi); Santschi, 1935 (Kacheliba; Turkana); Hita Garcia <i>et al.</i> , 2009 (Kakamega); Laikipia
Pachycondyla sharpi (Forel 1901)	Hita Garcia et al., 2009 (Kakamega)
Pachycondyla sjostedti (Mayr 1896)	Hita Garcia et al., 2009 (Kakamega)
Pachycondyla soror (Emery 1899)	Espira, 2001 (Kakamega); Hita Garcia et al., 2009 (Kakamega)
Pachycondyla subiridescens (Wheeler 1922)	Hita Garcia et al., 2009 (Kakamega)
Pachycondyla suspecta (Santschi 1914)	Hita Garcia et al., 2009 (Kakamega)
Pachycondyla talpa (André 1890) Pachycondyla tarsata (Fabricius 1798)	Espira, 2001 (Kakamega); Hita Garcia et al., 2009 (Kakamega); Maasai Mara; Kakamega; Busia Forel, 1907b (Patta); Forel, 1911 (Mombasa); Santschi, 1914 (Shimoni; Mbuyuni; Kisumu; Nyangnori); Espira, 2001 (Kakamega); Hita Garcia et al., 2009 (Kakamega); Laikipia; Arabuko Sokoke
Pachycondyla tarsata delagoensis (Emery 1899)	Santschi, 1914 (Mt. Kenya; Bura; Kibwezi; Mombasa; Maji-Chumwi; Samburu); Menozzi, 1927 (Fort Hall)
Pachycondyla tarsata kaya Özdikmen 2010	Santschi, 1914 (Amboni River; Naremuru River)
Pachycondyla wroughtonii (Forel 1901)	Santschi, 1914 (Tiwi; Voi)
Pachycondyla KE01	Laikipia
Pachycondyla KE02	Hita Garcia et al., 2009 (Kakamega; as P. GF 10)
Pachycondyla KE03	Arabuko Sokoke
Phrynoponera gabonensis (André 1892)	Espira, 2001 (Kakamega); Bolton & Fisher, 2008a (Kakamega); Hita Garcia et al., 2009 (Kakamega)
Phrynoponera pulchella Bolton & Fisher 2008	Bolton & Fisher, 2008a (Tana River; Arabuko-Sokoke); Arabuko Sokoke
Platythyrea arnoldi Forel 1913	Laikipia
Platythyrea cribrinodis (Gerstäcker 1859)	Gerstäcker, 1871 (Mombasa); Gerstäcker, 1873 (Mombasa); Forel, 1907b (Patta; Manda Island); Forel, 1911 (Nairobi); Santschi, 1914 (Nairobi; Mombasa; Tiwi; Lusinga island; Mt. Kenya); Menozzi, 1927; Santschi, 1935 (Turkana); Laikipia; Arabuko Sokoke
Platythyrea gracillima Wheeler1922	Espira, 2001 (Kakamega); Hita Garcia et al., 2009
Platythyrea modesta Emery 1899	(Kakamega) Brown, 1975 (Gilgil, Laikipia); Hita Garcia <i>et al.</i> , 2009 (Kakamega)
Platythyrea schultzei Forel 1910	Hita Garcia <i>et al.</i> , 2009 (Kakamega)
Plectroctena mandibularis F. Smith 1858	Gerstäcker, 1871 (Wanga); Gerstäcker, 1873 (Wanga); Forel, 1911 (Nairobi); Santschi, 1914 (Fort Hall; Bura; Tchania River; Samburu); Santschi, 1924 (Nairobi; Bura); Bolton, 1974b (Nairobi; Bura; Mombasa; Tchania River; Kisumu; Diani Beach); Villet et al., 1999 (Nairobi; Bura); Bolton & Brown, 2002 (Nairobi; Bura)

Species Reference for Kenya Bolton, 1974b (Diani Beach; Mombasa); Arabuko Sokoke Plectroctena subterranean Arnold 1915 Santschi, 1924 (Bura); Bolton, 1974b (Bura); Bolton & Brown, 2002 (Kibwezi; Bura); Hita Garcia et al., 2009 (Kakamega) Subfamily Proceratiinae Discothyrea mixta Brown 1958 Espira, 2001 (Kakamega); Hita Garcia et al., 2009 (Kakamega) Weber, 1949b (Nainobi) Mita Garcia et al., 2009 (Kakamega) Weber, 1949b (Nainobi) Mita Garcia et al., 2009 (Kakamega) Weber, 1949b (Nainobi) Mita Garcia et al., 2009 (Kakamega; as D. GF 2) Mita Garcia et al., 2009 (Kakamega; as D. GF 2) Mita Garcia et al., 2009 (Kakamega; as D. GF 2) Mita Garcia et al., 2009 (Kakamega; as D. GF 2) Mita Garcia et al., 2009 (Kakamega) Mita Garcia et al., 2009 (Kakamega; as T. FHG 1) Mita Garcia et al., 2009 (Kakamega; as T. FHG 1) Mita Garcia et al., 2009 (Kakamega; as T. FHG 1) Mita Garcia et al., 2009 (Kakamega; as T. FHG 1) Mita Garcia et al., 2009 (Mita Mita Mita Garcia et al., 2		
Sokoke Plectroctena subterranean Arnold 1915 Santschi, 1924 (Bura); Bolton, 1974b (Bura); Bolton & Brown, 2002 (Kibwezi; Bura); Hita Garcia et al., 2009 (Kakamega) Psalidomyrmex procerus Emery 1901 Hita Garcia et al., 2009 (Kakamega) Biscothyrea mixta Brown 1958 Biscothyrea KE01 Biscothyrea KE01 Biscothyrea KE02 Biscothyrea KE02 Biscothyrea KE03 Biscothyrea KE03 Arabuko Sokoke Probolomyrmex guineensis Taylor 1965 Proceratium toschii (Consani 1951) Proceratium KE01 Proceratium KE01 Proceratium KE02 Arabuko Sokoke Subfamily Pseudomyrmecinae Tetraponera ambigua (Emery 1895) Tetraponera emacerata (Santschi 1911) Tetraponera mocquerysi (André 1890) Tetraponera mocquerysi biozellata (Karavaiev 1931) Tetraponera natalensis usambarensis Forel 1911 Tetraponera parops Ward 2006 Tetraponera parops Ward 2006 Tetraponera penzigi (Mayr 1907) Tetraponera penzigi (Mayr 1907) Tetraponera KE01 Tetraponera KE01 Tetraponera KE01 Tetraponera KE01 Tetraponera penzigi (Mayr 1907) Tetraponera KE01 Hita Garcia et al., 2009 (Kakamega) Weber, 1949 (Nairobi) Walia Garcia et al., 2009 (Kakamega) Weber, 1949 (Nairobi) Ward, 2006 (Laikipia); Santschi, 1935 (Kitale; Naivasha) Gerstäcker 1871 (Endara); Laikipia; Arabuko Sokoke Santschi, 1914 (Mombasa; Shimoni; Nairobi; Voi; Maji-Chumwi) Ward, 2006 (Kakamega) Ward, 2006 (Kakamega) Ward, 2006 (Kakamega) Ward, 2006 (Kakamega) Ward, 2000 (Kak	Species	Reference for Kenya
Plectroctena subterranean Arnold 1915 **Santschi, 1924 (Bura); Bolton, 1974b (Bura); Bolton & Brown, 2002 (Kibwezi; Bura); Hita Garcia et al., 2009 (Kakamega) **Psalidomyrmex procerus** Emery 1901 Subfamily Proceratiinae **Discothyrea mixta** Brown 1958 **Discothyrea patrizii** Weber 1949 Discothyrea KE01 Discothyrea KE02 Discothyrea KE03 Discothyrea KE03 Discothyrea KE04 Probolomyrmex guineensis** Taylor 1965 Proceratium toschii (Consani 1951) Proceratium KE01 Proceratium KE01 Proceratium KE02 Subfamily Pseudomyrmecinae **Tetraponera ambigua** (Emery 1895) Tetraponera emacerata** (Santschi 1911) Tetraponera mocquerysi (André 1890) Tetraponera mocquerysi biozellata (Karavaiev 1931) Tetraponera natalensis usambarensis Forel 1911 Tetraponera parops Ward 2006 Tetraponera parops Ward 2006 Tetraponera penzigi** (Mayr 1907) Tetraponera penzigi** (Mayr 1907) Tetraponera KE01 Santschi, 1924 (Bura); Bolton, 1974b (Bura); Bolton, 1874b (Bura); Bolton, 1874b (Bura); Bolton, 1874b (Bura); Bolton, 1874b (Bura); Bolton, 1974b (Makamega); Hita Garcia et al., 2009 (Kakamega) Hita Garcia et al., 2009 (Kakamega) Hita Garcia et al., 2009 (Kakamega) Kakamega Arabuko Sokoke Hita Garcia et al., 2009 (Kakamega) Kakamega Arabuko Sokoke Subfamily Pseudomyrmecinae Tetraponera ambigua (Emery 1895) Tetraponera emacerata (Santschi 1911) Tetraponera mocquerysi (André 1890) Tetraponera mocquerysi biozellata (Karavaiev 1931) Tetraponera natalensis usambarensis Forel 1911 Tetraponera parops Ward 2006 Tetraponera parops Ward 2006 Tetraponera penzigi* (Mayr 1907) Tetraponera penzigi* (Mayr 1907) Tetraponera KE01 Hita Garcia et al., 2009 (Kakamega) Ward, 2006 (Kakamega); Hita Garcia et al., 2009 (Kakamega) Ward, 2006 (Kakamega); Hita Garcia et al., 2009 (Kakamega) Ward, 2006 (Kakamega); Hita Garcia et al., 2009 (Kakamega) Ward, 2006 (Watamu; Kora; Shimba Hills); Arabuko Sokoke Tetraponera KE01 Hita Garcia et al., 2009 (Kakamega) Ward, 2006 (Watamu; Kora; Shimba Hills); Arabuko Sokoke Tetrapone	Plectroctena strigosa Emery 1899	
Subfamily Proceratiinae Discothyrea mixta Brown 1958 Discothyrea patrizii Weber 1949 Discothyrea KE01 Discothyrea KE02 Discothyrea KE03 Discothyrea KE03 Discothyrea KE04 Probolomyrmex guineensis Taylor 1965 Proceratium toschii (Consani 1951) Consani, 1951 (Nairobi); Baroni Urbani & de Andrade, 2003 (Nairobi) Consani, 1951 (Nairobi); Baroni Urbani & de Andrade, 2003 (Nairobi) Kakamega Proceratium KE02 Subfamily Pseudomyrmecinae Tetraponera ambigua (Emery 1895) Tetraponera emacerata (Santschi 1911) Tetraponera mocquerysi (André 1890) Tetraponera mocquerysi (André 1890) Tetraponera natalensis (F. Smith 1858) Tetraponera natalensis usambarensis Forel 1911 Tetraponera ophthalmica (Emery 1921) Tetraponera penzigi (Mayr 1907) Tetraponera KE01 Hita Garcia et al., 2009 (Kakamega); Hita Garcia et al., 2009 (Kakamega) Weber, 1949b (Nairobi) Hita Garcia et al., 2009 (Kakamega); Hita Garcia et al., 2009 (Kakamega) Weber, 1949b (Nairobi) Hita Garcia et al., 2009 (Kakamega) Weber, 1949b (Nairobi) Hita Garcia et al., 2009 (Kakamega) Weber, 1949b (Nairobi) Hita Garcia et al., 2009 (Kakamega) Hita Garcia et al., 2009 (Kakamega) Weber, 1949b (Nairobi) Hita Garcia et al., 2009 (Kakamega) Weber, 1949b (Nairobi) Hita Garcia et al., 2009 (Kakamega) Hita Garcia et al., 2009 (Kakamega) Weber, 1949b (Nairobi) Hita Garcia et al., 2009 (Kakamega) Weber, 1949b (Nairobi) Hita Garcia et al., 2009 (Kakamega) Ward, 2006 (Makamega) Ward, 2006 (Kakamega) Ward,	Plectroctena subterranean Arnold 1915	Santschi, 1924 (Bura); Bolton, 1974b (Bura); Bolton & Brown, 2002 (Kibwezi; Bura); Hita Garcia et
Discothyrea mixta Brown 1958 Discothyrea patrizii Weber 1949 Discothyrea KE01 Discothyrea KE02 Discothyrea KE03 Discothyrea KE03 Discothyrea KE04 Probolomyrmex guineensis Taylor 1965 Proceratium toschii (Consani 1951) Proceratium KE01 Proceratium KE02 Subfamily Pseudomyrmecinae Tetraponera ambigua (Emery 1895) Tetraponera emacerata (Santschi 1911) Tetraponera mocquerysi (André 1890) Tetraponera mocquerysi biozellata (Karavaiev 1931) Tetraponera natalensis usambarensis Forel 1911 Tetraponera penzigi (Mayr 1907) Tetraponera kE01 Espira, 2001 (Kakamega) Weber, 1949b (Nairobi) Hita Garcia et al., 2009 (Kakamega; as D. GF 2) Kakamega Arabuko Sokoke Hita Garcia et al., 2009 (Kakamega) Consani, 1951 (Nairobi); Baroni Urbani & de Andrade, 2003 (Nairobi) Kakamega Arabuko Sokoke Ward, 2006 (Laikipia) Gerstäcker, 1871 (Endara); Gerstäcker, 1873 (Endara) Santschi, 1911 (Makuro, Rift Valley); Santschi, 1935 (Kitale; Nakuru) Espira, 2001 (Kakamega); Hita Garcia et al., 2009 (Kakamega) Karavaiev 1931) Tetraponera natalensis usambarensis Forel 1911 Tetraponera poptthalmica (Emery 1921) Tetraponera penzigi (Mayr 1907) Tetraponera RE01 Espira, 2001 (Kakamega; Hita Garcia et al., 2009 (Kakamega); Hita Garcia et al., 2009 (Kakamega) Ward, 2006 (Kakamega; Masai-Mara); Hita Garcia et al., 2009 (Kakamega) Ward, 2006 (Watamu; Kora; Shimba Hills); Arabuko Sokoke Tetraponera KE01 Tetraponera KE01 Tetraponera KE01 Hita Garcia et al., 2009 (Kakamega; as T. FHG 1)	Psalidomyrmex procerus Emery 1901	
(Kakamega) Discothyrea patrizii Weber 1949 Discothyrea KE01 Discothyrea KE02 Discothyrea KE03 Discothyrea KE03 Discothyrea KE03 Discothyrea KE04 Probolomyrmex guineensis Taylor 1965 Proceratium toschii (Consani 1951) Proceratium KE01 Proceratium KE01 Proceratium KE02 Subfamily Pseudomyrmecinae Tetraponera ambigua (Emery 1895) Tetraponera emacerata (Santschi 1911) Tetraponera mocquerysi (André 1890) Tetraponera mocquerysi (André 1890) Tetraponera natalensis usambarensis Forel 1911 Tetraponera ophthalmica (Emery 1921) Tetraponera parops Ward 2006 Tetraponera penzigi (Mayr 1907) Tetraponera KE01 Kakamega Arabuko Sokoke Hita Garcia et al., 2009 (Kakamega) Consani, 1951 (Nairobi); Baroni Urbani & de Andrade, 2003 (Nairobi) Kakamega Arabuko Sokoke Ward, 2006 (Laikipia) Gerstäcker, 1871 (Endara); Gerstäcker, 1873 (Endara) Santschi, 1911 (Makuro, Rift Valley); Santschi, 1914 (Nakuru, Rift Valley); Santschi, 1914 (Nakuru) Espira, 2001 (Kakamega); Hita Garcia et al., 2009 (Kakamega) Karavaiev, 1931 (Naivasha); Santschi, 1935 (Kitale; Nakuru) Espira, 2001 (Kakamega; Masai-Mara); Hita Garcia et al., 2009 (Kakamega) Ward, 2006 (Watamu; Kora; Shimba Hills); Arabuko Sokoke Tetraponera penzigi (Mayr 1907) Tetraponera KE01 Tetraponera KE01 Hita Garcia et al., 2009 (Kakamega; Masai-Mara); Hita Garcia et al., 2009 (Laikipia); Palmer et al., 2000 (Kakamega; as T. FHG 1)	Subfamily Proceratiinae	
Discothyrea KE01 Discothyrea KE02 Discothyrea KE03 Discothyrea KE04 Probolomyrmex guineensis Taylor 1965 Proceratium toschii (Consani 1951) Proceratium KE01 Proceratium KE01 Proceratium KE02 Subfamily Pseudomyrmecinae Tetraponera ambigua (Emery 1895) Tetraponera emacerata (Santschi 1911) Tetraponera mocquerysi (André 1890) Tetraponera natalensis usambarensis Forel 1911 Tetraponera ophthalmica (Emery 1921) Tetraponera parops Ward 2006 Tetraponera penzigi (Mayr 1907) Fetraponera KE01 Hita Garcia et al., 2009 (Kakamega; as D. GF 2) Kakamega Arabuko Sokoke Hita Garcia et al., 2009 (Kakamega) Consani, 1951 (Nairobi); Baroni Urbani & de Andrade, 2003 (Nairobi) Kakamega Arabuko Sokoke Ward, 2006 (Laikipia) Gerstäcker, 1871 (Endara); Gerstäcker, 1873 (Endara) Santschi, 1911 (Makuro, Rift Valley); Santschi, 1914 (Nakuru, Rift Valley); Santschi, 1935 (Kitale; Nakuru) Espira, 2001 (Kakamega); Hita Garcia et al., 2009 (Kakamega) Karavaiev, 1931 (Naivasha); Santschi, 1935 (Kitale; Naivasha) Gerstäcker 1871 (Endara); Laikipia; Arabuko Sokoke Santschi, 1914 (Mombasa; Shimoni; Nairobi; Voi; Maji-Chumvi) Ward, 2006 (Kakamega) Ward, 2006 (Kakamega) Ward, 2006 (Kakamega; Masai-Mara); Hita Garcia et al., 2009 (Kakamega) Ward, 2006 (Kakamega)	•	(Kakamega)
Discothyrea KE02 Discothyrea KE03 Arabuko Sokoke Probolomyrmex guineensis Taylor 1965 Proceratium toschii (Consani 1951) Proceratium KE01 Proceratium KE02 Arabuko Sokoke Proceratium KE02 Arabuko Sokoke Proceratium KE01 Proceratium KE02 Arabuko Sokoke Proceratium KE02 Arabuko Sokoke Froceratium KE02 Arabuko Sokoke Subfamily Pseudomyrmecinae Tetraponera ambigua (Emery 1895) Tetraponera capensis (F. Smith 1858) Tetraponera emacerata (Santschi 1911) Tetraponera mocquerysi (André 1890) Tetraponera mocquerysi biozellata (Karavaiev 1931) Tetraponera natalensis usambarensis Forel 1911 Tetraponera ophthalmica (Emery 1921) Tetraponera parops Ward 2006 Tetraponera penzigi (Mayr 1907) Kakamega Arabuko Sokoke Hita Garcia et al., 2009 (Kakamega) Ward, 2006 (Laikipia) Gerstäcker, 1871 (Endara); Gerstäcker, 1873 (Endara) Santschi, 1911 (Makuro, Rift Valley); Santschi, 1914 (Nakuru, Rift Valley); Santschi, 1915 (Kitale; Nakuru) Espira, 2001 (Kakamega); Hita Garcia et al., 2009 (Kakamega) Karavaiev, 1931 (Naivasha); Santschi, 1935 (Kitale; Naivasha) Gerstäcker 1871 (Endara); Laikipia; Arabuko Sokoke Santschi, 1914 (Mombasa; Shimoni; Nairobi; Voi; Maji-Chumvi) Ward, 2006 (Kakamega) Ward, 2006 (Kakamega, Masai-Mara); Hita Garcia et al., 2002 (Laikipia); Palmer et al., 2000 (Laikipia); Palmer, 2014 (Laikipia); Stanton & Palmer, 2011 (Laikipia); Stanton & Palmer, 2011 (Laikipia); Stanton & Palmer, 2011 (Laikipia); Stanton & Palmer, 2001 (Kakamega)	Discothyrea patrizii Weber 1949	Weber, 1949b (Nairobi)
Discothyrea KE03 Discothyrea KE04 Probolomyrmex guineensis Taylor 1965 Proceratium toschii (Consani 1951) Proceratium KE01 Proceratium KE02 Subfamily Pseudomyrmecinae Tetraponera ambigua (Emery 1895) Tetraponera emacerata (Santschi 1911) Tetraponera mocquerysi (André 1890) Tetraponera mocquerysi biozellata (Karavaiev 1931) Tetraponera natalensis (F. Smith 1858) Tetraponera natalensis (F. Smith 1858) Tetraponera mocquerysi biozellata (Karavaiev 1931) Tetraponera parops Ward 2006 Tetraponera parops Ward 2	Discothyrea KE01	Hita Garcia et al., 2009 (Kakamega; as D. GF 2)
Discothyrea KE04 Probolomyrmex guineensis Taylor 1965 Proceratium toschii (Consani 1951) Proceratium KE01 Proceratium KE02 Subfamily Pseudomyrmecinae Tetraponera ambigua (Emery 1895) Tetraponera emacerata (Santschi 1911) Tetraponera mocquerysi (André 1890) Tetraponera macquerysi biozellata (Karavaiev 1931) Tetraponera natalensis (F. Smith 1858) Tetraponera natalensis (F. Smith 1858) Tetraponera mocquerysi biozellata (Karavaiev 1931) Tetraponera parops Ward 2006 Tetraponera p	Discothyrea KE02	Kakamega
Probolomyrmex guineensis Taylor 1965 Proceratium toschii (Consani 1951) Consani, 1951 (Nairobi); Baroni Urbani & de Andrade, 2003 (Nairobi) Kakamega Proceratium KE01 Proceratium KE02 Arabuko Sokoke Subfamily Pseudomyrmecinae Tetraponera ambigua (Emery 1895) Tetraponera capensis (F. Smith 1858) Tetraponera emacerata (Santschi 1911) Tetraponera mocquerysi (André 1890) Tetraponera mocquerysi biozellata (Karavaiev 1931) Tetraponera natalensis usambarensis Forel 1911 Tetraponera parops Ward 2006 Tetraponera penzigi (Mayr 1907) Tetraponera penzigi (Mayr 1907) Tetraponera KE01 Hita Garcia et al., 2009 (Kakamega) Ward, 2006 (Laikipia) Gerstäcker, 1871 (Endara); Gerstäcker, 1873 (Endara) Santschi, 1914 (Makuru, Rift Valley); Santschi, 1935 (Kitale; Nakuru) Espira, 2001 (Kakamega); Hita Garcia et al., 2009 (Kakamega) Karavaiev, 1931 (Naivasha); Santschi, 1935 (Kitale; Naivasha) Gerstäcker 1871 (Endara); Laikipia; Arabuko Sokoke Santschi, 1914 (Mombasa; Shimoni; Nairobi; Voi; Maji-Chumvi) Ward, 2006 (Kakamega; Masai-Mara); Hita Garcia et al., 2009 (Kakamega) Ward, 2006 (Watamu; Kora; Shimba Hills); Arabuko Sokoke Young et al., 1997 (Laikipia); Stanton et al., 1999 (Laikipia); Palmer et al., 2000 (Laikipia); Palmer et al., 2000 (Laikipia); Stanton & Palmer, 2011 (Laikipia) Tetraponera KE01	Discothyrea KE03	Arabuko Sokoke
Proceratium toschii (Consani 1951) Proceratium KE01 Proceratium KE02 Arabuko Sokoke Subfamily Pseudomyrmecinae Tetraponera ambigua (Emery 1895) Tetraponera emacerata (Santschi 1911) Tetraponera emacerata (Santschi 1911) Tetraponera mocquerysi (André 1890) Tetraponera mocquerysi biozellata (Karavaiev 1931) Tetraponera natalensis (F. Smith 1858) Tetraponera natalensis usambarensis Forel 1911 Tetraponera parops Ward 2006 Tetraponera penzigi (Mayr 1907) Tetraponera penzigi (Mayr 1907) Tetraponera KE01 Consani, 1951 (Nairobi); Baroni Urbani & de Andrade, 2003 (Nairobi) Kakamega Arabuko Sokoke Ward, 2006 (Laikipia) Gerstäcker, 1871 (Endara); Gerstäcker, 1873 (Endara) Santschi, 1911 (Makuro, Rift Valley); Santschi, 1935 (Kitale; Naivasu, 1931 (Naivasha); Santschi, 1935 (Kitale; Naivasha) Gerstäcker 1871 (Endara); Laikipia; Arabuko Sokoke Solokoke Santschi, 1914 (Mombasa; Shimoni; Nairobi; Voi; Maji-Chumvi) Ward, 2006 (Kakamega; Masai-Mara); Hita Garcia et al., 2009 (Kakamega) Ward, 2006 (Watamu; Kora; Shimba Hills); Arabuko Sokoke Tetraponera penzigi (Mayr 1907) Tetraponera KE01 Tetraponera KE01	Discothyrea KE04	Arabuko Sokoke
Andrade, 2003 (Nairobi) Kakamega Proceratium KE02 Arabuko Sokoke Subfamily Pseudomyrmecinae Tetraponera ambigua (Emery 1895) Tetraponera capensis (F. Smith 1858) Tetraponera emacerata (Santschi 1911) Tetraponera mocquerysi (André 1890) Tetraponera mocquerysi (André 1890) Tetraponera natalensis (F. Smith 1858) Tetraponera natalensis usambarensis Forel 1911 Tetraponera ophthalmica (Emery 1921) Tetraponera parops Ward 2006 Tetraponera penzigi (Mayr 1907) Tetraponera RE01 Arabuko Sokoke Gerstäcker, 1871 (Endara); Gerstäcker, 1873 (Endara) (Kakamega) Karavaiev, 1911 (Makuro, Rift Valley); Santschi, 1935 (Kitale; Nakuru) (Kakamega) Karavaiev, 1931 (Naivasha); Santschi, 1935 (Kitale; Naivasha) Gerstäcker 1871 (Endara); Laikipia; Arabuko Sokoke Santschi, 1914 (Mombasa; Shimoni; Nairobi; Voi; Maji-Chumvi) Ward, 2006 (Kakamega; Masai-Mara); Hita Garcia et al., 2009 (Kakamega) Ward, 2006 (Watamu; Kora; Shimba Hills); Arabuko Sokoke Tetraponera penzigi (Mayr 1907) Young et al., 1997 (Laikipia); Stanton et al., 1999 (Laikipia); Palmer et al., 2000 (Laikipia); Palmer, 2004 (Laikipia); Stanton & Palmer, 2011 (Laikipia) Hita Garcia et al., 2009 (Kakamega; as T. FHG 1)	Probolomyrmex guineensis Taylor 1965	Hita Garcia et al., 2009 (Kakamega)
Subfamily Pseudomyrmecinae Tetraponera ambigua (Emery 1895) Tetraponera capensis (F. Smith 1858) Tetraponera emacerata (Santschi 1911) Tetraponera mocquerysi (André 1890) Tetraponera mocquerysi biozellata (Karavaiev 1931) Tetraponera natalensis usambarensis Forel 1911 Tetraponera parops Ward 2006 Tetraponera penzigi (Mayr 1907) Tetraponera penzigi (Mayr 1907) Tetraponera KE01 Arabuko Sokoke Ward, 2006 (Laikipia) Gerstäcker, 1871 (Endara); Gerstäcker, 1873 (Endara) Santschi, 1911 (Makuro, Rift Valley); Santschi, 1935 (Kitale; Nakuru) Espira, 2001 (Kakamega); Hita Garcia et al., 2009 (Kakamega) Karavaiev, 1931 (Naivasha); Santschi, 1935 (Kitale; Naivasha) Gerstäcker 1871 (Endara); Laikipia; Arabuko Sokoke Santschi, 1914 (Mombasa; Shimoni; Nairobi; Voi; Maji-Chumvi) Ward, 2006 (Kakamega; Masai-Mara); Hita Garcia et al., 2009 (Kakamega) Ward, 2006 (Watamu; Kora; Shimba Hills); Arabuko Sokoke Tetraponera kentera penzigi (Mayr 1907) Laikipia); Palmer et al., 2000 (Laikipia); Palmer et al., 2004 (Laikipia); Stanton & Palmer, 2011 (Laikipia) Hita Garcia et al., 2009 (Kakamega; as T. FHG 1)	Proceratium toschii (Consani 1951)	
Subfamily Pseudomyrmecinae Tetraponera ambigua (Emery 1895) Tetraponera capensis (F. Smith 1858) Tetraponera emacerata (Santschi 1911) Tetraponera mocquerysi (André 1890) Tetraponera mocquerysi biozellata (Karavaiev 1931) Tetraponera natalensis usambarensis Forel 1911 Tetraponera parops Ward 2006 Tetraponera penzigi (Mayr 1907) Tetraponera penzigi (Mayr 1907) Ward, 2006 (Laikipia) Gerstäcker, 1871 (Endara); Gerstäcker, 1873 (Endara) (Endara) Santschi, 1911 (Makuru, Rift Valley); Santschi, 1935 (Kitale; Nakuru) Espira, 2001 (Kakamega); Hita Garcia et al., 2009 (Kakamega) Karavaiev, 1931 (Naivasha); Santschi, 1935 (Kitale; Naivasha) Gerstäcker, 1871 (Endara); Laikipia; Arabuko Sokoke Santschi, 1914 (Mombasa; Shimoni; Nairobi; Voi; Maji-Chumvi) Ward, 2006 (Kakamega; Masai-Mara); Hita Garcia et al., 2009 (Kakamega) Ward, 2006 (Watamu; Kora; Shimba Hills); Arabuko Sokoke Tetraponera penzigi (Mayr 1907) (Laikipia); Palmer et al., 2000 (Laikipia); Palmer et al., 2002 (Laikipia); Palmer, 2004 (Laikipia); Stanton & Palmer, 2011 (Laikipia) Tetraponera KE01	Proceratium KE01	Kakamega
Tetraponera ambigua (Emery 1895) Tetraponera capensis (F. Smith 1858) Tetraponera emacerata (Santschi 1911) Tetraponera mocquerysi (André 1890) Tetraponera mocquerysi (André 1890) Tetraponera mocquerysi biozellata (Karavaiev 1931) Tetraponera natalensis (F. Smith 1858) Tetraponera natalensis usambarensis Forel 1911 Tetraponera ophthalmica (Emery 1921) Tetraponera parops Ward 2006 Tetraponera penzigi (Mayr 1907) Tetraponera KE01 Ward, 2006 (Laikipia) Gerstäcker, 1871 (Endara); Gerstäcker, 1873 (Endara) Santschi, 1911 (Makuro, Rift Valley); Santschi, 1935 (Kitale; Nakuru) Espira, 2001 (Kakamega); Hita Garcia et al., 2009 (Kakamega) Karavaiev, 1931 (Naivasha); Santschi, 1935 (Kitale; Naivasha) Gerstäcker, 1871 (Endara); Laikipia; Arabuko Sokoke Santschi, 1914 (Mombasa; Shimoni; Nairobi; Voi; Maji-Chumvi) Ward, 2006 (Kakamega; Masai-Mara); Hita Garcia et al., 2006 (Watamu; Kora; Shimba Hills); Arabuko Sokoke Young et al., 1997 (Laikipia); Stanton et al., 1999 (Laikipia); Palmer et al., 2002 (Laikipia); Palmer, 2004 (Laikipia); Stanton & Palmer, 2011 (Laikipia) Tetraponera KE01	Proceratium KE02	Arabuko Sokoke
Tetraponera ambigua (Emery 1895) Tetraponera capensis (F. Smith 1858) Tetraponera emacerata (Santschi 1911) Tetraponera mocquerysi (André 1890) Tetraponera mocquerysi (André 1890) Tetraponera mocquerysi biozellata (Karavaiev 1931) Tetraponera natalensis (F. Smith 1858) Tetraponera natalensis usambarensis Forel 1911 Tetraponera ophthalmica (Emery 1921) Tetraponera parops Ward 2006 Tetraponera penzigi (Mayr 1907) Tetraponera KE01 Ward, 2006 (Laikipia) Gerstäcker, 1871 (Endara); Gerstäcker, 1873 (Endara) Santschi, 1911 (Makuro, Rift Valley); Santschi, 1935 (Kitale; Nakuru) Espira, 2001 (Kakamega); Hita Garcia et al., 2009 (Kakamega) Karavaiev, 1931 (Naivasha); Santschi, 1935 (Kitale; Naivasha) Gerstäcker, 1871 (Endara); Laikipia; Arabuko Sokoke Santschi, 1914 (Mombasa; Shimoni; Nairobi; Voi; Maji-Chumvi) Ward, 2006 (Kakamega; Masai-Mara); Hita Garcia et al., 2006 (Watamu; Kora; Shimba Hills); Arabuko Sokoke Young et al., 1997 (Laikipia); Stanton et al., 1999 (Laikipia); Palmer et al., 2002 (Laikipia); Palmer, 2004 (Laikipia); Stanton & Palmer, 2011 (Laikipia) Tetraponera KE01		
Tetraponera capensis (F. Smith 1858) Tetraponera emacerata (Santschi 1911) Tetraponera mocquerysi (André 1890) Tetraponera mocquerysi biozellata (Karavaiev 1931) Tetraponera natalensis (F. Smith 1858) Tetraponera natalensis usambarensis Forel 1911 Tetraponera ophthalmica (Emery 1921) Tetraponera parops Ward 2006 Tetraponera penzigi (Mayr 1907) Tetraponera KE01 Gerstäcker, 1871 (Endara); Gerstäcker, 1873 (Endara) Santschi, 1914 (Makuro, Rift Valley); Santschi, 1935 (Kitale; Nakuru) Espira, 2001 (Kakamega); Hita Garcia et al., 2009 (Kakamega) Karavaiev, 1931 (Naivasha); Santschi, 1935 (Kitale; Naivasha) Gerstäcker, 1871 (Endara); Laikipia; Arabuko Sokoke Santschi, 1914 (Mombasa; Shimoni; Nairobi; Voi; Maji-Chumvi) Ward, 2006 (Kakamega; Masai-Mara); Hita Garcia et al., 2009 (Kakamega) Ward, 2006 (Watamu; Kora; Shimba Hills); Arabuko Sokoke Young et al., 1997 (Laikipia); Stanton et al., 1999 (Laikipia); Palmer et al., 2002 (Laikipia); Palmer, 2004 (Laikipia); Stanton & Palmer, 2011 (Laikipia) Tetraponera KE01		
(Endara) Tetraponera emacerata (Santschi 1911) Tetraponera mocquerysi (André 1890) Tetraponera mocquerysi biozellata (Karavaiev 1931) Tetraponera natalensis (F. Smith 1858) Tetraponera natalensis usambarensis Forel 1911 Tetraponera ophthalmica (Emery 1921) Tetraponera parops Ward 2006 Tetraponera penzigi (Mayr 1907) (Endara) Santschi, 1911 (Makuro, Rift Valley); Santschi, 1935 (Kitale; Nakuru) Espira, 2001 (Kakamega); Hita Garcia et al., 2009 (Kakamega) Karavaiev, 1931 (Naivasha); Santschi, 1935 (Kitale; Naivasha) Gerstäcker 1871 (Endara); Laikipia; Arabuko Sokoke Santschi, 1914 (Mombasa; Shimoni; Nairobi; Voi; Maji-Chumvi) Ward, 2006 (Kakamega; Masai-Mara); Hita Garcia et al., 2009 (Kakamega) Ward, 2006 (Watamu; Kora; Shimba Hills); Arabuko Sokoke Tetraponera penzigi (Mayr 1907) Tetraponera KE01 Hita Garcia et al., 2009 (Kakamega; as T. FHG 1)		
Tetraponera mocquerysi (André 1890) Tetraponera mocquerysi biozellata (Karavaiev 1931) Tetraponera natalensis (F. Smith 1858) Tetraponera natalensis usambarensis Forel 1911 Tetraponera ophthalmica (Emery 1921) Tetraponera parops Ward 2006 Tetraponera penzigi (Mayr 1907) Tetraponera KE01 Tetraponera KE01 Tetraponera KE01 Tetraponera KE01 Tetraponera mocquerysi biozellata (Kakamega) Karavaiev, 1931 (Naivasha); Santschi, 1935 (Kitale; Naivasha) Gerstäcker 1871 (Endara); Laikipia; Arabuko Sokoke Santschi, 1914 (Mombasa; Shimoni; Nairobi; Voi; Maji-Chumvi) Ward, 2006 (Kakamega; Masai-Mara); Hita Garcia et al., 2009 (Kakamega) Ward, 2006 (Watamu; Kora; Shimba Hills); Arabuko Sokoke Young et al., 1997 (Laikipia); Stanton et al., 1999 (Laikipia); Palmer et al., 2002 (Laikipia); Palmer, 2004 (Laikipia); Stanton & Palmer, 2011 (Laikipia) Tetraponera KE01		(Endara)
Tetraponera mocquerysi (André 1890) Tetraponera mocquerysi biozellata (Karavaiev 1931) Tetraponera natalensis (F. Smith 1858) Tetraponera natalensis usambarensis Forel 1911 Tetraponera ophthalmica (Emery 1921) Tetraponera parops Ward 2006 Tetraponera penzigi (Mayr 1907) Tetraponera KE01 Espira, 2001 (Kakamega); Hita Garcia et al., 2009 (Kakamega) Karavaiev, 1931 (Naivasha); Santschi, 1935 (Kitale; Naivasha) Gerstäcker 1871 (Endara); Laikipia; Arabuko Sokoke Santschi, 1914 (Mombasa; Shimoni; Nairobi; Voi; Maji-Chumvi) Ward, 2006 (Kakamega; Masai-Mara); Hita Garcia et al., 2009 (Kakamega) Ward, 2006 (Watamu; Kora; Shimba Hills); Arabuko Sokoke Young et al., 1997 (Laikipia); Stanton et al., 1999 (Laikipia); Palmer et al., 2000 (Laikipia); Palmer et al., 2002 (Laikipia); Palmer, 2004 (Laikipia); Stanton & Palmer, 2011 (Laikipia) Hita Garcia et al., 2009 (Kakamega; as T. FHG 1)	Tetraponera emacerata (Santschi 1911)	1914 (Nakuru, Rift Valley); Santschi, 1935
Tetraponera mocquerysi biozellata (Karavaiev 1931) Tetraponera natalensis (F. Smith 1858) Tetraponera natalensis usambarensis Forel 1911 Tetraponera ophthalmica (Emery 1921) Tetraponera parops Ward 2006 Tetraponera penzigi (Mayr 1907) Tetraponera KE01 Karavaiev, 1931 (Naivasha); Santschi, 1935 (Kitale; Naivasha) Gerstäcker 1871 (Endara); Laikipia; Arabuko Sokoke Santschi, 1914 (Mombasa; Shimoni; Nairobi; Voi; Maji-Chumvi) Ward, 2006 (Kakamega; Masai-Mara); Hita Garcia et al., 2009 (Kakamega) Ward, 2006 (Watamu; Kora; Shimba Hills); Arabuko Sokoke Young et al., 1997 (Laikipia); Stanton et al., 1999 (Laikipia); Palmer et al., 2002 (Laikipia); Palmer, 2004 (Laikipia); Stanton & Palmer, 2011 (Laikipia) Tetraponera KE01	Tetraponera mocquerysi (André 1890)	Espira, 2001 (Kakamega); Hita Garcia et al., 2009
Tetraponera natalensis (F. Smith 1858) Tetraponera natalensis usambarensis Forel 1911 Tetraponera ophthalmica (Emery 1921) Tetraponera parops Ward 2006 Tetraponera penzigi (Mayr 1907) Tetraponera penzigi (Mayr 1907) Tetraponera KE01 Gerstäcker 1871 (Endara); Laikipia; Arabuko Sokoke Santschi, 1914 (Mombasa; Shimoni; Nairobi; Voi; Maji-Chumvi) Ward, 2006 (Kakamega; Masai-Mara); Hita Garcia et al., 2009 (Kakamega) Ward, 2006 (Watamu; Kora; Shimba Hills); Arabuko Sokoke Young et al., 1997 (Laikipia); Stanton et al., 1999 (Laikipia); Palmer et al., 2002 (Laikipia); Palmer, 2004 (Laikipia); Stanton & Palmer, 2011 (Laikipia) Tetraponera KE01 Hita Garcia et al., 2009 (Kakamega; as T. FHG 1)		Karavaiev, 1931 (Naivasha); Santschi, 1935 (Kitale;
Tetraponera natalensis usambarensis Forel 1911 Tetraponera ophthalmica (Emery 1921) Tetraponera parops Ward 2006 Tetraponera penzigi (Mayr 1907) Tetraponera penzigi (Mayr 1907) Tetraponera KE01 Santschi, 1914 (Mombasa; Shimoni; Nairobi; Voi; Maji-Chumvi) Ward, 2006 (Kakamega; Masai-Mara); Hita Garcia et al., 2009 (Kakamega) Ward, 2006 (Watamu; Kora; Shimba Hills); Arabuko Sokoke Young et al., 1997 (Laikipia); Stanton et al., 1999 (Laikipia); Palmer et al., 2000 (Laikipia); Palmer et al., 2002 (Laikipia); Palmer, 2011 (Laikipia) Tetraponera KE01 Hita Garcia et al., 2009 (Kakamega; as T. FHG 1)	Tetraponera natalensis (F. Smith 1858)	
Tetraponera ophthalmica (Emery 1921) Tetraponera parops Ward 2006 Tetraponera parops Ward 2006 Tetraponera penzigi (Mayr 1907) Tetraponera penzigi (Mayr 1907) Ward, 2006 (Kakamega; Masai-Mara); Hita Garcia et al., 2009 (Kakamega) Ward, 2006 (Watamu; Kora; Shimba Hills); Arabuko Sokoke Young et al., 1997 (Laikipia); Stanton et al., 1999 (Laikipia); Palmer et al., 2000 (Laikipia); Palmer et al., 2002 (Laikipia); Palmer, 2004 (Laikipia); Stanton & Palmer, 2011 (Laikipia) Tetraponera KE01 Hita Garcia et al., 2009 (Kakamega; as T. FHG 1)		Santschi, 1914 (Mombasa; Shimoni; Nairobi; Voi;
Tetraponera parops Ward 2006 Ward, 2006 (Watamu; Kora; Shimba Hills); Arabuko Sokoke Tetraponera penzigi (Mayr 1907) Young et al., 1997 (Laikipia); Stanton et al., 1999 (Laikipia); Palmer et al., 2000 (Laikipia); Palmer et al., 2002 (Laikipia); Palmer, 2004 (Laikipia); Stanton & Palmer, 2011 (Laikipia) Tetraponera KE01 Hita Garcia et al., 2009 (Kakamega; as T. FHG 1)	Tetraponera ophthalmica (Emery 1921)	Ward, 2006 (Kakamega; Masai-Mara); Hita Garcia
(Laikipia); Palmer et al., 2000 (Laikipia); Palmer et al., 2002 (Laikipia); Palmer, 2004 (Laikipia); Stanton & Palmer, 2011 (Laikipia) Tetraponera KE01 Hita Garcia et al., 2009 (Kakamega; as T. FHG 1)	Tetraponera parops Ward 2006	Ward, 2006 (Watamu; Kora; Shimba Hills); Arabuko
Tetraponera KE01 Hita Garcia et al., 2009 (Kakamega; as T. FHG 1)	Tetraponera penzigi (Mayr 1907)	(Laikipia); Palmer et al., 2000 (Laikipia); Palmer et al., 2002 (Laikipia); Palmer, 2004 (Laikipia);
Tetraponera KE02 Hita Garcia et al., 2009 (Kakamega; as T. FHG 2)	Tetraponera KE01	
	Tetraponera KE02	Hita Garcia et al., 2009 (Kakamega; as T. FHG 2)